

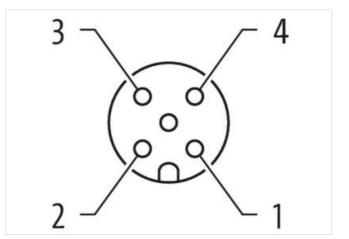
## M12 male 0° / M12 female 0° A-cod.

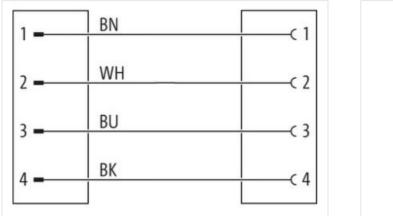
PUR 4x0.75 gy UL/CSA 13.5m

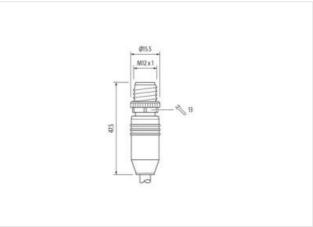
Male straight – female straight M12 – M12, 4-pole Art-No. 7005 - M12 Lite - (plastic hexagonal screw) on request Plastic housings with good resistance against chemicals and oils. The resistance to aggressive media should be individually tested for your application. Further details on request. Further cable lengths on request.

## Link to Product



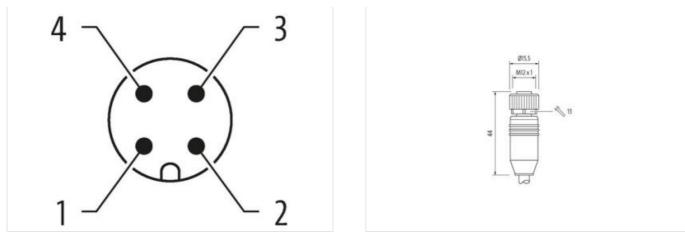






The information in this Product-PDF has been compiled with the utmost care. Liability for the correctness completeness and topicality of the information is restricted to gross negligence. Version: 2024-06-26 Murrelektronik by | Noorderlaan 147-b9 | B-2030 Antwerpen | Fon +32 (0)380 868 81 | Fax | shop@murrelektronik.be | shop.murrelektronik.be





Product may differ from Image



| Cable length                    | 13,5 m            |  |
|---------------------------------|-------------------|--|
| Side 1                          |                   |  |
| Tightening torque               | 0,6 Nm            |  |
| Mounting method                 | inserted, screwed |  |
| Family construction form        | M12               |  |
| Material                        | PUR               |  |
| Width across flats              | SW13              |  |
| Side 2                          |                   |  |
| Tightening torque               | 0,6 Nm            |  |
| Mounting method                 | inserted, screwed |  |
| Family construction form        | M12               |  |
| Material                        | PUR               |  |
| Width across flats              | SW13              |  |
| Commercial data                 |                   |  |
| ECLASS-6.0                      | 27279218          |  |
| ECLASS-6.1                      | 27279218          |  |
| ECLASS-7.0                      | 27279218          |  |
| ECLASS-8.0                      | 27279218          |  |
| ECLASS-9.0                      | 27060311          |  |
| ECLASS-10.1                     | 27060311          |  |
| ECLASS-11.1                     | 27060311          |  |
| ECLASS-12.0                     | 27060311          |  |
| ETIM-5.0                        | EC001855          |  |
| customs tariff number           | 85444290          |  |
| GTIN                            | 4048879342872     |  |
| Packaging unit                  | 1                 |  |
| Electrical data   Supply        |                   |  |
| Operating voltage AC max.       | 250 V             |  |
| Operating voltage DC max.       | 250 V             |  |
| Installation   Connection       |                   |  |
| Mounting set                    | M12 x 1           |  |
| Mechanical data   Material data |                   |  |

Murrelektronik bv | Noorderlaan 147-b9 | B-2030 Antwerpen | Fon +32 (0)380 868 81 | Fax | shop@murrelektronik.be | shop.murrelektronik.be



| Operations of fitting                                            |                                                                                                                                                |
|------------------------------------------------------------------|------------------------------------------------------------------------------------------------------------------------------------------------|
| Coating of fitting                                               | nickel plated                                                                                                                                  |
| Material screw connection                                        | Zinc die-casting                                                                                                                               |
| Environmental characteristics   Climatic                         |                                                                                                                                                |
| Operating temperature min.                                       | -25 °C                                                                                                                                         |
| Operating temperature max.                                       | 85 °C                                                                                                                                          |
| Additional condition temperature range                           | depending on cable quality                                                                                                                     |
| Important installation notes                                     |                                                                                                                                                |
| Note on strain relief                                            | Protect the connectors by suitable measures from mechanical loads, e.g. by the usage of cable ties.                                            |
| Note on bending radius                                           | Attention: Observe the permissible bending radii when laying cables, as the IP protection class can be endangered by excessive bending forces. |
| Installation   Cable                                             |                                                                                                                                                |
| wire arrangement                                                 | brown, black, blue, white                                                                                                                      |
| Cable identification                                             | 862                                                                                                                                            |
| Cable Type                                                       | 3                                                                                                                                              |
| Jacket Color                                                     | gray                                                                                                                                           |
| Type of Certificate                                              | cURus                                                                                                                                          |
| Amount stranding                                                 | 1                                                                                                                                              |
| Stranding                                                        | 4 wires twisted                                                                                                                                |
| wire arrangement                                                 | brown, black, blue, white                                                                                                                      |
| Cable weigth                                                     | 67,1 g/m                                                                                                                                       |
| Material jacket                                                  | PUR                                                                                                                                            |
| Shore hardness jacket                                            | 90 ± 5 Shore A                                                                                                                                 |
| Freedom from ingredients (jacket)                                | lead-free, cadmium-free, CFC-free, halogen-free, silicone-free                                                                                 |
| Outer-diameter (jacket)                                          | 6,5 mm                                                                                                                                         |
| Tolerance outer diameter (sheath)                                | ±5%                                                                                                                                            |
| Material wire insulation                                         | PP                                                                                                                                             |
| Amount wires                                                     | 4                                                                                                                                              |
| Outer diameter insulation                                        | 1,85 mm                                                                                                                                        |
| Outer diameter tolerance core insulation                         | ±5%                                                                                                                                            |
| Shore hardness wire insulation                                   | 70 ± 5 Shore D                                                                                                                                 |
| Ingredient freeness wire insulation                              | lead-free, cadmium-free, CFC-free, halogen-free, silicone-free                                                                                 |
| Amount strands (wire)                                            | 42                                                                                                                                             |
| Diameter of single wires                                         | 42<br>0,15 mm                                                                                                                                  |
| Conductor crosssection (wire)                                    | 0.75 mm <sup>2</sup>                                                                                                                           |
|                                                                  | Stranded copper wire, bare                                                                                                                     |
| Material conductor wire                                          |                                                                                                                                                |
| Conductor type (wire)                                            | strand class 6                                                                                                                                 |
| Nominal voltage AC max.                                          | 300 V                                                                                                                                          |
| Current load capacity (standard) Current load capacity min. wire | to DIN VDE 0298-4<br>9.6 A                                                                                                                     |
| Electrical resistance line constant wire                         | 9,6 A<br>26 Ω/km @ 20 °C                                                                                                                       |
| AC withstand voltage (wire - wire)                               | 2.5 kV @ 60 s                                                                                                                                  |
| Power frequency withstand voltage (wire -                        |                                                                                                                                                |
| jacket)                                                          | 2,5 kV @ 60 s                                                                                                                                  |
| Min. operating temperature (static)                              | -40 °C                                                                                                                                         |
| Max. operating temperature (fixed)                               | 80 °C / 90 °C @ 10000 h Operation                                                                                                              |
| Operating temperature min. (dynamic)                             | -25 °C                                                                                                                                         |
| Operating temperature max. (dynamic)                             | 80 °C / 90 °C @ 10000 h Operation                                                                                                              |
| Flame resistance                                                 | UL 1581 § 1100 FT2   IEC 60332-2-2   UL 1581 § 1090                                                                                            |
| chemical resistance                                              | Good, application-related testing                                                                                                              |
| Gasoline resistance                                              | Good, application-related testing                                                                                                              |
| Oil resistance                                                   | Good, application-related testing   DIN EN 60811-404                                                                                           |
| Bending radius (fixed)                                           | 5 x Outer diameter                                                                                                                             |
| Bending radius (dynamic)                                         | 10 x Outer diameter                                                                                                                            |
|                                                                  |                                                                                                                                                |

The information in this Product-PDF has been compiled with the utmost care. Liability for the correctness completeness and topicality of the information is restricted to gross negligence. Version: 2024-06-26

Murrelektronik bv | Noorderlaan 147-b9 | B-2030 Antwerpen | Fon +32 (0)380 868 81 | Fax | shop@murrelektronik.be | shop.murrelektronik.be



| No. of bending cycles (C-track) | 10 Mio. @ 25 °C           |
|---------------------------------|---------------------------|
| Traversing distance (C-track)   | 10 m @ 25 °C   horizontal |
| Travel speed (C-track)          | 3 m/s @ 25 °C             |
| No. of torsion cycles           | 2 Mio.                    |
| Torsion stress                  | ± 180 °/m                 |
| Torsion speed                   | 35 cycles/min             |

The information in this Product-PDF has been compiled with the utmost care. Liability for the correctness completeness and topicality of the information is restricted to gross negligence. Version: 2024-06-26

Murrelektronik bv | Noorderlaan 147-b9 | B-2030 Antwerpen | Fon +32 (0)380 868 81 | Fax | shop@murrelektronik.be | shop.murrelektronik.be