

## M12 male 0° / M12 female 90° A-cod.

PVC 4x0.34 bk UL/CSA 7.5m

Male straight - female 90°

M12 - M12, 4-pole

Art-No. 7005 - M12 Lite - (plastic hexagonal screw) on request

Plastic housings with good resistance against chemicals and oils.

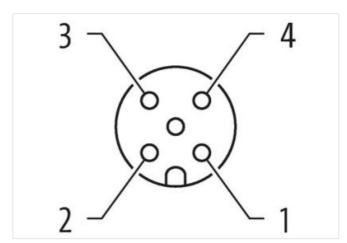
The resistance to aggressive media should be individually tested for your application. Further details on request.

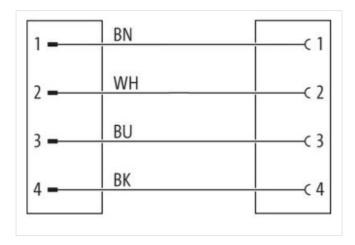
Further cable lengths on request.

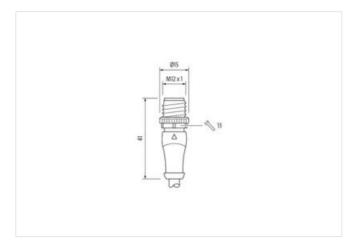
## **Link to Product**

## Illustration



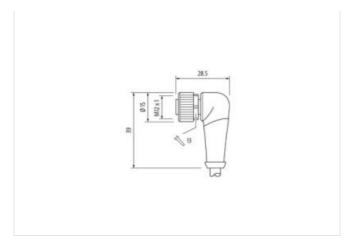


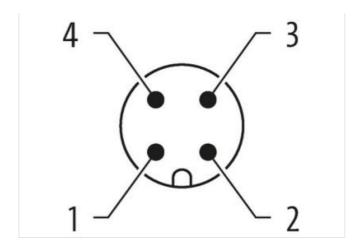






stay connected





Product may differ from Image













Cable length	7,5 m
Side 1	
Tightening torque	0,6 Nm
Mounting method	inserted, screwed
Family construction form	M12
Thread	M12 x 1
suitable for corrugated tube (internal Ø)	10 mm
Material	PUR
Width across flats	SW13
Degree of protection (EN IEC 60529)	IP65, IP66K, IP67
Side 2	
Tightening torque	0,6 Nm
Mounting method	inserted, screwed
Family construction form	M12
Thread	M12 x 1
suitable for corrugated tube (internal Ø)	10 mm
Material	PUR
Width across flats	SW13
Degree of protection (EN IEC 60529)	IP65, IP66K, IP67
Commercial data	
ECLASS-6.0	27279218
ECLASS-7.0	27279218
ECLASS-8.0	27279218
ECLASS-9.0	27060311
ECLASS-10.1	27060311
ECLASS-11.1	27060311
ECLASS-12.0	27060311
ETIM-5.0	EC001855
customs tariff number	85444290
GTIN	4048879326582
Packaging unit	1
Electrical data   Supply	



stay connected

Operating voltage DC max.	
Operating voltage AC (UL-listed) 30 V Operating voltage DC (UL-listed) 30 V Current operating per contact max. 4 A  Installation   Connection  Mounting set M12 x 1  Device protection   Electrical  Additional condition protection degree inserted, screwed  Pollution Degree 3  Material group (IEC 60664-1) I  Mechanical data   Material data  Coating locking Nickeled Coating of fitting nickel plated Locking material Zinc die-casting  Material screw connection Zinc die-casting  Metenanical data   Mounting data  Mounting method inserted, screwed, Shaking protection  Environmental characteristics   Climatic  Operating temperature min25 °C Operating temperature max. 85 °C  Additional condition temperature range depending on cable quality  Important installation notes  Note on strain relief Protect the connectors by suitable measures from mechanical loads, e.g. by the usage of cable ties.  Conformity  Product standard DIN En 61076-2-101 (M12)	
Operating voltage DC (UL-listed) 30 V Current operating per contact max. 4 A  Installation   Connection  Mounting set M12 x 1  Device protection   Electrical  Additional condition protection degree inserted, screwed  Pollution Degree 3  Material group (IEC 60664-1) I  Mechanical data   Material data  Coating locking Nickeled Coating locking nickel plated Locking material Zinc die-casting  Material screw connection Zinc die-casting  Mechanical data   Mounting data  Mounting method inserted, screwed, Shaking protection  Environmental characteristics   Climatic  Operating temperature min25 °C Operating temperature max. 85 °C  Additional condition entemperature range depending on cable quality  Important installation notes  Note on bending radius Attention: DIN EN 61076-2-101 (M12)  DIN EN 61076-2-101 (M12)	
Current operating per contact max. 4 A  installation   Connection  Mounting set M12 x 1  Device protection   Electrical  Additional condition protection degree inserted, screwed  Pollution Degree 3  Material group (IEC 60664-1) 1  Mechanical data   Material data  Coating locking Nickeled  Coating locking nickel plated  Locking material Zinc die-casting  Material screw connection Zinc die-casting  Mechanical data   Mounting data  Mounting method inserted, screwed, Shaking protection  Environmental characteristics   Climatic  Operating temperature min25 °C  Operating temperature max. 85 °C  Additional condition temperature range depending on cable quality  important installation notes  Note on strain relief Protect the connectors by suitable measures from mechanical loads, e.g. by the usage of cable ties.  Attention: Observe the permissible bending radii when laying cables, as the IP protection class can be endangered by excessive bending forces.	
Installation   Connection         Mounting set       M12 x 1         Device protection   Electrical         Additional condition protection degree       inserted, screwed         Pollution Degree       3         Material group (IEC 60664-1)       I         Mechanical data   Material data         Coating locking       Nickeled         Coating of fitting       nickel plated         Locking material       Zinc die-casting         Material screw connection       Zinc die-casting         Mechanical data   Mounting data       Mounting method         Mounting method       inserted, screwed, Shaking protection         Environmental characteristics   Climatic         Operating temperature min.       -25 °C         Operating temperature max.       85 °C         Additional condition temperature range       depending on cable quality         Important installation notes       Protect the connectors by suitable measures from mechanical loads, e.g. by the usage of cable ties.         Note on bending radius       Attention: Observe the permissible bending radii when laying cables, as the IP protection class can be endangered by excessive bending forces.         Conformity         Product standard       DIN EN 61076-2-101 (M12)	
Mounting set M12 x 1  Device protection   Electrical  Additional condition protection degree inserted, screwed  Pollution Degree 3  Material group (IEC 60664-1) I  Mechanical data   Material data  Coating locking Nickeled  Coating locking Nickeled  Coating of fitting nickel plated  Locking material Zinc die-casting  Material screw connection Zinc die-casting  Mechanical data   Mounting data  Mounting method inserted, screwed, Shaking protection  Environmental characteristics   Climatic  Operating temperature min25 °C  Operating temperature max. 85 °C  Additional condition temperature range depending on cable quality  Important installation notes  Note on strain relief Protect the connectors by suitable measures from mechanical loads, e.g. by the usage of cable ties.  Attention: Observe the permissible bending radii when laying cables, as the IP protection class can be endangered by excessive bending forces.  Conformity  Product standard DIN EN 61076-2-101 (M12)	
Device protection   Electrical  Additional condition protection degree inserted, screwed  Pollution Degree 3  Material group (IEC 60664-1) I  Mechanical data   Material data  Coating locking Nickeled  Coating locking nickel plated  Locking material Zinc die-casting  Material screw connection Zinc die-casting  Mechanical data   Mounting data  Mounting method inserted, screwed, Shaking protection  Environmental characteristics   Climatic  Operating temperature min25 °C  Operating temperature max. 85 °C  Additional condition temperature range depending on cable quality  Important installation notes  Note on strain relief Protect the connectors by suitable measures from mechanical loads, e.g. by the usage of cable ties.  Note on bending radius DIN EN 61076-2-101 (M12)	
Additional condition protection degree inserted, screwed  Pollution Degree 3  Material group (IEC 60664-1) 1  Mechanical data   Material data  Coating locking Nickeled  Coating of fitting nickel plated  Locking material Zinc die-casting  Material screw connection Zinc die-casting  Mechanical data   Mounting data  Mounting method inserted, screwed, Shaking protection  Environmental characteristics   Climatic  Operating temperature min25 °C  Operating temperature max. 85 °C  Additional condition temperature range depending on cable quality  Important installation notes  Note on strain relief Protect the connectors by suitable measures from mechanical loads, e.g. by the usage of cable ties.  Attention: Observe the permissible bending radii when laying cables, as the IP protection class can be endangered by excessive bending forces.  Conformity  Product standard DIN EN 61076-2-101 (M12)	
Pollution Degree 3 Material group (IEC 60664-1) I  Mechanical data   Material data  Coating locking Nickeled Coating of fitting nickel plated Locking material Zinc die-casting  Material screw connection Zinc die-casting  Mechanical data   Mounting data  Mounting method inserted, screwed, Shaking protection  Environmental characteristics   Climatic  Operating temperature min25 °C  Operating temperature max. 85 °C  Additional condition temperature range depending on cable quality  important installation notes  Note on strain relief Protect the connectors by suitable measures from mechanical loads, e.g. by the usage of cable ties.  Attention: Observe the permissible bending radii when laying cables, as the IP protection class can be endangered by excessive bending forces.  Conformity  Product standard DIN EN 61076-2-101 (M12)	
Material group (IEC 60664-1)  Mechanical data   Material data  Coating locking  Nickeled  Coating of fitting  nickel plated  Locking material  Zinc die-casting  Material screw connection  Zinc die-casting  Mechanical data   Mounting data  Mounting method  inserted, screwed, Shaking protection  Environmental characteristics   Climatic  Operating temperature min.  -25 °C  Operating temperature max.  85 °C  Additional condition temperature range  depending on cable quality  important installation notes  Note on strain relief  Protect the connectors by suitable measures from mechanical loads, e.g. by the usage of cable ties.  Attention: Observe the permissible bending radiiw when laying cables, as the IP protection class can be endangered by excessive bending forces.  Conformity  Product standard  DIN EN 61076-2-101 (M12)	
Mechanical data   Material data  Coating locking Nickeled  Coating of fitting nickel plated  Locking material Zinc die-casting  Material screw connection Zinc die-casting  Mechanical data   Mounting data  Mounting method inserted, screwed, Shaking protection  Environmental characteristics   Climatic  Operating temperature min25 °C  Operating temperature max. 85 °C  Additional condition temperature range depending on cable quality  Important installation notes  Note on strain relief Protect the connectors by suitable measures from mechanical loads, e.g. by the usage of cable ties.  Note on bending radius Attention: Observe the permissible bending radii when laying cables, as the IP protection class can be endangered by excessive bending forces.  Conformity  Product standard DIN EN 61076-2-101 (M12)	
Coating locking Nickeled Coating of fitting nickel plated Locking material Zinc die-casting  Material screw connection Zinc die-casting  Mechanical data   Mounting data  Mounting method inserted, screwed, Shaking protection  Environmental characteristics   Climatic  Operating temperature min25 °C  Operating temperature max. 85 °C  Additional condition temperature range depending on cable quality  Important installation notes  Note on strain relief Protect the connectors by suitable measures from mechanical loads, e.g. by the usage of cable ties.  Note on bending radius Attention: Observe the permissible bending radii when laying cables, as the IP protection class can be endangered by excessive bending forces.  Conformity  Product standard DIN EN 61076-2-101 (M12)	
Coating of fitting nickel plated  Locking material Zinc die-casting  Material screw connection Zinc die-casting  Mechanical data   Mounting data  Mounting method inserted, screwed, Shaking protection  Environmental characteristics   Climatic  Operating temperature min25 °C  Operating temperature max. 85 °C  Additional condition temperature range depending on cable quality  Important installation notes  Note on strain relief Protect the connectors by suitable measures from mechanical loads, e.g. by the usage of cable ties.  Attention: Observe the permissible bending radii when laying cables, as the IP protection class can be endangered by excessive bending forces.  Conformity  Product standard DIN EN 61076-2-101 (M12)	
Coating of fitting nickel plated  Locking material Zinc die-casting  Material screw connection Zinc die-casting  Mechanical data   Mounting data  Mounting method inserted, screwed, Shaking protection  Environmental characteristics   Climatic  Operating temperature min25 °C  Operating temperature max. 85 °C  Additional condition temperature range depending on cable quality  Important installation notes  Note on strain relief Protect the connectors by suitable measures from mechanical loads, e.g. by the usage of cable ties.  Note on bending radius Attention: Observe the permissible bending radii when laying cables, as the IP protection class can be endangered by excessive bending forces.  Conformity  Product standard DIN EN 61076-2-101 (M12)	
Locking material  Material screw connection  Zinc die-casting  Mechanical data   Mounting data  Mounting method inserted, screwed, Shaking protection  Environmental characteristics   Climatic  Operating temperature min.  -25 °C  Operating temperature max.  85 °C  Additional condition temperature range depending on cable quality  Important installation notes  Note on strain relief Protect the connectors by suitable measures from mechanical loads, e.g. by the usage of cable ties.  Attention: Observe the permissible bending radii when laying cables, as the IP protection class can be endangered by excessive bending forces.  Conformity  Product standard  DIN EN 61076-2-101 (M12)	
Material screw connection  Zinc die-casting  Mechanical data   Mounting data  Mounting method inserted, screwed, Shaking protection  Environmental characteristics   Climatic  Operating temperature min.  -25 °C  Operating temperature max.  85 °C  Additional condition temperature range depending on cable quality  Important installation notes  Note on strain relief Protect the connectors by suitable measures from mechanical loads, e.g. by the usage of cable ties.  Note on bending radius Attention: Observe the permissible bending radii when laying cables, as the IP protection class can be endangered by excessive bending forces.  Conformity  Product standard DIN EN 61076-2-101 (M12)	
Mechanical data   Mounting data  Mounting method inserted, screwed, Shaking protection  Environmental characteristics   Climatic  Operating temperature min25 °C  Operating temperature max. 85 °C  Additional condition temperature range depending on cable quality  Important installation notes  Note on strain relief Protect the connectors by suitable measures from mechanical loads, e.g. by the usage of cable ties.  Note on bending radius Attention: Observe the permissible bending radii when laying cables, as the IP protection class can be endangered by excessive bending forces.  Conformity  Product standard DIN EN 61076-2-101 (M12)	
Mounting method inserted, screwed, Shaking protection  Environmental characteristics   Climatic  Operating temperature min25 °C  Operating temperature max. 85 °C  Additional condition temperature range depending on cable quality  Important installation notes  Note on strain relief Protect the connectors by suitable measures from mechanical loads, e.g. by the usage of cable ties.  Note on bending radius Attention: Observe the permissible bending radii when laying cables, as the IP protection class can be endangered by excessive bending forces.  Conformity  Product standard DIN EN 61076-2-101 (M12)	
Environmental characteristics   Climatic  Operating temperature min.  -25 °C  Operating temperature max.  85 °C  Additional condition temperature range depending on cable quality  Important installation notes  Note on strain relief Protect the connectors by suitable measures from mechanical loads, e.g. by the usage of cable ties.  Note on bending radius Attention: Observe the permissible bending radii when laying cables, as the IP protection class can be endangered by excessive bending forces.  Conformity  Product standard DIN EN 61076-2-101 (M12)	
Operating temperature min.  -25 °C  Operating temperature max.  85 °C  Additional condition temperature range depending on cable quality  Important installation notes  Note on strain relief Protect the connectors by suitable measures from mechanical loads, e.g. by the usage of cable ties.  Note on bending radius Attention: Observe the permissible bending radii when laying cables, as the IP protection class can be endangered by excessive bending forces.  Conformity  Product standard DIN EN 61076-2-101 (M12)	
Operating temperature max.  Additional condition temperature range depending on cable quality  Important installation notes  Note on strain relief Protect the connectors by suitable measures from mechanical loads, e.g. by the usage of cable ties.  Note on bending radius Attention: Observe the permissible bending radii when laying cables, as the IP protection class can be endangered by excessive bending forces.  Conformity  Product standard DIN EN 61076-2-101 (M12)	
Additional condition temperature range depending on cable quality  Important installation notes  Note on strain relief Protect the connectors by suitable measures from mechanical loads, e.g. by the usage of cable ties.  Note on bending radius Attention: Observe the permissible bending radii when laying cables, as the IP protection class can be endangered by excessive bending forces.  Conformity  Product standard DIN EN 61076-2-101 (M12)	
Note on strain relief Protect the connectors by suitable measures from mechanical loads, e.g. by the usage of cable ties.  Attention: Observe the permissible bending radii when laying cables, as the IP protection class can be endangered by excessive bending forces.  Conformity  Product standard  DIN EN 61076-2-101 (M12)	
Note on strain relief Protect the connectors by suitable measures from mechanical loads, e.g. by the usage of cable ties.  Attention: Observe the permissible bending radii when laying cables, as the IP protection class can be endangered by excessive bending forces.  Conformity  Product standard DIN EN 61076-2-101 (M12)	
Note on bending radius  Attention: Observe the permissible bending radii when laying cables, as the IP protection class can be endangered by excessive bending forces.  Conformity  Product standard  DIN EN 61076-2-101 (M12)	
Note on bending radius  Attention: Observe the permissible bending radii when laying cables, as the IP protection class can be endangered by excessive bending forces.  Conformity  Product standard  DIN EN 61076-2-101 (M12)	
Product standard DIN EN 61076-2-101 (M12)	
Product standard DIN EN 61076-2-101 (M12)	
wire arrangement brown, black, blue, white	
Cable identification 614	
Cable Type 1	
Jacket Color black	
Type of Certificate cURus	
Amount stranding 1	
Stranding 4 wires twisted	
wire arrangement brown, black, blue, white	
Cable weigth 40,7 g/m	
Material jacket PVC	
Shore hardness jacket 85 ± 5 Shore A	
Freedom from ingredients (jacket) lead-free, cadmium-free, CFC-free, silicone-free	
Outer-diameter (jacket) 5 mm	
Tolerance outer diameter (sheath) ± 5 %	
Material wire insulation PVC	
Amount wires 4	
Outer diameter insulation 1,25 mm	
Outer diameter tolerance core insulation ± 5 %	
Shore hardness wire insulation 45 ± 5 Shore D	
Material properties wire insulation good machinability	
Ingredient freeness wire insulation lead-free, cadmium-free, CFC-free, silicone-free  Amount strands (wire) 19	



Diameter of single wires	0,15 mm
Conductor crosssection (wire)	0,34 mm²
Material conductor wire	Stranded copper wire, bare
Conductor type (wire)	Strand class 5
Nominal voltage AC max.	300 V
Current load capacity (standard)	to DIN VDE 0298-4
Current load capacity min. wire	4,8 A
Electrical resistance line constant wire	57 Ω/km @ 20 °C
AC withstand voltage (wire - wire)	2 kV @ 60 s
Power frequency withstand voltage (wire - jacket)	2 kV @ 60 s
Min. operating temperature (static)	-30 °C
Max. operating temperature (fixed)	80 °C
Operating temperature min. (dynamic)	-5 °C
Operating temperature max. (dynamic)	80 °C
UV resistance	DIN EN ISO 4892-2 A
Flame resistance	IEC 60332-2-2   UL 1581 § 1090   UL 1581 § 1100 FT2
chemical resistance	Good, application-related testing
Gasoline resistance	Good, application-related testing
Oil resistance	DIN EN 60811-404   Good, application-related testing
Bending radius (fixed)	5 x Outer diameter
Bending radius (dynamic)	10 x Outer diameter