

MVP12, 4XM12, 5POLE, M23 19POL. CON.

Connector exit frontside

4-way, 5-pole M23 plug connection 19-pole used with LED for digital PNP-signals 24 V DC

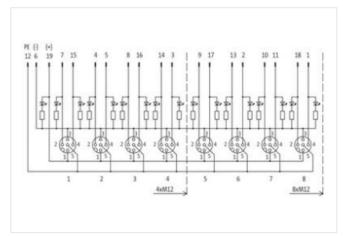
Plastic housings with good resistance against chemicals and oils.

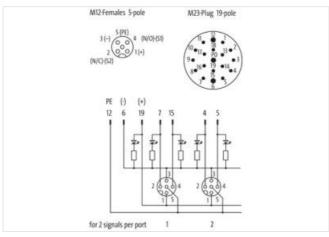
The resistance to aggressive media should be individually tested for your application. Further details on request.

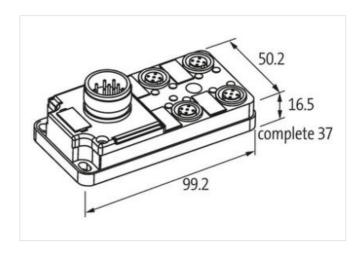
Link to Product

Illustration









Product may differ from Image





Commercial data	
ECLASS-6.0	27279219
ECLASS-6.1	27279219
ECLASS-7.0	27279219

The information in this Product-PDF has been compiled with the utmost care.
Liability for the correctness completeness and topicality of the information is restricted to gross negligence. Version: 2024-04-23



stay connected

ECLASS-8.0	27279219
ECLASS-9.0	27440108
ECLASS-10.1	27440111
ECLASS-11.1	27440111
ECLASS-12.0	27440111
ETIM-5.0	EC002585
customs tariff number	85369010
GTIN Production with	4048879063210
Packaging unit	1
Electrical data Supply	
Operating voltage DC	24 V
Current operating per contact max.	4 A
Total current max.	10 A
Industrial communication	
Number of signals per port	2
Installation Connection	
Mounting set	M12 x 1
Device protection Electrical	
	ID67
Degree of protection (EN IEC 60529) Additional condition protection degree	IP67 screwed, mounted
•	screwed, mounted
Device protection Media	
Flame resistance	flame retardant
Mechanical data Material data	
Material housing	Plastic
Mechanical data Mounting data	
Mounting method	Schraubgewinde
Height	99,2 mm
Width	50,2 mm
Depth	16,5 mm
Environmental characteristics Climati	ic C
Operating temperature min.	-20 °C
Operating temperature max.	80 °C
Connection type 2	
Family construction form	M12
Gender	female
Color contact carrier	black
Coding No. of polos	A
No. of poles PIN 1	5
PIN 2	+ NC S 2
PIN 3	-
PIN 4	- NO S 1
PIN 5	PE
Family construction form	M23
Gender	male
Color contact carrier	black
Coding	A
No. of poles	19
PIN 1	VT
1 111 1	
PIN 2	RD
	RD GY

The information in this Product-PDF has been compiled with the utmost care. Liability for the correctness completeness and topicality of the information is restricted to gross negligence. Version: 2024-04-23



stay connected

PIN 4	RD / BU	
PIN 5	GN	
PIN 6	BU	
PIN 7	GY / PK	
PIN 8	WH / GN	
PIN 9	WH / YE	
PIN 10	WH / GY	
PIN 11	BK	
PIN 12	YE / GN	
PIN 13	YE / BN	
PIN 14	BN / GN	
PIN 15	WH	
PIN 16	YE	
PIN 17	PK	
PIN 18	GY / BN	
PIN 19	BN	