

M12 female receptacle A-cod. rear mount ferrules


wires PP 5x0.34 0,2m

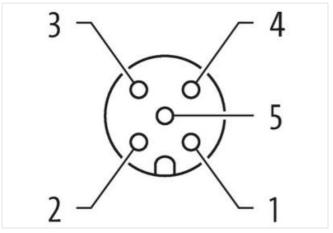
Flange female M12, 5-pole Rear mounting with multi-strand wire

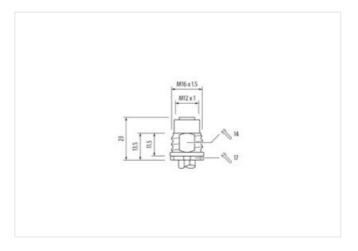
Link to Product

Illustration









Product may differ from Image



Side 1		
Family construction form	M12	
Width across flats	SW14	
Commercial data		
ECLASS-6.0	27279220	
ECLASS-6.1	27279220	
ECLASS-7.0	27440103	

The information in this Product-PDF has been compiled with the utmost care. Liability for the correctness completeness and topicality of the information is restricted to gross negligence. Version: 2024-05-18



stav	connected

ECLASS-8.0	27440103	
ECLASS-9.0	27440103	
ECLASS-10.1	27440103	
ECLASS-11.1	27440103	
ECLASS-12.0	27440103	
ETIM-5.0	EC001855	
customs tariff number	85444290	
GTIN	4048879654548	
Packaging unit	100	
Electrical data Supply		
Operating voltage AC max.	125 V	
Operating voltage DC max.	125 V	
Current operating per contact max.	4 A	
Installation Connection		
Tightening torque	0,6 Nm	
Mounting set	M12 x 1	
Installation Pin assignment		
Coding	A	
Device protection Electrical		
Degree of protection (EN IEC 60529)	IP67	
Additional condition protection degree	inserted, screwed	
Pollution Degree	3	
Rated surge voltage	1,5 kV	
Material group (IEC 60664-1)	I	
Mechanical data Material data		
Coating locking	nickel plated	
Locking material	Brass	
Mechanical data Mounting data		
Mounting method	inserted, screwed, Shaking protection	
Environmental characteristics Climatic	<u></u>	
Operating temperature min.	-25 °C	
Operating temperature max.	80 °C	
Important installation notes		
Note on strain relief	Protect the connectors by suitable measures from mechanical loads, e.g. by the usage of cable ties.	
Note on bending radius	Attention: Observe the permissible bending radii when laying cables, as the IP protection class can be endangered by excessive bending forces.	