


M12 female 0° A-cod. with cable

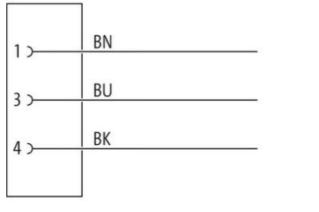
PVC 3x0.34 gy UL/CSA 30m

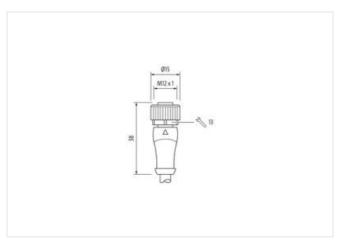
Female straight M12, 3-pole Art-No. 7005 - M12 Lite - (plastic hexagonal screw) on request with cable sleeves Plastic housings with good resistance against chemicals and oils. The resistance to aggressive media should be individually tested for your application. Further details on request. Further cable lengths on request.

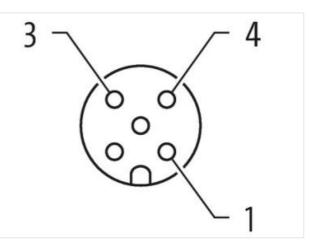
Link to Product

Illustration









Product may differ from Image



 Cable length
 30 m

 Side 1
 Tightening torque

 0,6 Nm

The information in this Product-PDF has been compiled with the utmost care.
Liability for the correctness completeness and topicality of the information is restricted to gross negligence. Version: 2024-04-18

Murrelektronik bv | Noorderlaan 147-b9 | B-2030 Antwerpen | Fon +32 (0)380 868 81 | Fax | shop@murrelektronik.be | shop.murrelektronik.be



Mounting method	inserted, screwed	
Family construction form	M12	
Thread	M12 x 1	
suitable for corrugated tube (internal \emptyset)	10 mm	
Coding	A	
Material	PUR	
No. of poles	3	
Width across flats	SW13	
Degree of protection (EN IEC 60529)	IP65, IP66K, IP67	
Side 2		
Stripping length (jacket)	20 mm	
Commercial data		
ECLASS-6.0	27279218	
ECLASS-6.1	27279218	
ECLASS-7.0	27279218	
ECLASS-8.0	27279218	
ECLASS-9.0	27060311	
ECLASS-10.1	27060311	
ECLASS-11.1	27060311	
ECLASS-12.0	27060311	
ETIM-5.0	EC001855	
customs tariff number	85444290	
GTIN	4048879214094	
Packaging unit	1	
Electrical data Supply		
Operating voltage AC max.	250 V	
Operating voltage DC max.	250 V	
Operating voltage AC (UL-listed)	30 V	
Operating voltage DC (UL-listed)	30 V	
Current operating per contact max.	4 A	
Installation Connection		
	20 mm	
Stripping length (jacket) Mounting set	M12 x 1	
-		
Device protection Electrical		
Additional condition protection degree	inserted, screwed	
Pollution Degree	3	
Rated surge voltage	2,5 kV	
Material group (IEC 60664-1)		
Mechanical data Material data		
Coating locking	Nickeled	
Coating of fitting	nickel plated	
Locking material	Zinc die-casting	
Material screw connection	Zinc die-casting	
Mechanical data Mounting data		
Mounting method	inserted, screwed, Shaking protection	
Environmental characteristics Climatic		
Operating temperature min.	-25 °C	
Operating temperature max.	85 °C depending on cable quality	
Additional condition temperature range	depending on cable quality	
Conformity		
rmation in this Product.PDE has been compiled with the		

The information in this Product-PDF has been compiled with the utmost care. Liability for the correctness completeness and topicality of the information is restricted to gross negligence. Version: 2024-04-18

Murrelektronik bv | Noorderlaan 147-b9 | B-2030 Antwerpen | Fon +32 (0)380 868 81 | Fax | shop@murrelektronik.be | shop.murrelektronik.be



Product standard

DIN EN 61076-2-101 (M12)

Installation Cable	
Cable identification	213
Cable Type	1
Jacket Color	gray
Type of Certificate	cURus
Amount stranding	1
Stranding	3 wires twisted
wire arrangement	brown, black, blue
Cable weigth	34,1 g/m
Material jacket	PVC
Shore hardness jacket	85 ± 5 Shore A
Freedom from ingredients (jacket)	lead-free, cadmium-free, CFC-free, silicone-free
Outer-diameter (jacket)	4,6 mm
Tolerance outer diameter (sheath)	±5%
Material wire insulation	PVC
Amount wires	3
Outer diameter insulation	1,25 mm
Outer diameter tolerance core insulation	± 5 %
Shore hardness wire insulation	45 ± 5 Shore D
Material properties wire insulation	good machinability
Ingredient freeness wire insulation	lead-free, cadmium-free, CFC-free, silicone-free
Amount strands (wire)	19
Diameter of single wires	0,15 mm
Conductor crosssection (wire)	0,34 mm ²
Material conductor wire	Stranded copper wire, bare
Conductor type (wire)	Strand class 5
Current load capacity (standard)	to DIN VDE 0298-4
Current load capacity min. wire	6 A
Electrical resistance line constant wire	57 Ω/km @ 20 °C
Nominal voltage power AC max.	300 V
Power frequency withstand voltage power (wire - jacket)	2 kV @ 60 s
AC withstand voltage power (wire - wire)	2 kV @ 60 s
Min. operating temperature (static)	-30 °C
Max. operating temperature (fixed)	80 °C
Operating temperature min. (dynamic)	-5 °C
Operating temperature max. (dynamic)	80 °C
Flame resistance	IEC 60332-2-2 UL 1581 § 1100 FT2 UL 1581 § 1090
chemical resistance	Good, application-related testing
Gasoline resistance	Good, application-related testing
Oil resistance	Good, application-related testing DIN EN 60811-404
Bending radius (fixed)	5 x Outer diameter
Bending radius (dynamic)	10 x Outer diameter

The information in this Product-PDF has been compiled with the utmost care. Liability for the correctness completeness and topicality of the information is restricted to gross negligence. Version: 2024-04-18

Murrelektronik bv | Noorderlaan 147-b9 | B-2030 Antwerpen | Fon +32 (0)380 868 81 | Fax | shop@murrelektronik.be | shop.murrelektronik.be