

M12 female 0° A-cod. with cable

PUR 3x0.34 bk UL/CSA+drag ch. 7m

Female straight

M12, 3-pole

Art-No. 7005 - M12 Lite - (plastic hexagonal screw) on request

with cable sleeves


Plastic housings with good resistance against chemicals and oils.

The resistance to aggressive media should be individually tested for your application. Further details on request.

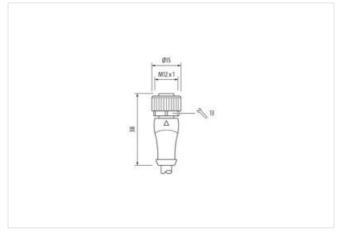
Further cable lengths on request.

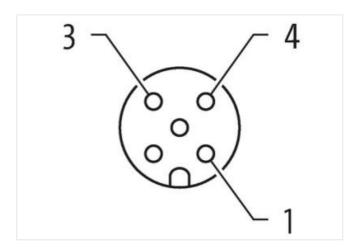
Link to Product

Illustration









Product may differ from Image













Cable length

7 m

Side 1

Tightening torque

0,6 Nm

The information in this Product-PDF has been compiled with the utmost care.

Liability for the correctness completeness and topicality of the information is restricted to gross negligence. Version: 2024-04-25



stay connected

Mounting method	inserted, screwed
Family construction form	M12
Thread	M12 x 1
suitable for corrugated tube (internal Ø)	10 mm
Coding	A
Material	PUR
No. of poles	3
Width across flats	SW13
Degree of protection (EN IEC 60529)	IP65, IP66K, IP67
Side 2	
Stripping length (jacket)	20 mm
Commercial data	
ECLASS-6.0	27279218
ECLASS-6.1	27279218
ECLASS-7.0	27279218
ECLASS-8.0	27279218
ECLASS-9.0	27060311
ECLASS-10.1	27060311
ECLASS-11.1	27060311
ECLASS-12.0	27060311
ETIM-5.0	EC001855
customs tariff number	85444290
GTIN	4048879213455
Packaging unit	1
Electrical data Supply	
Operating voltage AC max.	250 V
Operating voltage DC max.	250 V
Operating voltage AC (UL-listed)	30 V
Operating voltage DC (UL-listed)	30 V
Current operating per contact max.	4 A
Installation Connection	
Stripping length (jacket)	20 mm
Mounting set	M12 x 1
Device protection Electrical	
Additional condition protection degree	inserted, screwed
Pollution Degree	3
Rated surge voltage	2,5 kV
Material group (IEC 60664-1)	
Mechanical data Material data	
Coating locking	Nickeled
Coating of fitting	nickel plated
Locking material	Zinc die-casting
Material screw connection	Zinc die-casting
Mechanical data Mounting data	
Mounting method	inserted, screwed, Shaking protection
Environmental characteristics Climatic	
Operating temperature min.	-25 °C
Operating temperature max.	85 °C
Additional condition temperature range	depending on cable quality
Conformity	
Comorning	



stay connected

Product standard	DIN EN 61076-2-101 (M12)

Installation Cable	Product standard	DIN EN 610/6-2-101 (M12)
Cable Type 3 Jacket Clore black Type of Certificate cURus Amount stranding 1 Stranding 3 wires twisted wire arrangement brown, black, blue No. of bending cycles (C-track) 10 Mio. @ 25 °C Cable weight 29 7 ym Material jacket PUR Shore hardness plack 90 + 5 Shore A Freedom from ingredents (jacket) 4,1 mm Outer-diameter (jacket) 4,1 mm Outer-diameter (jacket) 4,1 mm Tolerance unter diameter (heath) + 5 % Material wire insulation PP Amount wires 3 Outer diameter (becance one insulation 1,25 mm Outer diameter in	Installation Cable	
Jacket Color	Cable identification	633
Type of Certificatie CURs Amount stranding 1 Stranding 3 west histed wire arrangement brown, black, blue No, of bonding cycles (C-track) 10 Mio. @ 25 °C Cabbe weight 29.7 g/m Material jacket PUR Shore hardness jacket 90 ± 5 Shore A Freedom from ingredients (jacket) lead-free, cadmium-free, CFC-free, halogen-free, silicone-free Outer-diameter (jacket) 4,1 mm Tolerance outer diameter (sheath) 2 5 % Material were insulation PP Amount wires 3 Outer diameter insulation 1,25 mm Outer diameter of si	Cable Type	3
Amount stranding 1 Stranding 3 wires twisted wire arrangement bown, black, blue No. of bending cycles (C-track) 10 Mio. @ 25 °C Caliele weight 29,7 g/m Material jacket PUR Shore hardness jacket PUR Shore hardness jacket 90 s 5 Shore A Freedom from ingredients (jacket) lead-free, cadmium-free, CFC-free, halogen-free, silicone-free Outer-diameter (jacket) 4,1 mm Tolerance outer diameter (facket) 4,1 mm Albarical wire insulation PP Amount wires 3 Outer diameter traulation PP Amount wires 3 Outer diameter insulation 70 s 5 Shore D Ingredient freeness wire insulation 70 s 5 Shore D Ingredient freeness wire insulation 70 s 5 Shore D Ingredient freeness wire insulation 80 dad-free, cadmium-free, CFC-free, halogen-free, silicone-free Amount strands (wire) 42 Diameter of single wires 0,1 mm Conductor crosssection (wire) 0,34 mm² Material conductor wire Stranded copper wire, bare Conductor type (wire) strand class 6 Traversing distance (C-track) 10 m @ 25 °C Notw @ 20 °C Nominal voltage power (wire - wire) 5 TO Nom @ 20 °C Nominal voltage power (wire - wire) 2,5 kW @ 60 s Max. operating temperature (satie) 40 °C Max. operating temperature (satie) 40 °C Max. operating temperature (satie) 80 °C / 90 °C @ 10000 h Operation UV resistance 90 Cool, opiciation—related testing 0 Int EN S0811-404 Bonding radius (dynamic) 10 v Outer diameter (solication—related testing 0 Int EN S0811-404 Bonding radius (dynamic) 10 v Outer diameter (solication—related testing 0 Int EN S0811-404 Bonding radius (dynamic) 10 v Outer diameter (Sood, application-related testing 0 Int End S0811-404 Bonding radius (dynamic) 10 v Outer diameter (Sood, application-related testing 0 Int End S0811-404 Bonding radius (dynamic) 10 v Outer diameter (Sood, application-related testing 0 Int End S0811-404 Bonding radius (dynamic) 10 v Outer diameter (Sood, application-related testing 10 IN EN S0811-404 Bonding radius (dynamic) 10 v Outer diameter (Sood, application-related testing 10 IN EN S0811-404	Jacket Color	black
Stranding 3 wires twisted wire arrangement brown, black, blue No. of bending cycles (C-track) 10 Mio. @ 25 °C Cable weigth 29.7 g/m Material jacker PUR Shore hardness jackel 90 ± 5 Shore A Freedom from ingredients (jacket) lead-free, cadmium-free, CFC-free, halogen-free, silicone-free Outer diameter (jacket) 4,1 mm Tolerance outer diameter (habit) ± 5 % Material wire insulation PP Amount wires 3 Outer diameter folerance ozor insulation ± 5 % Shore hardness wire insulation ± 5 % Shore hardness wire insulation ± 5 % Ingredient freeness wire insulation ± 5 % Ingredient freeness wire insulation ± 5 % Ingredient freeness wire insulation ± 5 % Use and the same wire insulation ± 5 % Use of the same say wire insulation ± 5 % Ingredient freeness wire insulation ± 5 % Brower language wire insulation ± 5 % Ingredient freeness wire insulation ± 5 % Brower l	Type of Certificate	cURus
wire arrangement brown, black, blue No. of bending cycles (C+rack) 10 Mio. @ 25 °C Cable weigh 29,7 g °m Matorial jacket PUR Shore hardness jacket Freedom from ingredients (jacket) Outer-diameter (jacket) 4,1 mm Tolerance outer diameter (sheath) ± 5 % Matorial wire insulation PP Amount wires 3 Outer diameter insulation PP Amount wires 3 Outer diameter folerance core insulation 1,25 mm Outer diameter folerance core insulation 70 ± 5 Shore D Ingredient freeness wire insulation 70 ± 5 Shore D Ingredient freeness wire insulation 1,25 mm Outer diameter folerance core insulation 70 ± 5 Shore D Ingredient freeness wire insulation 70 ± 5 Shore D Ingredient freeness wire insulation 1,25 mm Outer diameter folerance core insulation 1,2	Amount stranding	1
No. of banding cycles (C-track) 10 Mio. @ 25 °C Cable weight 29,7 g/m Material Jocket PUR Shore hardness jacket 90 ± 5 Shore A Freedom from ingredients (jacket) lead-free, cadmium-free, CFC-free, halogen-free, silicone-free Cuter-diameter (jacket) 4.1 mm Tolerance outer diameter (sheath) ± 5 % Material wire insulation PP Amount wires 3 Outer diameter tolerance core insulation 1,25 mm Outer diameter tolerance core insulation 1,25 mm Outer diameter tolerance core insulation 70 ± 5 Shore D Ingredient freeness wire insulation 10 ± 5 Shore D Ingredient freeness wire insulation 10 ± 5 Shore D Ingredient freeness wire insulation 10 ± 5 Shore D Ingredient freeness wire insulation 10 ± 5 Shore D Ingredient freeness wire insulation 10 ± 5 Shore D Ingredient freeness wire insulation 10 mm Conductor type diverse 5 Tanded Copper wire, DFC free, halogen-free, silicone-free Amount strands (wire) 0,3 4 mm² Materia Londoutor wire 5 Kranded Copper w	Stranding	3 wires twisted
Cable weight 29,7 g/m Material jacket PUR Shore hardness jacket 90 ± Shore A Freedom from ingredients (jacket) lead-free, cadmium-free, CFC-free, halogen-free, silicone-free Outer-diameter (jacket) 4.1 mm Tolerance outer diameter (sheath) ± 5 % Material wire insulation PP Amount wires 3 Outer diameter follerance core insulation 1.25 mm Outer diameter fuelrance core insulation 70 ± 5 Shore D Ingredient freeness wire insulation 70 ± 5 Shore D Ingredient freeness wire insulation 70 ± 5 Shore D Ingredient freeness wire insulation 10 ± 5 Shore D Ingredient freeness wire insulation 42 Dameter of single wires 0.1 mm Conductor (wire) 3.3 4 mm² Material conductor wire Stranded copper wire, bare Conductor type (wire) strand class 6 Traversing distance (C-track) 10 m @ 25 °C (horizontal Current load capacity min, wire 6 A Electrical resistance line constant wire 50 DIN VDE 0298-4 Normal voltage power (wire	wire arrangement	brown, black, blue
Material jacket PUR Shore A PUR Shore A Purched more ingredients (jacket) Purched more ingredients in sulation Purched more insulation Purched	No. of bending cycles (C-track)	10 Mio. @ 25 °C
Shore hardness jacket 90 ± 5 Shore A Freedom from ingredients (jacket) lead-free, cadmium-free, CFC-free, halogen-free, silicone-free Outer-diameter (jacket) 4,1 mm Tolerance outer diameter (sheath) ± 5 % Material wire insulation PP Amount wires 3 Outer diameter lowarde core insulation ± 5 % Shore hardness wire insulation 70 ± 5 Shore D Ingredient freeness wire insulation 70 ± 5 Shore D Ingredient freeness wire insulation 42 Diameter of single wires 0,1 mm Conductor streams wire insulation 42 Diameter of single wires 0,1 mm Conductor wire Stranded copper wire, bare Material conductor wire Stranded copper wire, bare Conductor type (wire) strand class 6 Traversing distance (C-track) 10 m @ 25 °C horizontal Current load capacity (standard) to DIN VDE 0259-4 Current load capacity (standard) to DIN VDE 0259-4 Current load pasce wire (static) 40 °C Nominal voitage power AC max. 300 V Rower traugency w	Cable weigth	29,7 g/m
Freedom from ingredients (jacket) lead-free, cadmium-free, CFC-free, halogen-free, silicone-free Outer-diameter (jacket) 4,1 mm Tolerance outer diameter (sheath) ± 5 % Material wire insulation PP Amount wires 3 Outer diameter insulation 1,25 mm Outer diameter tolerance core insulation 25 % Shore hardness wire insulation 1,25 mm Underdiameter tolerance core insulation 1,25 mm Ingredient freeness wire insulation lead-free, cadmium-free, CFC-free, halogen-free, silicone-free Amount strands (wire) 42 Diameter of single wires 0,1 mm Conductor (wire) 0,34 mm² Material conductor wire Stranded copper wire, bare Conductor type (wire) strand class 6 Traversing distance (C-track) 10 m @ 25 °C horizontal Current load capacity (standard) to DIN VDE 0298-4 Current load capacity (standard) to DIN VDE 0298-4 Current load capacity (standard) to DIN VDE 0298-4 Nominal voltage power AC max 300 V Power frequency withstand voltage power wire - wire - jack (wire - wir	Material jacket	PUR
Outer-diameter (jacket) 4,1 mm Tolerance outer diameter (sheath) ± 5 % Material wire insulation PP Amount wires 3 Outer diameter Insulation 1,25 mm Outer diameter Insulation ± 5 % Shore hardness wire insulation 70 ± 5 Shore D Ingredient freeness wire insulation lead-free, cadmium-free, CFC-free, halogen-free, silicone-free Amount strands (wire) 42 Diameter of single wires 0,1 mm Conductor of single wires 0,1 mm Material conductor wire Stranded copper wire, bare Conductor type (wire) strand class 6 Traversing distance (C-track) 10 m @ 25 °C horizontal Current load capacity (standard) 10 m @ 25 °C horizontal Current load capacity min. wire 6 A Electrical resistance line constant wire 57 Qkm @ 20 °C Nominal voltage power AC max. 300 V Power frequency withstand voltage power (wire - wire) 2,5 kV @ 60 s Min. operating temperature (fixed) 80 °C / 90 °C @ 10000 h Operation Operating temperature max. (dynamic) -25 °C	Shore hardness jacket	90 ± 5 Shore A
Tolerance outer diameter (sheath) ± 5 % Material wire insulation PP Amount wires 3 Outer diameter insulation 1,25 mm Outer diameter tolerance core insulation ± 5 % Shore hardness wire insulation 70 ± 5 Shore D Ingredient freeness wire insulation lead-free, cadmium-free, CFC-free, halogen-free, silicone-free Amount strands (wire) 42 Diameter of single wires 0,1 mm Conductor crossection (wire) 0,34 mm² Material conductor wire Stranded copper wire, bare Conductor type (wire) strand class 6 Traversing distance (C-track) 10 m @ 25 °C horizontal Current load capacity (standard) to DIN VDE 0298-4 Current load capacity min. wire 6 A Electrical resistance line constant wire 57 Ω/km @ 20 °C Nominal voltage power AC max. 300 V Power frequency withstand voltage power (wire - wire) 2,5 kV @ 60 s AC withstand voltage power (wire - wire) 2,5 kV @ 60 s Min. operating temperature (fixed) 90 °C /90 °C @ 10000 h Operation Operating temperature min. (dynamic)	Freedom from ingredients (jacket)	lead-free, cadmium-free, CFC-free, halogen-free, silicone-free
Material wire insulation PP Amount wires 3 Outer diameter insulation 1,25 mm Outer diameter tolerance core insulation ± 5 % Shore hardness wire insulation 10 ± 5 Shore D Ingredient freeness wire insulation lead-free, cadmium-free, CFC-free, halogen-free, silicone-free Amount strands (wire) 42 Diameter of single wires 0,1 mm Conductor crosssection (wire) 0,34 mm² Material conductor wire Stranded copper wire, bare Conductor type (wire) strand class 6 Traversing distance (C-track) 10 m @ 25 °C horizontal Current load capacity (standard) to DIN VDE 0298-4 Current load capacity (standard) to DIN VDE 0298-4 Current load capacity (standard) to DIN VDE 0298-4 Current load capacity (wire loads as 6 may 20 °C Nominal voltage power AC max. 300 V Power frequency withstand voltage power (wire - wire) 2,5 kV @ 60 s Min. operating temperature (static) -40 °C Max. operating temperature (static) -40 °C Max. operating temperature (static) 80 °C / 90 °C @ 10000 h O	Outer-diameter (jacket)	4,1 mm
Amount wires 3 Outer diameter insulation 1.25 mm Outer diameter tolerance core insulation ± 5 % Shore hardness wire insulation 70 ± 5 Shore D Ingredient freeness wire insulation lead-free, cadmium-free, CFC-free, halogen-free, silicone-free Amount strands (wire) 42 Diameter of single wires 0,1 mm Conductor crosssection (wire) 0,34 mm² Material conductor wire Stranded copper wire, bare Conductor type (wire) strand class 6 Traversing distance (C-track) 10 m @ 25 °C horizontal Current load capacity (standard) to DIN VDE 0298-4 Current load capacity min. wire 6 A Electrical resistance line constant wire 57 Ω/km @ 20 °C Nominal voltage power AC max. 300 V Power frequency withstand voltage power (wire - wire) 2,5 kV @ 60 s Min. operating temperature (fixed) 80 °C / 90 °C @ 10000 h Operation Operating temperature (fixed) 80 °C / 90 °C @ 10000 h Operation UV resistance DIN EN ISO 4892-2 A Flame resistance UL 1581 § 1909 UL 1581 § 1100 FT2 IEC 60332-2 · 2	Tolerance outer diameter (sheath)	±5%
Outer diameter insulation 1,25 mm Outer diameter tolerance core insulation 5 % Shore hardness wire insulation 70 ± 5 Shore D Ingredient freeness wire insulation lead-free, admium-free, CFC-free, halogen-free, silicone-free Amount strands (wire) 42 Diameter of single wires 0.1 mm Conductor crosssection (wire) 0,34 mm² Material conductor wire Stranded copper wire, bare Conductor type (wire) strand class 6 Traversing distance (C-track) 10 m @ 25 °C horizontal Current load capacity (standard) to DIN VDE 0298-4 Current load capacity (standard) to DIN VDE 0298-4 Current load capacity (standard) to DIN VDE 0298-4 Current load capacity with stand voltage power (wire - wire) 2,5 kV @ 60 s AC withstand voltage power (wire - wire) 2,5 kV @ 60 s Min. operating temperature (static) 40 °C Max. operating temperature (static) 40 °C Max. operating temperature (fixed) 80 °C / 90 °C @ 10000 h Operation UV resistance DIN EN ISO 4892-2 A Flame resistance UL 1581 § 1909 UL 1581 § 1100 FT2 IEC 60332-2-2 chemical resistance Good, application-related testing Oil resistance Good, application-related testing Gil resistance Good, application-related testing Rending radius (fixed) 5 x Outer diameter Bending radius (fixed) 5 x Outer diameter Flaming radius (fixed) 5 x Outer diameter Bending radius (fixed) 10 x Outer diameter Torsion speed 35 cycles/min	Material wire insulation	PP
Outer diameter tolerance core insulation ±5 % Shore hardness wire insulation 70 ± 5 Shore D Ingredient freeness wire insulation lead-free, cadmium-free, CFC-free, halogen-free, silicone-free Amount strands (wire) 42 Diameter of single wires 0,1 mm Conductor crosssection (wire) 0,34 mm² Material conductor wire Stranded copper wire, bare Conductor type (wire) strand class 6 Traversing distance (C-track) 10 m@ 25 °C horizontal Current load capacity (standard) to DIN VDE 0298-4 Current load capacity min. wire 6 A Electrical resistance line constant wire 57 Ω/km @ 20 °C Nominal voltage power AC max. 300 V Power frequency withstand voltage power (wire - wire) 2,5 kV @ 60 s Min. operating temperature (static) -40 °C Max. operating temperature (static) -25 °C Operating temperature min. (dynamic) -25 °C Operating temperature max. (dynamic) 80 °C / 90 °C @ 10000 h Operation UV resistance DIN EN ISO 4892-2 A Flame resistance Good, application-related testing Gasoline resistance Good, application-related testing Gasoline resistance Good, application-related testing DIN EN 60811-404 Bending radius (fixed) 5 × Outer diameter Dending radius (fixed) 10 × Outer diameter Dending radius (fixed) 10 × Outer diameter Dending radius (dynamic) 10 × Outer diameter	Amount wires	3
Shore hardness wire insulation 70 ± 5 Shore D Ingredient freeness wire insulation lead-free, cadmium-free, CFC-free, halogen-free, silicone-free Amount strands (wire) 42 Diameter of single wires 0,1 mm Conductor crosssection (wire) 0,34 mm² Material conductor wire Stranded copper wire, bare Conductor type (wire) strand class 6 Traversing distance (C-track) 10 m @ 25 °C horizontal Current load capacity (standard) to DIN VDE 0298-4 Current load capacity min. wire 6 A Electrical resistance line constant wire 57 Ω/km @ 20 °C Nominal voltage power AC max. 300 V Power frequency withstand voltage power (wire - wire) 2,5 kV @ 60 s Min. operating temperature (static) -40 °C Max. operating temperature (static) -40 °C Max. operating temperature (fixed) 80 °C / 90 °C @ 10000 h Operation Operating temperature max. (dynamic) 25 °C Operating temperature max. (dynamic) 80 °C / 90 °C @ 10000 h Operation UV rosistance DIN EN ISO 4892-2 A Flame resistance UL 1581 § 1100 pt 121 lES § 1100 FT2 IEC 60	Outer diameter insulation	1,25 mm
Ingredient freeness wire insulation lead-free, cadmium-free, CFC-free, halogen-free, silicone-free Amount strands (wire) 42 Diameter of single wires 0,1 mm Conductor crosssection (wire) 0,34 mm² Material conductor wire Strand class 6 Traversing distance (C-track) 10 m @ 25 °C horizontal Current load capacity (standard) to DIN VDE 0298-4 Current load capacity min. wire 6 A Electrical resistance line constant wire 57 Ω/km @ 20 °C Nominal voltage power AC max. 300 V Power frequency withstand voltage power (wire - wire) 2,5 kV @ 60 s Min. operating temperature (static) -40 °C Max. operating temperature (fixed) 80 °C / 90 °C @ 10000 h Operation Operating temperature min. (dynamic) -25 °C Operating temperature max. (dynamic) 80 °C / 90 °C @ 10000 h Operation UV resistance DIN EN ISO 4892-2 A Flame resistance Good, application-related testing Gasoline resistance Good, application-related testing Oil resistance Good, application-related testing Bending radius (fixed) 5 × Outer diameter Bending radius (fixed) 10 × Outer diameter No. of torsion cycles 2 Mio. Torsion speed 35 cycles/min	Outer diameter tolerance core insulation	± 5 %
Amount strands (wire) 42 Diameter of single wires 0,1 mm Conductor crosssection (wire) 0,34 mm² Material conductor wire Stranded copper wire, bare Conductor type (wire) strand class 6 Traversing distance (C-track) 10 m @ 25 °C horizontal Current load capacity (standard) to DIN VDE 0298-4 Current load capacity (standard) to DIN VDE 0298-4 Current load capacity min. wire 6 A Electrical resistance line constant wire 57 Ω/km @ 20 °C Nominal voltage power AC max. 300 V Power frequency withstand voltage power (wire - wire) 2,5 kV @ 60 s Min. operating temperature (static) -40 °C Max. operating temperature (fixed) 80 °C / 90 °C @ 10000 h Operation Operating temperature min. (dynamic) -25 °C Operating temperature max. (dynamic) 80 °C / 90 °C @ 10000 h Operation UV resistance DIN EN ISO 4892-2 A Flame resistance Good, application-related testing Gasoline resistance Good, application-related testing Gasoline resistance Good, application-related testing Oil resistance Good, application-related testing Bending radius (fixed) 5 x Outer diameter No. of torsion cycles 2 Min. Torsion speed 35 cycles/min	Shore hardness wire insulation	70 ± 5 Shore D
Diameter of single wires 0,1 mm Conductor crosssection (wire) 0,34 mm² Material conductor wire Stranded copper wire, bare Conductor type (wire) strand class 6 Traversing distance (C-track) 10 m @ 25 °C horizontal Current load capacity (standard) to DIN VDE 0298-4 Current load capacity min. wire 6 A Electrical resistance line constant wire 57 Ω/km @ 20 °C Nominal voltage power AC max. 300 V Power frequency withstand voltage power (wire - wire) 2.5 kV @ 60 s Min. operating temperature (static) -40 °C Max. operating temperature (fixed) 80 °C / 90 °C @ 10000 h Operation Operating temperature min. (dynamic) -25 °C Operating temperature max. (dynamic) 80 °C / 90 °C @ 10000 h Operation UV resistance UL 1581 § 1090 UL 1581 § 1100 FT2 IEC 60332-2-2 chemical resistance Good, application-related testing Gasoline resistance Good, application-related testing Bending radius (fixed) 5 × Outer diameter No. of torsion cycles 2 Mio. Torsion speed 35 cycles/min	Ingredient freeness wire insulation	lead-free, cadmium-free, CFC-free, halogen-free, silicone-free
Conductor crosssection (wire) Material conductor wire Stranded copper wire, bare Conductor type (wire) strand class 6 Traversing distance (C-track) 10 m @ 25 °C horizontal Current load capacity (standard) to DIN VDE 0298-4 Current load capacity min. wire 6 A Electrical resistance line constant wire 57 \(\textit{Z} \)/\textit{Km} \(\textit{ 00 N} \) Power frequency withstand voltage power (wire - wire) 2.5 kV @ 60 s AC withstand voltage power (wire - wire) 2.5 kV @ 60 s Min. operating temperature (fixed) 80 °C / 90 °C @ 10000 h Operation Operating temperature max. (dynamic) 40 °C Operating temperature max. (dynamic) VV resistance DIN EN ISO 4892-2 A Flame resistance UL 1581 § 1090 UL 1581 § 1100 FT2 IEC 60332-2-2 chemical resistance Good, application-related testing Gasoline resistance Good, application-related testing Bending radius (fixed) 5 x Outer diameter Bending radius (fixed) 5 x Outer diameter Bending radius (fixed) 5 x Outer diameter Bending radius (fynamic) 10 x Outer diameter No. of torsion cycles 2 Mio. Torsion speed	Amount strands (wire)	42
Material conductor wire Stranded copper wire, bare Conductor type (wire) strand class 6 Traversing distance (C-track) 10 m @ 25 °C horizontal Current load capacity (standard) to DIN VDE 0298-4 Current load capacity min. wire 6 A Electrical resistance line constant wire 57 Ω/km @ 20 °C Nominal voltage power AC max. 300 V Power frequency withstand voltage power (wire - jacket) 2,5 kV @ 60 s AC withstand voltage power (wire - wire) 2,5 kV @ 60 s Min. operating temperature (static) -40 °C Max. operating temperature (fixed) 80 °C / 90 °C @ 10000 h Operation Operating temperature min. (dynamic) -25 °C Operating temperature max. (dynamic) 80 °C / 90 °C @ 10000 h Operation UV resistance DIN EN ISO 4892-2 A Flame resistance UL 1581 § 1090 UL 1581 § 1100 FT2 IEC 60332-2-2 chemical resistance Good, application-related testing Gasoline resistance Good, application-related testing Oil resistance Good, application-related testing DIN EN 60811-404 Bending radius (fixed) 5 × Outer diameter No. of torsion cycles 2 Mio. Torsion speed 35 cycles/min	Diameter of single wires	0,1 mm
Conductor type (wire) strand class 6 Traversing distance (C-track) 10 m @ 25 °C horizontal Current load capacity (standard) to DIN VDE 0298-4 Current load capacity min. wire 6 A Electrical resistance line constant wire 57 \(\Omega / \text{km} \) @ 20 °C Nominal voltage power AC max. 300 V Power frequency withstand voltage power (wire - wire) 2,5 kV @ 60 s AC withstand voltage power (wire - wire) 2,5 kV @ 60 s Min. operating temperature (static) -40 °C Max. operating temperature (fixed) 80 °C / 90 °C @ 10000 h Operation Operating temperature min. (dynamic) -25 °C Operating temperature max. (dynamic) 80 °C / 90 °C @ 10000 h Operation UV resistance DIN EN ISO 4892-2 A Flame resistance UL 1581 § 1100 FT2 IEC 60332-2-2 chemical resistance Good, application-related testing Gasoline resistance Good, application-related testing Gasoline resistance Good, application-related testing DIN EN 60811-404 Bending radius (fixed) 5 x Outer diameter Bending radius (dynamic) 10 x Outer diameter No. of torsion cycles 2 Mio. Torsion speed	Conductor crosssection (wire)	0,34 mm ²
Traversing distance (C-track) 10 m @ 25 °C horizontal Current load capacity (standard) to DIN VDE 0298-4 Current load capacity min. wire 6 A Electrical resistance line constant wire 57 Ω/km @ 20 °C Nominal voltage power AC max. 300 V Power frequency withstand voltage power (wire - wire) 2.5 kV @ 60 s AC withstand voltage power (wire - wire) 2.5 kV @ 60 s Min. operating temperature (static) 40 °C Max. operating temperature (fixed) 80 °C / 90 °C @ 10000 h Operation Operating temperature max. (dynamic) 40 °C © 10000 h Operation UV resistance DIN EN ISO 4892-2 A Flame resistance UL 1581 § 1090 UL 1581 § 1100 FT2 IEC 60332-2-2 chemical resistance Good, application-related testing Gasoline resistance Good, application-related testing Oil resistance Good, application-related testing Oil resistance Bending radius (fixed) 5 x Outer diameter No. of torsion speed 35 cycles/min	Material conductor wire	Stranded copper wire, bare
Current load capacity (standard) to DIN VDE 0298-4 Current load capacity min. wire 6 A Electrical resistance line constant wire 57 Ω/km @ 20 °C Nominal voltage power AC max. 300 V Power frequency withstand voltage power (wire - wire) 2,5 kV @ 60 s AC withstand voltage power (wire - wire) 2,5 kV @ 60 s Min. operating temperature (static) -40 °C Max. operating temperature (fixed) 80 °C / 90 °C @ 10000 h Operation Operating temperature min. (dynamic) -25 °C Operating temperature max. (dynamic) 80 °C / 90 °C @ 10000 h Operation UV resistance DIN EN ISO 4892-2 A Flame resistance UL 1581 § 1090 UL 1581 § 1100 FT2 IEC 60332-2-2 chemical resistance Good, application-related testing Gasoline resistance Good, application-related testing Oil resistance Good, application-related testing DIN EN 60811-404 Bending radius (fixed) 5 x Outer diameter Bending radius (dynamic) 10 x Outer diameter No. of torsion speed 35 cycles/min	Conductor type (wire)	strand class 6
Current load capacity min. wire 6 A Electrical resistance line constant wire 57 \(\Omega r \) \(\omega c \) \(\omega c \) Nominal voltage power AC max. 300 V Power frequency withstand voltage power (wire - wire) 2,5 kV \(\omega c \) \(\omega c \) AC withstand voltage power (wire - wire) 2,5 kV \(\omega c \) \(\omega c \) Min. operating temperature (static) -40 °C Max. operating temperature (fixed) 80 °C / 90 °C \(\omega c \) 10000 h Operation Operating temperature min. (dynamic) -25 °C Operating temperature max. (dynamic) 80 °C / 90 °C \(\omega c \) 10000 h Operation UIV resistance DIN EN ISO 4892-2 A Flame resistance UL 1581 \(\omega c \) 1000 UL 1581 \(\omega c \) 1000 FT2 IEC 60332-2-2 chemical resistance Good, application-related testing Gasoline resistance Good, application-related testing Oil resistance Good, application-related testing DIN EN 60811-404 Bending radius (fixed) 5 x Outer diameter Bending radius (dynamic) 10 x Outer diameter Bending radius (dynamic) 10 x Outer diameter No. of torsion cycles 2 Mio. Torsion speed	Traversing distance (C-track)	10 m @ 25 °C horizontal
Electrical resistance line constant wire 57 Ω/km @ 20 °C Nominal voltage power AC max. 300 V Power frequency withstand voltage power (wire - jacket) 2.5 kV @ 60 s AC withstand voltage power (wire - wire) 2.5 kV @ 60 s Min. operating temperature (static) -40 °C Max. operating temperature (fixed) 80 °C / 90 °C @ 10000 h Operation Operating temperature min. (dynamic) -25 °C Operating temperature max. (dynamic) 80 °C / 90 °C @ 10000 h Operation UV resistance DIN EN ISO 4892-2 A Flame resistance UL 1581 § 1090 UL 1581 § 1100 FT2 IEC 60332-2-2 chemical resistance Good, application-related testing Gasoline resistance Good, application-related testing Oil resistance Good, application-related testing DIN EN 60811-404 Bending radius (fixed) 5 x Outer diameter Bending radius (dynamic) 10 x Outer diameter No. of torsion cycles 2 Mio. Torsion speed 35 cycles/min	Current load capacity (standard)	to DIN VDE 0298-4
Nominal voltage power AC max. 300 V Power frequency withstand voltage power (wire - jacket) AC withstand voltage power (wire - wire) 2,5 kV @ 60 s Min. operating temperature (static) 40 °C Max. operating temperature (fixed) 80 °C / 90 °C @ 10000 h Operation Operating temperature min. (dynamic) -25 °C Operating temperature max. (dynamic) 80 °C / 90 °C @ 10000 h Operation UV resistance DIN EN ISO 4892-2 A Flame resistance UL 1581 § 1090 UL 1581 § 1100 FT2 IEC 60332-2-2 chemical resistance Good, application-related testing Gasoline resistance Good, application-related testing Oil resistance Good, application-related testing DIN EN 60811-404 Bending radius (fixed) 5 x Outer diameter Bending radius (dynamic) 10 x Outer diameter No. of torsion cycles 2 Mio. Torsion speed	Current load capacity min. wire	6 A
Power frequency withstand voltage power (wire - jacket) AC withstand voltage power (wire - wire) 2,5 kV @ 60 s Min. operating temperature (static) 40 °C Max. operating temperature (fixed) 80 °C / 90 °C @ 10000 h Operation Operating temperature min. (dynamic) -25 °C Operating temperature max. (dynamic) 80 °C / 90 °C @ 10000 h Operation UV resistance DIN EN ISO 4892-2 A Flame resistance UL 1581 § 1090 UL 1581 § 1100 FT2 IEC 60332-2-2 chemical resistance Good, application-related testing Gasoline resistance Good, application-related testing Oil resistance Good, application-related testing DIN EN 60811-404 Bending radius (fixed) 5 x Outer diameter Bending radius (dynamic) 10 x Outer diameter No. of torsion cycles 2 Mio. Torsion speed	Electrical resistance line constant wire	57 Ω/km @ 20 °C
(wire - jacket) AC withstand voltage power (wire - wire) AC withstand voltage power (wire - wire) Min. operating temperature (static) Max. operating temperature (fixed) Operating temperature min. (dynamic) Operating temperature min. (dynamic) Operating temperature max. (dynamic) UV resistance DIN EN ISO 4892-2 A Flame resistance UL 1581 § 1090 UL 1581 § 1100 FT2 IEC 60332-2-2 Chemical resistance Good, application-related testing Gasoline resistance Good, application-related testing Oil resistance Good, application-related testing DIN EN 60811-404 Bending radius (fixed) 5 x Outer diameter Bending radius (dynamic) 10 x Outer diameter No. of torsion cycles 2 Mio. Torsion speed	Nominal voltage power AC max.	300 V
Min. operating temperature (static) Max. operating temperature (fixed) Operating temperature min. (dynamic) Operating temperature min. (dynamic) Operating temperature max. (dynamic) Operating temperature max. (dynamic) Operating temperature max. (dynamic) Operating temperature max. (dynamic) Oil NEN ISO 4892-2 A Flame resistance UL 1581 § 1090 UL 1581 § 1100 FT2 IEC 60332-2-2 chemical resistance Good, application-related testing Gasoline resistance Good, application-related testing Oil resistance Good, application-related testing DIN EN 60811-404 Bending radius (fixed) 5 x Outer diameter Bending radius (dynamic) 10 x Outer diameter No. of torsion cycles 2 Mio. Torsion speed 35 cycles/min		2,5 kV @ 60 s
Max. operating temperature (fixed) 80 °C / 90 °C @ 10000 h Operation Operating temperature min. (dynamic) -25 °C Operating temperature max. (dynamic) 80 °C / 90 °C @ 10000 h Operation UV resistance DIN EN ISO 4892-2 A Flame resistance UL 1581 § 1090 UL 1581 § 1100 FT2 IEC 60332-2-2 chemical resistance Good, application-related testing Gasoline resistance Good, application-related testing Oil resistance Good, application-related testing DIN EN 60811-404 Bending radius (fixed) 5 x Outer diameter Bending radius (dynamic) 10 x Outer diameter No. of torsion cycles 2 Mio. Torsion speed 35 cycles/min	AC withstand voltage power (wire - wire)	2,5 kV @ 60 s
Operating temperature min. (dynamic) Operating temperature max. (dynamic) 80 °C / 90 °C @ 10000 h Operation UV resistance DIN EN ISO 4892-2 A Flame resistance UL 1581 § 1090 UL 1581 § 1100 FT2 IEC 60332-2-2 chemical resistance Good, application-related testing Gasoline resistance Good, application-related testing Oil resistance Good, application-related testing DIN EN 60811-404 Bending radius (fixed) 5 x Outer diameter Bending radius (dynamic) 10 x Outer diameter No. of torsion cycles 2 Mio. Torsion speed 35 cycles/min	Min. operating temperature (static)	
Operating temperature max. (dynamic) 80 °C / 90 °C @ 10000 h Operation UV resistance DIN EN ISO 4892-2 A Flame resistance UL 1581 § 1090 UL 1581 § 1100 FT2 IEC 60332-2-2 chemical resistance Good, application-related testing Gasoline resistance Good, application-related testing Oil resistance Good, application-related testing DIN EN 60811-404 Bending radius (fixed) 5 x Outer diameter Bending radius (dynamic) 10 x Outer diameter No. of torsion cycles 2 Mio. Torsion speed 35 cycles/min	Max. operating temperature (fixed)	80 °C / 90 °C @ 10000 h Operation
UV resistance DIN EN ISO 4892-2 A Flame resistance UL 1581 § 1090 UL 1581 § 1100 FT2 IEC 60332-2-2 chemical resistance Good, application-related testing Gasoline resistance Good, application-related testing Oil resistance Good, application-related testing DIN EN 60811-404 Bending radius (fixed) 5 x Outer diameter Bending radius (dynamic) 10 x Outer diameter No. of torsion cycles 2 Mio. Torsion speed 35 cycles/min	Operating temperature min. (dynamic)	-25 °C
Flame resistance UL 1581 § 1090 UL 1581 § 1100 FT2 IEC 60332-2-2 chemical resistance Good, application-related testing Gasoline resistance Good, application-related testing Oil resistance Good, application-related testing DIN EN 60811-404 Bending radius (fixed) 5 x Outer diameter Bending radius (dynamic) 10 x Outer diameter No. of torsion cycles 2 Mio. Torsion speed 35 cycles/min		80 °C / 90 °C @ 10000 h Operation
chemical resistance Good, application-related testing Gasoline resistance Good, application-related testing Oil resistance Good, application-related testing DIN EN 60811-404 Bending radius (fixed) 5 x Outer diameter Bending radius (dynamic) 10 x Outer diameter No. of torsion cycles 2 Mio. Torsion speed 35 cycles/min		
Gasoline resistance Good, application-related testing Oil resistance Good, application-related testing DIN EN 60811-404 Bending radius (fixed) 5 x Outer diameter Bending radius (dynamic) 10 x Outer diameter No. of torsion cycles 2 Mio. Torsion speed 35 cycles/min	Flame resistance	
Oil resistance Good, application-related testing DIN EN 60811-404 Bending radius (fixed) 5 x Outer diameter Bending radius (dynamic) 10 x Outer diameter No. of torsion cycles 2 Mio. Torsion speed 35 cycles/min	chemical resistance	Good, application-related testing
Bending radius (fixed) 5 x Outer diameter Bending radius (dynamic) 10 x Outer diameter No. of torsion cycles 2 Mio. Torsion speed 35 cycles/min		-
Bending radius (dynamic) 10 x Outer diameter No. of torsion cycles 2 Mio. Torsion speed 35 cycles/min		Good, application-related testing DIN EN 60811-404
No. of torsion cycles 2 Mio. Torsion speed 35 cycles/min		5 x Outer diameter
Torsion speed 35 cycles/min		10 x Outer diameter
		2 Mio.
Torsion stress ± 180 °/m		
	Torsion stress	± 180 °/m