

M12 female 0° A-cod. with cable

PUR 4x0.34 ye UL/CSA 20m


⚠ NOTICE ⚠ PRODUCT IS DISCONTINUED. PLEASE HAVE A LOOK AT THE ALTERNATIVE PRODUCTS.

Female straight M12, 4-pole with cable sleeves Plastic bousings with

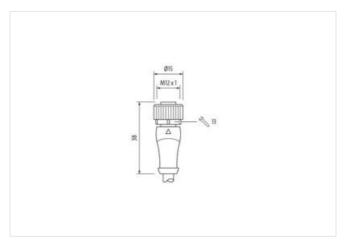
Plastic housings with good resistance against chemicals and oils.

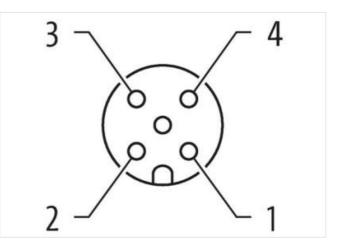
The resistance to aggressive media should be individually tested for your application. Further details on request. Further cable lengths on request.

Link to Product









Product may differ from Image



Cable length

20 m

The information in this Product-PDF has been compiled with the utmost care. Liability for the correctness completeness and topicality of the information is restricted to gross negligence. Version: 2024-04-25

Murrelektronik bv | Noorderlaan 147-b9 | B-2030 Antwerpen | Fon +32 (0)380 868 81 | Fax | shop@murrelektronik.be | shop.murrelektronik.be



Side 1

Side 1	
Tightening torque	0,6 Nm
Mounting method	inserted, screwed
Family construction form	M12
Thread	M12 x 1
suitable for corrugated tube (internal Ø)	10 mm
Coding	A
Material	PUR
Width across flats	SW13
Degree of protection (EN IEC 60529)	IP65, IP66K, IP67
Commercial data	
ECLASS-6.0	27279218
ECLASS-6.1	27279218
ECLASS-7.0	27279218
ECLASS-8.0	27279218
ECLASS-9.0	27060311
ECLASS-10.1	27060311
ECLASS-11.1	27060311
ECLASS-12.0	27060311
ETIM-5.0	EC001855
customs tariff number	85444290
GTIN	4048879213196
Packaging unit	1
Electrical data Supply	
Operating voltage AC max.	250 V
Operating voltage DC max.	250 V
Operating voltage AC (UL-listed)	30 V
Operating voltage DC (UL-listed)	30 V
Current operating per contact max.	4 A
Installation Connection	
Mounting set	M12 x 1
-	
Device protection Electrical	
Additional condition protection degree	inserted, screwed
Pollution Degree	3
Rated surge voltage	2,5 kV
Material group (IEC 60664-1)	
Mechanical data Material data	
Coating locking	Nickeled
Coating of fitting	nickel plated
Locking material	Zinc die-casting
Material screw connection	Zinc die-casting
Mechanical data Mounting data	
Mounting method	inserted, screwed, Shaking protection
Environmental characteristics Climatic	
Operating temperature min.	-25 °C
Operating temperature max.	85 °C
Additional condition temperature range	depending on cable quality
Conformity	
Product standard	DIN EN 61076-2-101 (M12)
Installation Cable	

The information in this Product-PDF has been compiled with the utmost care. Liability for the correctness completeness and topicality of the information is restricted to gross negligence. Version: 2024-04-25

Murrelektronik bv | Noorderlaan 147-b9 | B-2030 Antwerpen | Fon +32 (0)380 868 81 | Fax | shop@murrelektronik.be | shop.murrelektronik.be



Jacket ColorblueAmount stranding1Stranding3 wires twistedAmount stranding (type 2)1Stranding (type 2)9 wires around Stranding combination twistedBandingFleecewire arrangementgray-pink, violet, red-blue, brown, red, gray, black, yellow, pink, green, white, blueNo. of bending cycles (C-track)4 Mio. @ 25 °CCable weigth44 g/mMaterial jacketTPE-SShore hardness jacket47 ± 5 Shore D
Stranding3 wires twistedAmount stranding (type 2)1Stranding (type 2)9 wires around Stranding combination twistedBandingFleecewire arrangementgray-pink, violet, red-blue, brown, red, gray, black, yellow, pink, green, white, blueNo. of bending cycles (C-track)4 Mio. @ 25 °CCable weigth44 g/mMaterial jacketTPE-S
Amount stranding (type 2)1Stranding (type 2)9 wires around Stranding combination twistedBandingFleecewire arrangementgray-pink, violet, red-blue, brown, red, gray, black, yellow, pink, green, white, blueNo. of bending cycles (C-track)4 Mio. @ 25 °CCable weigth44 g/mMaterial jacketTPE-S
Stranding (type 2)9 wires around Stranding combination twistedBandingFleecewire arrangementgray-pink, violet, red-blue, brown, red, gray, black, yellow, pink, green, white, blueNo. of bending cycles (C-track)4 Mio. @ 25 °CCable weigth44 g/mMaterial jacketTPE-S
BandingFleecewire arrangementgray-pink, violet, red-blue, brown, red, gray, black, yellow, pink, green, white, blueNo. of bending cycles (C-track)4 Mio. @ 25 °CCable weigth44 g/mMaterial jacketTPE-S
wire arrangement gray-pink, violet, red-blue, brown, red, gray, black, yellow, pink, green, white, blue No. of bending cycles (C-track) 4 Mio. @ 25 °C Cable weigth 44 g/m Material jacket TPE-S
No. of bending cycles (C-track)4 Mio. @ 25 °CCable weigth44 g/mMaterial jacketTPE-S
Cable weigth 44 g/m Material jacket TPE-S
Material jacket TPE-S
,
Shore hardness jacket 47 ± 5 Shore D
Freedom from ingredients (jacket) lead-free, cadmium-free, CFC-free, halogen-free, silicone-free
Outer-diameter (jacket) 6 mm
Tolerance outer diameter (sheath) ± 5 %
Material wire insulation PP
Amount wires 12
Outer diameter insulation 1 mm
Outer diameter tolerance core insulation ± 5 %
Shore hardness wire insulation 64 ± 3 Shore D
Ingredient freeness wire insulation lead-free, cadmium-free, CFC-free, halogen-free, silicone-free
Amount strands (wire) 18
Diameter of single wires 0,1 mm
Conductor crosssection (wire) 0,14 mm ²
Material conductor wire Stranded copper wire, bare
Conductor type (wire) strand class 6
Traversing distance (C-track) 10 m @ 25 °C horizontal
Current load capacity (standard) to DIN VDE 0298-4
Current load capacity min. wire 2 A
Electrical resistance line constant wire 139 Ω/km @ 20 °C
Nominal voltage power AC max. 300 V
AC withstand voltage power (wire - wire) 3 kV @ 60 s
Min. operating temperature (static) -40 °C
Max. operating temperature (fixed) 105 °C
Operating temperature min. (dynamic) -25 °C
Operating temperature max. (dynamic) 105 °C
Flame resistance IEC 60332-2-2 UL 1581 § 1090 UL 1581 § 1100 FT2
chemical resistance Good, application-related testing
Gasoline resistance Good, application-related testing
Oil resistance Good, application-related testing DIN EN 60811-404
Bending radius (fixed) 5 x Outer diameter
Bending radius (dynamic) 10 x Outer diameter
No. of torsion cycles 2 Mio.
Torsion speed 35 cycles/min
Torsion stress ± 180 °/m

The information in this Product-PDF has been compiled with the utmost care. Liability for the correctness completeness and topicality of the information is restricted to gross negligence. Version: 2024-04-25

Murrelektronik bv | Noorderlaan 147-b9 | B-2030 Antwerpen | Fon +32 (0)380 868 81 | Fax | shop@murrelektronik.be | shop.murrelektronik.be