

## M12 female 90° A-cod. with cable LED

PUR 4x0.34 gy UL/CSA+drag ch. 5m

Female 90° M12, 4-pole 3× LED (PNP)

Art-No. 7005 - M12 Lite - (plastic hexagonal screw) on request

Plastic housings with good resistance against chemicals and oils.

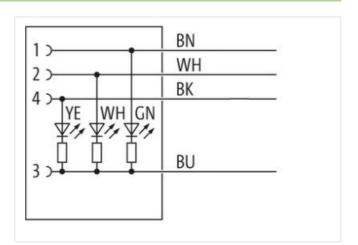
The resistance to aggressive media should be individually tested for your application. Further details on request.

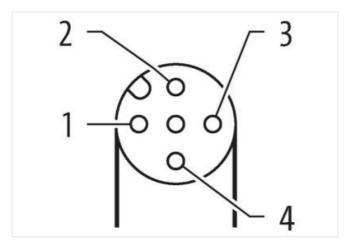
Further cable lengths on request.

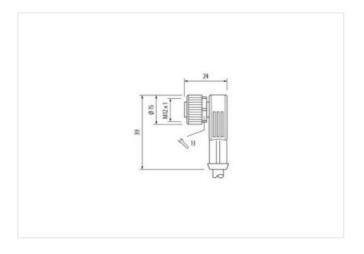
## **Link to Product**

## Illustration









Product may differ from Image











Cable length

5 m

Side 1

Tightening torque

0,6 Nm

The information in this Product-PDF has been compiled with the utmost care.

Liability for the correctness completeness and topicality of the information is restricted to gross negligence. Version: 2024-05-17



stay connected

Mounting method	inserted, screwed
Family construction form	M12
Thread	M12 x 1
suitable for corrugated tube (internal Ø)	10 mm
Coding	A
Material	PUR
Width across flats	SW13
Degree of protection (EN IEC 60529)	IP65, IP66K, IP67
Commercial data	
ECLASS-6.0	27279218
ECLASS-6.1	27279218
ECLASS-7.0	27279218
ECLASS-8.0	27279218
ECLASS-9.0	27060311
ECLASS-10.1	27060311
ECLASS-11.1	27060311
ECLASS-12.0	27060311
ETIM-5.0	EC001855
customs tariff number	85444290
GTIN	4048879202961
Packaging unit	1
Electrical data   Supply	
Operating voltage DC	24 V
Operating voltage DC min.	18 V
Operating voltage DC max.	30 V
Operating voltage DC max. (UL-listed)	30 V
Current operating per contact max.	4 A
	4 A
Diagnostics	
Status indication LED	green, white, yellow
Installation   Connection	
Mounting set	M12 x 1
Device protection   Electrical	
Device protection   Electrical Additional condition protection degree	inserted, screwed
	inserted, screwed 3
Additional condition protection degree	·
Additional condition protection degree Pollution Degree	3
Additional condition protection degree  Pollution Degree  Rated surge voltage	3
Additional condition protection degree Pollution Degree Rated surge voltage Material group (IEC 60664-1)	3
Additional condition protection degree  Pollution Degree  Rated surge voltage  Material group (IEC 60664-1)  Mechanical data   Material data	3 0,8 kV I
Additional condition protection degree  Pollution Degree  Rated surge voltage  Material group (IEC 60664-1)  Mechanical data   Material data  Coating locking	3 0,8 kV I Nickeled
Additional condition protection degree  Pollution Degree  Rated surge voltage  Material group (IEC 60664-1)  Mechanical data   Material data  Coating locking  Coating of fitting	3 0,8 kV I Nickeled nickel plated
Additional condition protection degree  Pollution Degree  Rated surge voltage  Material group (IEC 60664-1)  Mechanical data   Material data  Coating locking  Coating of fitting  Locking material	3 0,8 kV I Nickeled nickel plated Zinc die-casting
Additional condition protection degree  Pollution Degree  Rated surge voltage  Material group (IEC 60664-1)  Mechanical data   Material data  Coating locking  Coating of fitting  Locking material  Material screw connection	3 0,8 kV I Nickeled nickel plated Zinc die-casting
Additional condition protection degree  Pollution Degree  Rated surge voltage  Material group (IEC 60664-1)  Mechanical data   Material data  Coating locking  Coating of fitting  Locking material  Material screw connection  Mechanical data   Mounting data	3 0,8 kV 1 Nickeled nickel plated Zinc die-casting Zinc die-casting inserted, screwed, Shaking protection
Additional condition protection degree  Pollution Degree  Rated surge voltage  Material group (IEC 60664-1)  Mechanical data   Material data  Coating locking  Coating of fitting  Locking material  Material screw connection  Mechanical data   Mounting data  Mounting method	3 0,8 kV 1 Nickeled nickel plated Zinc die-casting Zinc die-casting inserted, screwed, Shaking protection
Additional condition protection degree  Pollution Degree  Rated surge voltage  Material group (IEC 60664-1)  Mechanical data   Material data  Coating locking  Coating of fitting  Locking material  Material screw connection  Mechanical data   Mounting data  Mounting method  Environmental characteristics   Climatic  Operating temperature min.	3 0,8 kV I Nickeled nickel plated Zinc die-casting Zinc die-casting inserted, screwed, Shaking protection
Additional condition protection degree  Pollution Degree  Rated surge voltage  Material group (IEC 60664-1)  Mechanical data   Material data  Coating locking  Coating of fitting  Locking material  Material screw connection  Mechanical data   Mounting data  Mounting method  Environmental characteristics   Climatic	3 0,8 kV I Nickeled nickel plated Zinc die-casting Zinc die-casting inserted, screwed, Shaking protection
Additional condition protection degree  Pollution Degree  Rated surge voltage  Material group (IEC 60664-1)  Mechanical data   Material data  Coating locking  Coating of fitting  Locking material  Material screw connection  Mechanical data   Mounting data  Mounting method  Environmental characteristics   Climatic  Operating temperature min.  Operating temperature max.  Additional condition temperature range	3 0,8 kV 1 Nickeled nickel plated Zinc die-casting Zinc die-casting inserted, screwed, Shaking protection  -25 °C 85 °C
Additional condition protection degree Pollution Degree Rated surge voltage Material group (IEC 60664-1)  Mechanical data   Material data Coating locking Coating of fitting Locking material Material screw connection  Mechanical data   Mounting data Mounting method Environmental characteristics   Climatic Operating temperature min. Operating temperature max. Additional condition temperature range Important installation notes	3 0,8 kV 1 Nickeled nickel plated Zinc die-casting Zinc die-casting inserted, screwed, Shaking protection -25 °C 85 °C depending on cable quality
Additional condition protection degree  Pollution Degree  Rated surge voltage  Material group (IEC 60664-1)  Mechanical data   Material data  Coating locking  Coating of fitting  Locking material  Material screw connection  Mechanical data   Mounting data  Mounting method  Environmental characteristics   Climatic  Operating temperature min.  Operating temperature max.  Additional condition temperature range	3 0,8 kV 1 Nickeled nickel plated Zinc die-casting Zinc die-casting inserted, screwed, Shaking protection  -25 °C 85 °C

The information in this Product-PDF has been compiled with the utmost care. Liability for the correctness completeness and topicality of the information is restricted to gross negligence. Version: 2024-05-17



stay connected

Conformity	
Product standard	DIN EN 61076-2-101 (M12)
Installation   Cable	
Cable identification	234
	3
Cable Type	· ·
Jacket Color	gray
Type of Certificate	cURus
Amount stranding	1
Stranding	4 wires twisted
wire arrangement	brown, black, blue, white
Cable weigth	36,3 g/m
Material jacket	PUR
Shore hardness jacket	90 ± 5 Shore A
Freedom from ingredients (jacket)	lead-free, cadmium-free, CFC-free, halogen-free, silicone-free
Outer-diameter (jacket)	4,5 mm
Tolerance outer diameter (sheath)	± 5 %
Material wire insulation	PP
Amount wires	4
Outer diameter insulation	1,25 mm
Outer diameter tolerance core insulation	± 5 %
Shore hardness wire insulation	70 ± 5 Shore D
Ingredient freeness wire insulation	lead-free, cadmium-free, CFC-free, halogen-free, silicone-free
Amount strands (wire)	42
Diameter of single wires	0,1 mm
Conductor crosssection (wire)	0,34 mm <sup>2</sup>
Material conductor wire	Stranded copper wire, bare
Conductor type (wire)	strand class 6
Traversing distance (C-track)	10 m @ 25 °C   horizontal
Nominal voltage AC max.	300 V
Current load capacity (standard)	to DIN VDE 0298-4
Current load capacity min. wire	4,8 A
Electrical resistance line constant wire	57 Ω/km @ 20 °C
AC withstand voltage (wire - wire)	2,5 kV @ 60 s
Power frequency withstand voltage (wire - jacket)	2,5 kV @ 60 s
Min. operating temperature (static)	-40 °C
Max. operating temperature (fixed)	80 °C / 90 °C @ 10000 h Operation
Operating temperature min. (dynamic)	-25 °C
Operating temperature max. (dynamic)	80 °C / 90 °C @ 10000 h Operation
Flame resistance	IEC 60332-2-2   UL 1581 § 1090   UL 1581 § 1100 FT2
chemical resistance	Good, application-related testing
Gasoline resistance	Good, application-related testing
Oil resistance	Good, application-related testing   DIN EN 60811-404
	5 x Outer diameter
Bending radius (fixed)	
Bending radius (fixed)  Bending radius (dynamic)	10 x Outer diameter
Bending radius (dynamic)	10 x Outer diameter  10 Mio. @ 25 °C
Bending radius (dynamic) Travel speed (C-track)	10 Mio. @ 25 °C
Bending radius (dynamic)  Travel speed (C-track)  No. of torsion cycles	10 Mio. @ 25 °C 2 Mio.
Bending radius (dynamic) Travel speed (C-track)	10 Mio. @ 25 °C