


M12 female 90° A-cod. with cable shielded

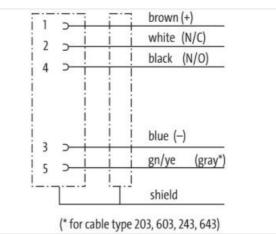
PUR 5x0.34 shielded gy UL/CSA+drag ch. 5m

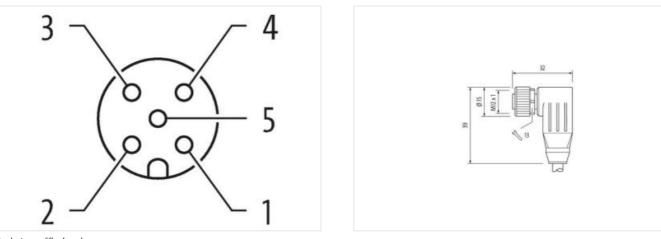
Female 90° M12, 5-pole shielded with cable sleeves Plastic housings with good resistance against chemicals and oils. The resistance to aggressive media should be individually tested for your application. Further details on request. Further cable lengths on request.

Link to Product

Illustration







Product may differ from Image



Cable length

Side 1

Tightening torque

The information in this Product-PDF has been compiled with the utmost care. Liability for the correctness completeness and topicality of the information is restricted to gross negligence. Version: 2024-04-17

5 m

0,6 Nm



P67
P67
04
wed
ng

The information in this Product-PDF has been compiled with the utmost care. Liability for the correctness completeness and topicality of the information is restricted to gross negligence. Version: 2024-04-17



Mounting method inserted, screwed, Shaking protection Environmental characteristics | Climatic Operating temperature min. -25 °C Operating temperature max. 85 °C Additional condition temperature range depending on cable quality Conformity Product standard DIN EN 61076-2-101 (M12) Installation | Cable Cable identification 243 Cable Type 3 Jacket Color arav Type of Certificate cURus Amount stranding Stranding 5 wires around Core filler twisted Cable shielding (type) copper braid, tinned Cable shielding (coverage) 80 % Banding Fleece, Foil Filler yes wire arrangement brown, black, blue, white, gray No. of bending cycles (C-track) 5 Mio. @ 25 °C Cable weigth 57,2 g/m PUR Material jacket Shore hardness jacket 90 ± 5 Shore A lead-free, cadmium-free, CFC-free, halogen-free, silicone-free Freedom from ingredients (jacket) Outer-diameter (jacket) 5,6 mm Tolerance outer diameter (sheath) ±5% Material wire insulation PP Amount wires 5 Outer diameter insulation 1,25 mm Outer diameter tolerance core insulation ±5% Shore hardness wire insulation 70 ± 5 Shore D Ingredient freeness wire insulation lead-free, cadmium-free, CFC-free, halogen-free, silicone-free 42 Amount strands (wire) Diameter of single wires 0,1 mm Conductor crosssection (wire) 0.34 mm² Material conductor wire Stranded copper wire, bare Conductor type (wire) strand class 6 Traversing distance (C-track) 5 m @ 25 °C | horizontal Current load capacity (standard) to DIN VDE 0298-4 Current load capacity min. wire 45A Electrical resistance line constant wire 57 Ω/km @ 20 °C Nominal voltage power AC max. 300 V AC withstand voltage power (wire - shield) 2 kV @ 60 s Power frequency withstand voltage power 2 kV @ 60 s (wire - jacket) AC withstand voltage power (wire - wire) 2 kV @ 60 s Min. operating temperature (static) -40 °C Max. operating temperature (fixed) 80 °C / 90 °C @ 10000 h Operation Operating temperature min. (dynamic) -25 °C Operating temperature max. (dynamic) 80 °C / 90 °C @ 10000 h Operation Flame resistance IEC 60332-2-2 | UL 1581 § 1100 FT2 | UL 1581 § 1090 chemical resistance Good, application-related testing Gasoline resistance Good, application-related testing

The information in this Product-PDF has been compiled with the utmost care.

Liability for the correctness completeness and topicality of the information is restricted to gross negligence. Version: 2024-04-17



Oil resistance	Good, application-related testing DIN EN 60811-404
Bending radius (fixed)	5 x Outer diameter
Bending radius (dynamic)	10 x Outer diameter
No. of torsion cycles	2 Mio.
Torsion speed	35 cycles/min
Torsion stress	± 30 °/m

The information in this Product-PDF has been compiled with the utmost care. Liability for the correctness completeness and topicality of the information is restricted to gross negligence. Version: 2024-04-17