

## M12 male 0° B-cod. with cable shielded

PUR 1x2xAWG24 shielded vt UL/CSA+drag ch. 4m

**PROFIBUS** 

Male straight

M12, 2-pole

B-coded


shielded

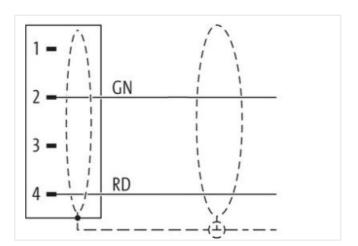
Plastic housings with good resistance against chemicals and oils.

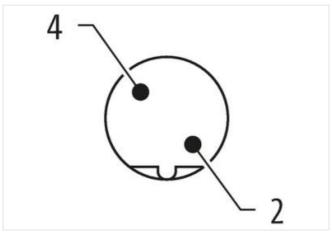
The resistance to aggressive media should be individually tested for your application. Further details on request. Further cable lengths on request.

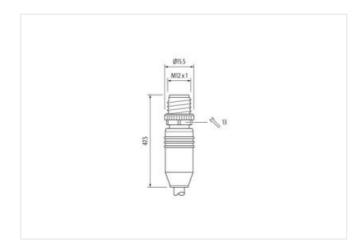
## **Link to Product**

## Illustration









Product may differ from Image













Cable length

4 m

Side 1



stay	conr	nected	1
------	------	--------	---

Tightening torque	0,6 Nm
Mounting method	inserted, screwed
Family construction form	M12
Thread	M12 x 1
Coding	В
Material	PUR
Width across flats	SW13
Degree of protection (EN IEC 60529)	IP65, IP66K, IP67
Side 2	
Stripping length (jacket)	20 mm
Commercial data	
ECLASS-6.0	27061801
ECLASS-6.1	27060307
ECLASS-7.0	27060307
ECLASS-8.0	27060307
ECLASS-9.0	27060307
ECLASS-10.1	27060307
ECLASS-11.1	27060307
ECLASS-12.0	27060307
ETIM-5.0	EC001855
customs tariff number	85444290
GTIN	4048879373074
Packaging unit	1
Electrical data   Supply	
Operating voltage AC max.	60 V
Operating voltage DC max.	60 V
Operating voltage AC (UL-listed)	30 V
Operating voltage DC (UL-listed)	30 V
Current operating per contact max.	4 A
Installation   Connection	
Stripping length (jacket)	20 mm
Mounting set	M12 x 1
Device protection   Electrical	
Additional condition protection degree	inserted, screwed
Pollution Degree	3
Rated surge voltage	1,5 kV
Material group (IEC 60664-1)	
Mechanical data	
Contour for corrugated hose	without
Mechanical data   Material data	····
Coating locking	Nickeled
Coating of fitting	nickel plated
Locking material	Zinc die-casting
Material screw connection	Zinc die-casting
Mechanical data   Mounting data	
Mounting method	inserted, screwed, Shaking protection
Environmental characteristics   Climatic	
Operating temperature min.	-25 °C
Operating temperature max.	85 °C
Additional condition temperature range	depending on cable quality
, 3-	



stay connected

Important installation notes		
Note on strain relief	Protect the connectors by suitable measures from mechanical loads, e.g. by the usage of cable ties.	
Note on bending radius	<b>Attention:</b> Observe the permissible bending radii when laying cables, as the IP protection class can be endangered by excessive bending forces.	
Conformity		
Product standard	DIN EN 61076-2-101 (M12)	
Installation   Cable	•44	
Cable identification	841	
Jacket Color	violet	
Type of Certificate	cURus	
Amount stranding	1	
Stranding	2 wires with 2 Filler twisted	
Cable shielding (type)	copper braid, tinned	
Cable shielding (coverage)	85 %	
Banding	Fleece, Foil	
Filler	yes	
wire arrangement	red, green	
Traversing distance (C-track)	5 m @ 25 °C   horizontal	
Cable weigth	70,4 g/m	
Material jacket	PUR	
Shore hardness jacket	87 ± 3 Shore A	
Freedom from ingredients (jacket)	lead-free, cadmium-free, CFC-free, halogen-free, silicone-free	
Outer-diameter (jacket)	7,7 mm	
Folerance outer diameter (sheath)	± 5 %	
Amount wires	2	
Outer diameter insulation	2,55 mm	
Outer diameter tolerance core insulation	± 5 %	
Shore hardness wire insulation	60 ± 3 Shore D	
ngredient freeness wire insulation	lead-free, cadmium-free, CFC-free, halogen-free	
Amount strands (wire)	19	
Diameter of single wires	24 AWG	
Conductor crosssection (wire)	24 AWG	
Material conductor wire	Stranded copper wire, bare	
Nominal voltage AC max.	300 V	
Current load capacity (standard)	to DIN VDE 0298-4	
Current load capacity min. wire	4,5 A	
Electrical resistance line constant wire	72,2 Ω/km @ 20 °C	
AC withstand voltage (wire - wire)	2 kV @ 60 s	
Electric capacitance	29000 pF/km	
Power frequency withstand voltage (wire - acket)	2 kV @ 60 s	
AC withstand voltage (wire - shield)	2 kV @ 60 s	
Min. operating temperature (static)	-40 °C	
Max. operating temperature (fixed)	80 °C	
Operating temperature min. (dynamic)	-20 °C	
Operating temperature max. (dynamic)	70 °C	
Flame resistance	IEC 60332-2-2   UL 1581 § 1100 FT2   UL 1581 § 1090	
chemical resistance	Good, application-related testing	
Gasoline resistance	Good, application-related testing	
Oil resistance	Good, application-related testing   DIN EN 60811-404	
	- · · · · · · · · · · · · · · · · · · ·	
Bending radius (fixed)	7,5 x Outer diameter	