

M12 female recept. D-cod. shielded rear

PUR 1x4xAWG22 shielded gn UL/CSA 7.5m

Ethernet CAT5 Flange female M12, 4-pole D-coded shielded


Rear mounting

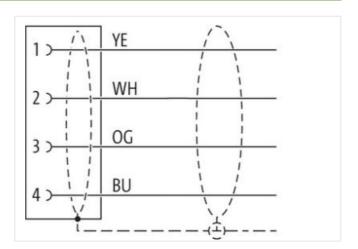
Further cable lengths on request.

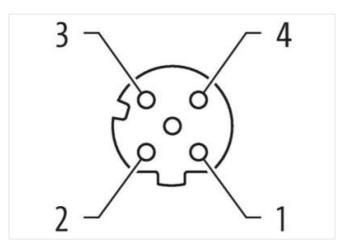
The resistance to aggressive media should be individually tested for your application. Further details on request.

Link to Product

Illustration







Product may differ from Image









Cable length

7,5 m

Side 1



stay connected

| Tightening torque | 0,6 Nm |
|--|--|
| Mounting method | inserted, screwed |
| Family construction form | M12 |
| Thread | M12 x 1 |
| Coding | D |
| Material | Brass |
| Degree of protection (EN IEC 60529) | IP67 |
| Commercial data | |
| ECLASS-6.0 | 27279220 |
| ECLASS-6.1 | 27279220 |
| ECLASS-7.0 | 27440103 |
| ECLASS-8.0 | 27440103 |
| ECLASS-9.0 | 27440103 |
| ECLASS-10.1 | 27440103 |
| ECLASS-11.1 | 27440103 |
| ECLASS-12.0 | 27440103 |
| ETIM-5.0 | EC001855 |
| customs tariff number | 85444290 |
| GTIN | 4048879472661 |
| Packaging unit | 1 |
| Electrical data Supply | |
| Operating voltage DC max. | 60 V |
| Current operating per contact max. | 1,5 A |
| Industrial communication | |
| Transfer parameters | CAT5, Class D (ISO/IEC 11801:2002), (EN 50173-1) |
| Data transmission rate max. | 100 MBit/s |
| Industrial communication Ethernet fur | nctionality |
| | |
| duplex | Full duplex |
| | |
| Installation Connection | |
| Mounting set | M16 x 1.5 |
| | M16 x 1.5 SW19 |
| Mounting set | |
| Mounting set Width across flats | |
| Mounting set Width across flats Device protection Electrical | SW19 |
| Mounting set Width across flats Device protection Electrical Protection NEMA | SW19 3, 4, 6P |
| Mounting set Width across flats Device protection Electrical Protection NEMA Additional condition protection degree Pollution Degree Rated surge voltage | SW19 3, 4, 6P inserted, screwed |
| Mounting set Width across flats Device protection Electrical Protection NEMA Additional condition protection degree Pollution Degree | SW19 3, 4, 6P inserted, screwed 3 |
| Mounting set Width across flats Device protection Electrical Protection NEMA Additional condition protection degree Pollution Degree Rated surge voltage | SW19 3, 4, 6P inserted, screwed 3 1,5 kV |
| Mounting set Width across flats Device protection Electrical Protection NEMA Additional condition protection degree Pollution Degree Rated surge voltage Material group (IEC 60664-1) | SW19 3, 4, 6P inserted, screwed 3 1,5 kV |
| Mounting set Width across flats Device protection Electrical Protection NEMA Additional condition protection degree Pollution Degree Rated surge voltage Material group (IEC 60664-1) Mechanical data Material data | SW19 3, 4, 6P inserted, screwed 3 1,5 kV |
| Mounting set Width across flats Device protection Electrical Protection NEMA Additional condition protection degree Pollution Degree Rated surge voltage Material group (IEC 60664-1) Mechanical data Material data Coating locking | SW19 3, 4, 6P inserted, screwed 3 1,5 kV I |
| Mounting set Width across flats Device protection Electrical Protection NEMA Additional condition protection degree Pollution Degree Rated surge voltage Material group (IEC 60664-1) Mechanical data Material data Coating locking Coating of fitting | SW19 3, 4, 6P inserted, screwed 3 1,5 kV I nickel plated nickel plated |
| Mounting set Width across flats Device protection Electrical Protection NEMA Additional condition protection degree Pollution Degree Rated surge voltage Material group (IEC 60664-1) Mechanical data Material data Coating locking Coating of fitting Locking material | SW19 3, 4, 6P inserted, screwed 3 1,5 kV I nickel plated nickel plated Brass |
| Mounting set Width across flats Device protection Electrical Protection NEMA Additional condition protection degree Pollution Degree Rated surge voltage Material group (IEC 60664-1) Mechanical data Material data Coating locking Coating of fitting Locking material Material screw connection Mechanical data Mounting data | SW19 3, 4, 6P inserted, screwed 3 1,5 kV I nickel plated nickel plated Brass Brass |
| Mounting set Width across flats Device protection Electrical Protection NEMA Additional condition protection degree Pollution Degree Rated surge voltage Material group (IEC 60664-1) Mechanical data Material data Coating locking Coating of fitting Locking material Material screw connection Mechanical data Mounting data Mounting method | SW19 3, 4, 6P inserted, screwed 3 1,5 kV I nickel plated nickel plated Brass Brass Brass Schraubgewinde |
| Mounting set Width across flats Device protection Electrical Protection NEMA Additional condition protection degree Pollution Degree Rated surge voltage Material group (IEC 60664-1) Mechanical data Material data Coating locking Coating of fitting Locking material Material screw connection Mechanical data Mounting data Mounting method Looking techniques | SW19 3, 4, 6P inserted, screwed 3 1,5 kV I nickel plated nickel plated Brass Brass Brass Schraubgewinde Schraubgewinde |
| Mounting set Width across flats Device protection Electrical Protection NEMA Additional condition protection degree Pollution Degree Rated surge voltage Material group (IEC 60664-1) Mechanical data Material data Coating locking Coating of fitting Locking material Material screw connection Mechanical data Mounting data Mounting method Looking techniques Environmental characteristics Climatic | SW19 3, 4, 6P inserted, screwed 3 1,5 kV I nickel plated nickel plated Brass Brass Schraubgewinde Schraubgewinde |
| Mounting set Width across flats Device protection Electrical Protection NEMA Additional condition protection degree Pollution Degree Rated surge voltage Material group (IEC 60664-1) Mechanical data Material data Coating locking Coating of fitting Locking material Material screw connection Mechanical data Mounting data Mounting method Looking techniques Environmental characteristics Climatic | SW19 3, 4, 6P inserted, screwed 3 1,5 kV I nickel plated nickel plated Brass Brass Schraubgewinde Schraubgewinde c -25 °C |
| Mounting set Width across flats Device protection Electrical Protection NEMA Additional condition protection degree Pollution Degree Rated surge voltage Material group (IEC 60664-1) Mechanical data Material data Coating locking Coating of fitting Locking material Material screw connection Mechanical data Mounting data Mounting method Looking techniques Environmental characteristics Climatic | SW19 3, 4, 6P inserted, screwed 3 1,5 kV I nickel plated nickel plated Brass Brass Schraubgewinde Schraubgewinde |



stay connected

| Note on strain relief | Protect the connectors by suitable measures from mechanical loads, e.g. by the usage of cable ties. |
|--|---|
| Note on bending radius | Attention: Observe the permissible bending radii when laying cables, as the IP protection class can be endangered by excessive bending forces. |
| Approvals | |
| JL 50E | yes |
| Installation Cable | |
| Cable identification | 794 |
| Jacket Color | green |
| Type of Certificate | cURus |
| Amount stranding | 1 |
| Stranding | 4 wires around Filler twisted |
| Cable shielding (type) | copper braid, tinned |
| Cable shielding (coverage) | 85 % |
| Banding | Fleece, Foil |
| Filler | yes |
| vire arrangement | white, yellow, blue, orange |
| Cable weigth | 75,87 g/m |
| Material jacket | PUR |
| Shore hardness jacket | 89 Shore A |
| reedom from ingredients (jacket) | lead-free, cadmium-free, CFC-free, halogen-free, silicone-free |
| Outer-diameter (jacket) | 6,7 mm |
| Folerance outer diameter (sheath) | ±5% |
| Material inner jacket | FRNC |
| Color (inner jacket) | white |
| Material wire insulation | PE |
| Amount wires | 4 |
| Outer diameter insulation | 1,55 mm |
| Outer diameter tolerance core insulation | ±5% |
| Shore hardness wire insulation | 65 Shore D |
| ngredient freeness wire insulation | lead-free, CFC-free, halogen-free |
| Amount strands (wire) | 7 |
| Diameter of single wires | 22 AWG |
| Conductor crosssection (wire) | 22 AWG |
| Material conductor wire | Stranded copper wire, bare |
| Nominal voltage AC max. | 300 V |
| Current load capacity (standard) | to DIN VDE 0298-4 |
| Current load capacity min. wire | 4,8 A |
| Characteristic impedance | 100 Ω ± 15 % |
| Electrical resistance line constant wire | 55 Ω/km @ 20 °C |
| AC withstand voltage (wire - wire) | 2 kV @ 60 s |
| Electrical capacity line constant (wire - wire) | 52000 pF/km |
| Power frequency withstand voltage (wire - acket) | 2 kV @ 60 s |
| AC withstand voltage (wire - shield) | 2 kV @ 60 s |
| Min. operating temperature (static) | -40 °C |
| Max. operating temperature (fixed) | 80 °C |
| Operating temperature min. (dynamic) | -30 °C |
| Operating temperature max. (dynamic) | 70 °C |
| Flame resistance | UL 1581 § 1090 IEC 60332-2-2 UL 1581 § 1100 FT2 |
| chemical resistance | Good, application-related testing |
| Gasoline resistance | Good, application-related testing |
| Oil resistance | Good, application-related testing DIN EN 60811-404 |
| Bending radius (fixed) | 6 x Outer diameter |



Bending radius (dynamic)

12 x Outer diameter