

MSUD valve plug A-18mm with cable

PVC 3x0.75 gy 20m

MSUD Form A (18 mm) 24 V AC ±20% / DC ±25% LED and suppression Bridged PE

Further cable lengths on request.

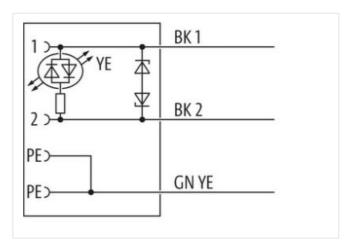
Plastic housings with good resistance against chemicals and oils.

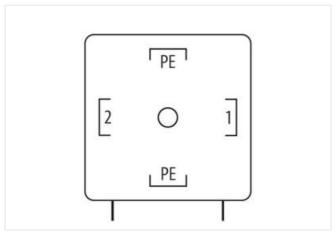
The resistance to aggressive media should be individually tested for your application. Further details on request.

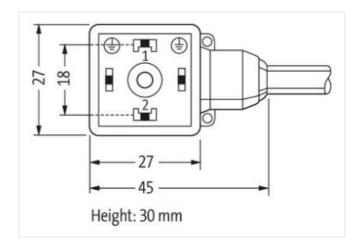
Link to Product

Illustration









Product may differ from Image









Cable length

20 m

Side 1



Tightening torque	0,4 Nm
Mounting method	inserted, screwed
Family construction form	MSUD A
Thread	M3
Material	PBT
Degree of protection (EN IEC 60529)	IP67
Commercial data	
ECLASS-6.0	27279218
ECLASS-7.0	27279218
ECLASS-8.0	27279218
ECLASS-9.0	27060311
ECLASS-10.1	27060312
ECLASS-11.1	27060312
ECLASS-12.0	27060312
ETIM-5.0	EC001855
customs tariff number	85444290
GTIN	4048879194242
Packaging unit	1
Electrical data	
Capacity CX	20 ms
Electrical data Supply	
Operating voltage AC	24 V
Operating voltage AC min.	19,2 V
Operating voltage AC max.	28,8 V
Operating voltage DC	24 V
Operating voltage DC min.	18 V
Operating voltage DC max.	30 V
Cut-off peak voltage max.	55 V
Current operating per contact max.	4 A
Current consumption max.	15 mA
Diagnostics	
Status indication LED	yellow
Installation Connection	
Mounting set	M3
Device protection Electrical	
Additional condition protection degree	inserted, screwed
Pollution Degree	3
Rated surge voltage	0,8 kV
Material group (IEC 60664-1)	I
Additional suppressor	Diode, Z-Diode
Mechanical data Material data	
Coating locking	verzinkt
Coating of fitting	verzinkt
Color housing	black
Material gasket	PUR
Locking material	Steel
Material screw connection	Steel
Mechanical data Mounting data	
Mounting method	inserted, screwed
Environmental characteristics Climatic	



st	ay	cor	ne	cted

Operating temperature min.	-25 °C		
Operating temperature max.	85 °C		
Additional condition temperature range	depending on cable quality		
Important installation notes			
Note on strain relief	Protect the connectors by suitable measures from mechanical loads, e.g. by the usage of cable ties.		
Note on bending radius	Attention: Observe the permissible bending radii when laying cables, as the IP protection class can be endangered by excessive bending forces.		
Installation Cable			
Cable identification	216		
Cable Type	1		
Printing color of wire insulation	white (isolation black)		
Jacket Color	gray		
Amount stranding	1		
Stranding	3 wires twisted		
wire arrangement	black 1, black 2, green-yellow		
Cable weigth	63,8 g/m		
Material jacket	PVC		
Shore hardness jacket	80 ± 5 Shore A		
Freedom from ingredients (jacket)	lead-free, cadmium-free, CFC-free, silicone-free		
Outer-diameter (jacket)	5,9 mm		
Tolerance outer diameter (sheath)	± 5 %		
Material wire insulation	PVC		
	3		
Amount wires			
Outer diameter insulation	1,8 mm		
Outer diameter tolerance core insulation	±5%		
Shore hardness wire insulation	43 ± 5 Shore D		
Material properties wire insulation	good machinability		
ngredient freeness wire insulation	lead-free, cadmium-free, CFC-free, silicone-free		
Printing color of wire insulation	white (isolation black)		
Amount strands (wire)	24		
Diameter of single wires	0,2 mm		
Conductor crosssection (wire)	0,75 mm ²		
Material conductor wire	Stranded copper wire, bare		
Conductor type (wire)	Strand class 5		
Max. rated voltage (conductor - conductor)	500 V		
Max. rated voltage (conductor - ground)	300 V		
Current load capacity (standard)	to DIN VDE 0298-4		
Current load capacity min. wire	12 A		
Electrical resistance line constant wire	26 Ω/km @ 20 °C		
AC withstand voltage (wire - wire)	3 kV @ 60 s		
Power frequency withstand voltage (wire - acket)	3 kV @ 60 s		
Min. operating temperature (static)	-30 °C		
Max. operating temperature (fixed)	70 °C		
Operating temperature min. (dynamic)	-5 °C		
Operating temperature max. (dynamic)	70 °C		
Flame resistance	UL 1581 § 1090 IEC 60332-2-2 UL 1581 § 1100 FT2		
chemical resistance	Good, application-related testing		
Gasoline resistance	Good, application-related testing		
Oil resistance	Good, application-related testing DIN EN 60811-404		
Bending radius (fixed)	5 x Outer diameter		
Bending radius (dynamic)	10 x Outer diameter		