

M12 male 90° / M12 female 90° A-cod.

PUR 3x0.34 ye UL/CSA+drag ch. 6m

Male 90° – female 90° M12 – M12, 3-pole bridged

Art-No. 7005 - M12 Lite - (plastic hexagonal screw) on request

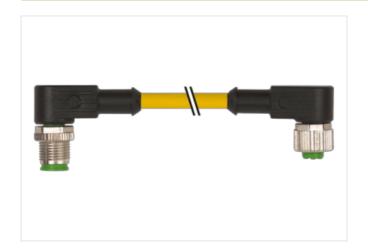
Plastic housings with good resistance against chemicals and oils.

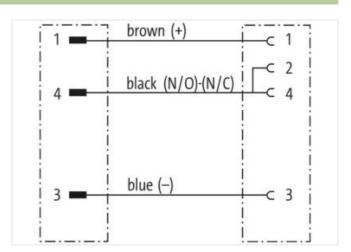
The resistance to aggressive media should be individually tested for your application. Further details on request.

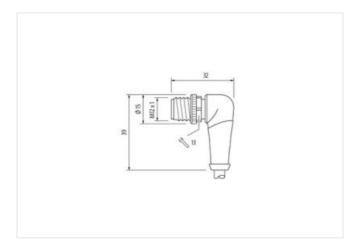
Further cable lengths on request.

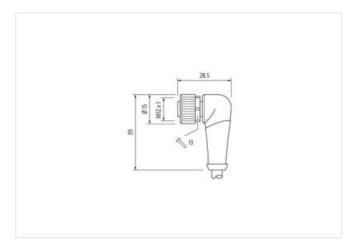
Link to Product

Illustration

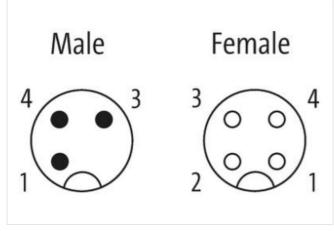












Product may differ from Image



Cable length











Side 1	
Tightening torque	0,6 Nm
Mounting method	inserted, screwed
Family construction form	M12
Thread	M12 x 1
suitable for corrugated tube (internal Ø)	10 mm
Coding	A
Material	PUR
Width across flats	SW13
Degree of protection (EN IEC 60529)	IP66K, IP67
Side 2	
Tightening torque	0,6 Nm
Mounting method	inserted, screwed
Family construction form	M12
Thread	M12 x 1
suitable for corrugated tube (internal \emptyset)	10 mm
Coding	A
Material	PUR
Width across flats	SW13
Degree of protection (EN IEC 60529)	IP66K, IP67
Commercial data	
ECLASS-6.0	27061801
ECLASS-7.0	27061801
ECLASS-8.0	27061801
ECLASS-9.0	27061801
ECLASS-10.1	27060311
ECLASS-11.1	27060311
ECLASS-12.0	27060311
ETIM-5.0	EC001855
customs tariff number	85444290
GTIN	4048879741033
Packaging unit	1

The information in this Product-PDF has been compiled with the utmost care. Liability for the correctness completeness and topicality of the information is restricted to gross negligence. Version: 2024-05-21



stay connected

Electrical data Supply	
Operating voltage AC max.	250 V
Operating voltage DC max.	250 V
Operating voltage AC (UL-listed)	30 V
Operating voltage DC (UL-listed)	30 V
Current operating per contact max.	4 A
	TA
Installation Connection	
Mounting set	M12 x 1
Device protection Electrical	
Additional condition protection degree	inserted, screwed
Pollution Degree	3
Material group (IEC 60664-1)	
Mechanical data Material data	
Coating locking	Nickeled
Coating of fitting	nickel plated
Locking material	Zinc die-casting
Material screw connection	Zinc die-casting
Mechanical data Mounting data	- · · · · · · · · · · · · · · · · · · ·
•	
Mounting method	inserted, screwed, Shaking protection
Environmental characteristics Climatic	
Operating temperature min.	-25 °C
Operating temperature max.	85 °C
Additional condition temperature range	depending on cable quality
Important installation notes	
Note on strain relief	Protect the connectors by suitable measures from mechanical loads, e.g. by the usage of cable ties.
Note on bending radius	Attention: Observe the permissible bending radii when laying cables, as the IP protection class can be endangered by excessive bending forces.
Conformity	
Product standard	DIN EN 61076-2-101 (M12)
	DIN LIN 01070-2-101 (W12)
Installation Cable wire arrangement	brown, black, blue
Installation Cable wire arrangement Cable identification	brown, black, blue 033
Installation Cable wire arrangement Cable identification Cable Type	brown, black, blue 033 3
Installation Cable wire arrangement Cable identification Cable Type Jacket Color	brown, black, blue 033 3 yellow
Installation Cable wire arrangement Cable identification Cable Type Jacket Color Type of Certificate	brown, black, blue 033 3 yellow cURus
Installation Cable wire arrangement Cable identification Cable Type Jacket Color Type of Certificate Amount stranding	brown, black, blue 033 3 yellow cURus
Installation Cable wire arrangement Cable identification Cable Type Jacket Color Type of Certificate Amount stranding Stranding	brown, black, blue 033 3 yellow cURus 1 3 wires twisted
Vire arrangement Cable identification Cable Type Jacket Color Type of Certificate Amount stranding Stranding wire arrangement	brown, black, blue 033 3 yellow cURus 1 3 wires twisted brown, black, blue
Installation Cable wire arrangement Cable identification Cable Type Jacket Color Type of Certificate Amount stranding Stranding wire arrangement Cable weigth	brown, black, blue 033 3 yellow cURus 1 3 wires twisted brown, black, blue 29,7 g/m
Installation Cable vire arrangement Cable identification Cable Type Jacket Color Type of Certificate Amount stranding Stranding vire arrangement Cable weigth Material jacket	brown, black, blue 033 3 yellow cURus 1 3 wires twisted brown, black, blue 29,7 g/m PUR
Installation Cable vire arrangement Cable identification Cable Type lacket Color Type of Certificate Amount stranding Stranding vire arrangement Cable weigth Material jacket Shore hardness jacket	brown, black, blue 033 3 yellow cURus 1 3 wires twisted brown, black, blue 29,7 g/m PUR 90 ± 5 Shore A
Installation Cable vire arrangement Cable identification Cable Type lacket Color Type of Certificate Amount stranding Stranding vire arrangement Cable weigth Material jacket Ghore hardness jacket Freedom from ingredients (jacket)	brown, black, blue 033 3 yellow cURus 1 3 wires twisted brown, black, blue 29,7 g/m PUR
Installation Cable vire arrangement Cable identification Cable Type lacket Color Type of Certificate Amount stranding Stranding vire arrangement Cable weigth Material jacket Ghore hardness jacket Freedom from ingredients (jacket)	brown, black, blue 033 3 yellow cURus 1 3 wires twisted brown, black, blue 29,7 g/m PUR 90 ± 5 Shore A lead-free, cadmium-free, CFC-free, halogen-free, silicone-free 4,1 mm
Installation Cable vire arrangement Cable identification Cable Type Jacket Color Type of Certificate Amount stranding Stranding vire arrangement Cable weigth Material jacket Shore hardness jacket Freedom from ingredients (jacket) Outer-diameter (jacket)	brown, black, blue 033 3 yellow cURus 1 3 wires twisted brown, black, blue 29,7 g/m PUR 90 ± 5 Shore A lead-free, cadmium-free, CFC-free, halogen-free 4,1 mm ± 5 %
Installation Cable vire arrangement Cable identification Cable Type Jacket Color Type of Certificate Amount stranding Stranding vire arrangement Cable weigth Material jacket Shore hardness jacket Freedom from ingredients (jacket) Duter-diameter (jacket) Folerance outer diameter (sheath)	brown, black, blue 033 3 yellow cURus 1 3 wires twisted brown, black, blue 29,7 g/m PUR 90 ± 5 Shore A lead-free, cadmium-free, CFC-free, halogen-free, silicone-free 4,1 mm
Vire arrangement Cable identification Cable Type Dacket Color Type of Certificate Amount stranding Stranding Vire arrangement Cable weigth Material jacket Freedom from ingredients (jacket) Cuter-diameter (jacket) Tolerance outer diameter (sheath) Material wire insulation	brown, black, blue 033 3 yellow cURus 1 3 wires twisted brown, black, blue 29,7 g/m PUR 90 ± 5 Shore A lead-free, cadmium-free, CFC-free, halogen-free 4,1 mm ± 5 %
Installation Cable wire arrangement Cable identification Cable Type Jacket Color Type of Certificate Amount stranding Stranding wire arrangement Cable weigth Material jacket Shore hardness jacket Freedom from ingredients (jacket) Outer-diameter (jacket) Tolerance outer diameter (sheath) Material wire insulation Amount wires	brown, black, blue 033 3 yellow cURus 1 3 wires twisted brown, black, blue 29,7 g/m PUR 90 ± 5 Shore A lead-free, cadmium-free, CFC-free, halogen-free 4,1 mm ± 5 % PP
Installation Cable wire arrangement Cable identification Cable Type Jacket Color Type of Certificate Amount stranding Stranding wire arrangement Cable weigth Material jacket Shore hardness jacket Freedom from ingredients (jacket) Duter-diameter (jacket) Tolerance outer diameter (sheath) Material wire insulation Amount wires Duter diameter insulation	brown, black, blue 033 3 yellow cURus 1 3 wires twisted brown, black, blue 29,7 g/m PUR 90 ± 5 Shore A lead-free, cadmium-free, CFC-free, halogen-free 4,1 mm ± 5 % PP
	brown, black, blue 033 3 yellow cURus 1 3 wires twisted brown, black, blue 29,7 g/m PUR 90 ± 5 Shore A lead-free, cadmium-free, CFC-free, halogen-free 4,1 mm ± 5 % PP 3 1,25 mm



stay connected

Diameter of single wires	0,1 mm
Conductor crosssection (wire)	0,34 mm ²
Material conductor wire	Stranded copper wire, bare
Conductor type (wire)	strand class 6
Nominal voltage AC max.	300 V
Current load capacity (standard)	to DIN VDE 0298-4
Current load capacity min. wire	6 A
Electrical resistance line constant wire	57 Ω/km @ 20 °C
AC withstand voltage (wire - wire)	2,5 kV @ 60 s
Power frequency withstand voltage (wire - jacket)	2,5 kV @ 60 s
Min. operating temperature (static)	-40 °C
Max. operating temperature (fixed)	80 °C / 90 °C @ 10000 h Operation
Operating temperature min. (dynamic)	-25 °C
Operating temperature max. (dynamic)	80 °C / 90 °C @ 10000 h Operation
Flame resistance	UL 1581 § 1090 IEC 60332-2-2 UL 1581 § 1100 FT2
chemical resistance	Good, application-related testing
Gasoline resistance	Good, application-related testing
Oil resistance	Good, application-related testing DIN EN 60811-404
Bending radius (fixed)	5 x Outer diameter
Bending radius (dynamic)	10 x Outer diameter
No. of bending cycles (C-track)	10 Mio. @ 25 °C
Traversing distance (C-track)	10 m @ 25 °C horizontal
Travel speed (C-track)	3 m/s @ 25 °C
No. of torsion cycles	2 Mio.
Torsion stress	± 180 °/m
Torsion speed	35 cycles/min