

M12 male 0° / M12 female 90° A-cod. LED

PUR 4x0.34 bk UL/CSA+drag ch. 1.8m

Male straight – female 90° M12 – M12, 4-pole 3× LED (PNP), (NPN) on request

Art-No. 7005 - M12 Lite - (plastic hexagonal screw) on request

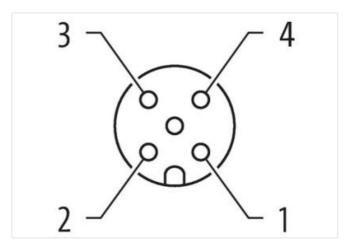
Plastic housings with good resistance against chemicals and oils.

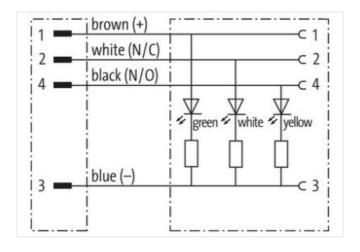
The resistance to aggressive media should be individually tested for your application. Further details on request. Further cable lengths on request.

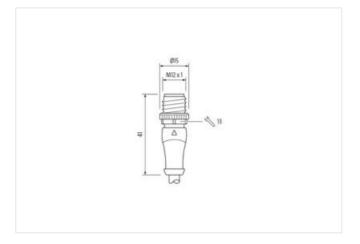
Link to Product

Illustration





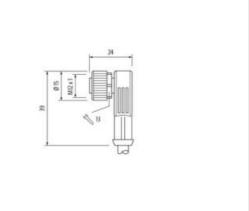






stay connected





Product may differ from Image











Cable length	1,8 m
Side 1	
Tightening torque	0,6 Nm
Mounting method	inserted, screwed
Family construction form	M12
Thread	M12 x 1
suitable for corrugated tube (internal Ø)	10 mm
Material	PUR
Width across flats	SW13
Degree of protection (EN IEC 60529)	IP65, IP66K, IP67
Side 2	
Tightening torque	0,6 Nm
Mounting method	inserted, screwed
Family construction form	M12
Thread	M12 x 1
suitable for corrugated tube (internal Ø)	10 mm
Material	PUR
Width across flats	SW13
Degree of protection (EN IEC 60529)	IP65, IP66K, IP67
Commercial data	
ECLASS-6.0	27279218
ECLASS-7.0	27279218
ECLASS-8.0	27279218
ECLASS-9.0	27060311
ECLASS-10.1	27060311
ECLASS-11.1	27060311
ECLASS-12.0	27060311
ETIM-5.0	EC001855
customs tariff number	85444290
GTIN	4048879856867
Packaging unit	1
Electrical data Supply	



stay connected

Operating voltage DC min. 18 V Operating voltage DC max. 30 V Current operating per contact max. 4 A Diagnostics Status indication LED green, white, yellow Installation Comection Multing set M12 x 1 Device protection Electrical Mounting set M12 x 1 Device protection Electrical Modificand condition protection degree 1 mserted, screwed Pollution Degree 3 Ralade surge voltage 0.8 NV Macterial group (EC6 66664+1) 1 Mechanical data Material data Coating locking Nickeled Coating locking Nickeled Coating of litting nickel plated Led-string material Z inc die-casting Mechanical data Mounting data nickel plated Led-string material Z inc die-casting Mechanical data Mounting data minerate (screwed, Shaking protection Mechanical data Mounting data Mounting method inserted, screwed, Shaking protection Led-degree degree	Operating voltage DC	24 V
Operating voltage DC max. 30 V Operating voltage DC max. (Ull-isted) 30 V Control operating por contact max. 4 A Diagnostics Status indication LED green, while, yellow Installation Connection Mounting set M12 x 1 Device protection Electrical Additional condition protection depered inserted, speewed Pollution Degree 3 Recommendation of the protection of the		
Operating willage DC max. (Li listed) 30 V Disposation (Department of Michael Control (Libration) (Department of Michael (Libration) (Department of Micha		
Diagnostics Status indication LED groun, white, yellow Status indication LED groun, white, yellow Status indication LED groun, white, yellow Status indication LED Generation Status indication Connection Connect		
Disposation Status in Recitation LED groon, white, yellow Installation Connection Mile and installation Connection Perice protection Electrical Maction all condition protection degree 3.8 Rated surge voitage 3.8 kW Mactinal group (IEC 6898-1) 1.1 Mechanical data Material data Noiseled Coating to fitting nickeled Loading and fitting nickeled plated Loading a fitting nickeled plated Loading a fitting nickeled plated Loading a fitting in the plate of		
Status indication LED green, white, yellow Instaliation (Connection) M12 x 1 Device protection [Electrical M12 x 1 Additional condition protection degree inserted, screwed Pollution Degree 3 Railed surge voltage 0,8 kV Meterial group (IEC 60864-1) I Mechanical data [Mindrai data] Mickelied Coaling toking Nickelied Coaling of tilling nickel plated Locking material Zinc die-casting Macterial grow connection Zinc die-casting Macterial for Munting data Zinc die-casting Mechanical data [Mounting data] Size die casting Mechanical data [Mounting data] Zinc die casting Mechanical data [Mounting data] <th< td=""><td>Current operating per contact max.</td><td>4 A</td></th<>	Current operating per contact max.	4 A
Installation Connection Mounting set M12 x 1 Device protection Electrical Device protection Electrical Additional condition protection degree inserted, serewed Pollution Degree 3 Rated surge vortage 0.8 kV Meternal group (EC 60664+1) 1 Mechanical data Material data Nickeled Coating locking Nickeled Coating of fitting circle easting Mechanical data Mounting data Mounting meteral Mounting mothed inserted, screwed, Shaking protection Environmental characteristics Climatic Foresting lemperature min. Operating lemperature max. 85 °C Additional condition temperature range 96 °C Additional condition in experiture range 96 °C Additional condition in experiture range 96 °C Note on bending radius Attention: Observe the permischile bending radii when laying cables, as the IP protection class can be ordangered by excessive bending radii when laying cables, as the IP protection class can be ordangered by excessive bending forces. Colorier 10 NK S1076 2-101 (M12) Installation Cable 234 <t< td=""><td>Diagnostics</td><td></td></t<>	Diagnostics	
Mounting solt M12 x 1 Device protection Electrical Additional condition protection degree 3 Rated sugs voltage 0.8 kV Mechanical data Material data Material group (EC 60684+1) Mechanical data Material data Nickeled Coating plossing Nickeled Coating of fitting nickel plated Locking material Zin offe-casting Mechanical data Mounting data Material group of decasting Mechanical data Mounting data Mechanical data Mounting data Mechanical data Mounting data Material sone on section Environmental characteristics Climatic Comparing temperature max Operating temperature max 25 °C Additional condition temperature range depending on cable quality Important installation notes Protect the connectors by suitable measures from mechanical loads, e.g. by the usage of cable ides. Note on standard Protect the connectors by suitable measures from mechanical loads, e.g. by the usage of cable ides. Contormity Product standard Six 6 (10 Miles) Installation (Cable Six 6 (10 Miles) Six 6 (10 Miles)	Status indication LED	green, white, yellow
Device protection Electrical	Installation Connection	
Additional condition protection degree inserted, screwed Pollution Degree 3 Ratiot surge voltage 0.8 kY Material group (IEC 60864-1) 1 Mechanical datal Material data ************************************	Mounting set	M12 x 1
Follution Degree 3 Rated surge voltage 0,8 kV Material group (IEC 60684-1) 1 Mechanical data Material data Nickeled Coating of fitting Inckel plated Locking material Zinc die casting Methanical data Mounting data Mechanical data Mounting data Mundring method Inserted, screwed, Shaking protection Environmental characteristics Climatic Coperating temperature max 85 °C Operating temperature max 85 °C Company of the connectors by suitable measures from mechanical loads, e.g. by the usage of cable ties. Note on bardian relief Protect the connectors by suitable measures from mechanical loads, e.g. by the usage of cable ties. Note on bending radius Attention: Observe the permissible bending radii when laying cables, as the IP protection class can be endangered by excessive bending forces. Conformity Product standard DIN EN 61076-2-101 (M12) Tenduct standard DIN EN 61076-2-101 (M12) Cable identification 634 Cable identification 634 Cable identification 634 Cable weight 36,3 g/m Amount stranding	Device protection Electrical	
Follution Degree 3 Rated surge voltage 0,8 kV Material group (IEC 60684-1) 1 Mechanical data Material data Nickeled Coating of fitting Inckel plated Locking material Zinc die casting Methanical data Mounting data Mechanical data Mounting data Mundring method Inserted, screwed, Shaking protection Environmental characteristics Climatic Coperating temperature max 85 °C Operating temperature max 85 °C Company of the connectors by suitable measures from mechanical loads, e.g. by the usage of cable ties. Note on bardian relief Protect the connectors by suitable measures from mechanical loads, e.g. by the usage of cable ties. Note on bending radius Attention: Observe the permissible bending radii when laying cables, as the IP protection class can be endangered by excessive bending forces. Conformity Product standard DIN EN 61076-2-101 (M12) Tenduct standard DIN EN 61076-2-101 (M12) Cable identification 634 Cable identification 634 Cable identification 634 Cable weight 36,3 g/m Amount stranding	Additional condition protection degree	inserted, screwed
Material group (IEC 60664-1) I Mechanical data (Material data) Coating locking Nickeled Coating of fitting nickel pated Locking material Zinc die-casting Material screw connection Zinc die-casting Mechanical data (Mounting data) Mechanical data (Mounting data) Mounting method inserted, screwed, Shaking protection Environmental characteristics [Climate) Coperating temperature min. -25 °C Operating temperature min. -25 °C Coperating temperature man. 85 °C Additional condition temperature range depending on cable quality Important installation notes Note on strain relief Protect the connectors by suitable measures from mechanical loads, e.g. by the usage of cable ties. Note on bending radius Attention: Observe the permissible bending radii when laying cables, as the IP protection class can be endangered by excessive bending forces. Product standard BIN EN 61076-2-101 (M12) Installation Cable 3 Cable defulfication 634 Cable defulfication 634 Cable of conflicate cURL Ayacter Color black <td>Pollution Degree</td> <td>3</td>	Pollution Degree	3
Material group (IEC 60664-1) I Mechanical data (Material data) Coating locking Nickeled Coating of fitting nickel pated Locking material Zinc die-casting Material screw connection Zinc die-casting Mechanical data (Mounting data) Mechanical data (Mounting data) Mounting method inserted, screwed, Shaking protection Environmental characteristics [Climate) Coperating temperature min. -25 °C Operating temperature min. -25 °C Coperating temperature man. 85 °C Additional condition temperature range depending on cable quality Important installation notes Note on strain relief Protect the connectors by suitable measures from mechanical loads, e.g. by the usage of cable ties. Note on bending radius Attention: Observe the permissible bending radii when laying cables, as the IP protection class can be endangered by excessive bending forces. Product standard BIN EN 61076-2-101 (M12) Installation Cable 3 Cable defulfication 634 Cable defulfication 634 Cable of conflicate cURL Ayacter Color black <td></td> <td>0,8 kV</td>		0,8 kV
Coaling locking Nickeled Coaling of fitting nickel plated Locking material Zinc die-casting Material screw connection Zinc die-casting Mechanical data Mounting data Inserted, screwed, Shaking protection Environmental characteristics Climatic Operating temperature min. 425°C Operating temperature max. 85°C Additional condition temperature range depending on cable quality Important installation notes Note on strain relief Protect the connectors by suitable measures from mechanical loads, e.g. by the usage of cable ties. Note on bending radius Attentions: Observe the permissible bending radii when laying cables, as the IP protection class can be endangered by excessive bending forces. Conformity Intention (Desire the permissible bending radii when laying cables, as the IP protection class can be endangered by excessive bending forces. Cable identification Desire the permissible permissible bending radii when laying cables, as the IP protection class can be endangered by excessive bending forces. Conformity Intention (Desire the permissible bending radii when laying cables, as the IP protection class can be endangered by excessive bending forces. Collectification Cable (Cable in Intentification Cable (Cable in Intentification Cable (Cable in Intentification Cable Cable Cable Cable Cable Cable	Material group (IEC 60664-1)	
Coaling locking Nickeled Coaling of fitting nickel plated Locking material Zinc die-casting Material screw connection Zinc die-casting Mechanical data Mounting data Inserted, screwed, Shaking protection Environmental characteristics Climatic Operating temperature min. 425°C Operating temperature max. 85°C Additional condition temperature range depending on cable quality Important installation notes Note on strain relief Protect the connectors by suitable measures from mechanical loads, e.g. by the usage of cable ties. Note on bending radius Attentions: Observe the permissible bending radii when laying cables, as the IP protection class can be endangered by excessive bending forces. Conformity Intention (Desire the permissible bending radii when laying cables, as the IP protection class can be endangered by excessive bending forces. Cable identification Desire the permissible permissible bending radii when laying cables, as the IP protection class can be endangered by excessive bending forces. Conformity Intention (Desire the permissible bending radii when laying cables, as the IP protection class can be endangered by excessive bending forces. Collectification Cable (Cable in Intentification Cable (Cable in Intentification Cable (Cable in Intentification Cable Cable Cable Cable Cable Cable	Mechanical data Material data	
Coating of fitting nickel plated Locking material Zinc die-casting Material screw connection Zinc die-casting Mechanical datal Mounting data Mounting method inserted, screwed, Shaking protection Environmental characteristics Climatic Coperating temperature min. -25 °C Operating temperature man. 85 °C Additional condition temperature range depending on cable quality Important installation notes Protect the connectors by suitable measures from mechanical loads, e.g. by the usage of cable ites. Note on bending radius Attention: Observe the permissible bending radii when laying cables, as the IP protection class can be endangered by excessive bending forces. Conformity Product standard DIN EN 61076-2-101 (M12) Installation Cable Cable identification 634 Cable identification <td>·</td> <td>Nickeled</td>	·	Nickeled
Locking material Zinc die-casting Material server connection Zinc die-casting Mechanical data Mounting atta Mounting method inserted, screwed, Shaking protection Environmental characteristics Climatic Operating temperature min. -25 °C Operating temperature max. 85 °C Additional condition temperature range depending on cable quality Important installation notes Total the connectors by suitable measures from mechanical loads, e.g. by the usage of cable ties. Note on bending radius Attention: Observe the permissible bending radii when laying cables, as the IP protection class can be endangered by excessive bending forces. Conformity Product standard DIN EN 61076-2-101 (M12) Installation Cable Stallation Cable Cable identification 634 Stallation Cable Cable identification 634 Stallation Cable Type of Certificate culrus Culrus Amount stranding 1 Standing 4 wires twisted wire arrangement brown, black, blue, white Standing 4 wires twisted Shore hardinests jacket 90 ± 5 Shore A		
Mechanical data Mounting data Mechanical data Mounting method inserted, screwed, Shaking protection Environmental characteristics Climatic Environmental characteristics Climatic Operating temperature min. .25 °C Operating temperature max. .85 °C Additional condition temperature range depending on cable quality Important installation notes Protect the connectors by suitable measures from mechanical loads, e.g. by the usage of cable ties. Note on bending radius Attention: Observe the permissible bending radii when laying cables, as the IP protection class can be endangered by excessive bending forces. Contormity Product standard DIN EN 61076-2-101 (M12) Installation Cable Since Installation Cable Cable identification 634 Cable Installation Cable Type of Certificate OURs Cuber district Amount stranding 1 Stranding 4 wires twisted Stranding 4 wires twisted Mount stranding 1 Stranding 4 wires twisted Wire arrangement brown, black, blue, white Cable weight 36,3 g/m Material jacket PUR		·
Mechanical data Mounting method inserted, screwed, Shaking protection Furticonmental characteristics Climatic Operating temperature min.		
Mounting method inserted, screwed, Shaking protection Environmental characteristics Climatic Operating temperature min.		Zino die-basting
Provious tandard parateristics Climatic 25 °C Cperating temperature max. 85 °C Additional condition temperature max. 85 °C Additional condition temperature range depending on cable quality Important installation notes Note on strain relief Protect the connectors by suitable measures from mechanical loads, e.g. by the usage of cable ties. Note on bending radius Attention: Observe the permissible bending radii when laying cables, as the IP protection class can be endangered by excessive bending forces. Conformity Product standard DIN EN 61076-2-101 (M12) Installation Cable Cable identification 634 Cable Type 3 Jacket Color black Type of Certificate Climus Amount stranding 1 Stranding 4 wires twisted Wire arrangement brown, black, blue, white Cable weight 36,3 g/m Material jacket PUR Shore hardness jacket PUR Shore hardness jacket PUR Shore hardness jacket PUR Cuter diameter (jacket) £5 % Material wire insulation PP Amount wires 4 Cuter diameter (sheath) £5 % Cuter diameter tolerance core insulation £5 % Shore hardness wire insulation 70 ± 5 Shore D		invaled convey d. Obelian controlling
Operating temperature min. .25 °C Operating temperature max. 85 °C Additional condition temperature range depending on cable quality Important installation notes Note on strain relief Protect the connectors by suitable measures from mechanical loads, e.g. by the usage of cable ties. Note on bending radius Attention: Observe the permissible bending radii when laying cables, as the IP protection class can be endangered by excessive bending forces. Conformity Product standard DIN EN 61076-2-101 (M12) Installation Cable Saladiation Cable Saladiation Cable Cabl		Inserted, screwed, Snaking protection
Operating temperature max. 85 °C Additional condition temperature range depending on cable quality Important installation notes Note on strain relief Protect the connectors by suitable measures from mechanical loads, e.g. by the usage of cable ties. Attention: Observe the permissible bending radii when laying cables, as the IP protection class can be endangered by excessive bending forces. Conformity Product standard DIN EN 61076-2-101 (M12) Installation Cable Cable identification 634 Cable identification 634 Cable Type 3 Jacket Color black Type of Certificate cURus Amount stranding 1 Stranding 4 wires twisted wire arrangement brown, black, blue, white Cable weigh 36,3 g/m Material jacket PUR Shore hardness jacket 99± 5 Shore A Freedom from ingredients (jacket) lead-free, cadmium-free, CFC-free, halogen-free, silicone-free Outer-diameter (jacket) 4,5 mm Outer diameter (sheath) + 25 % Material wire insulation PP Amount wires Outer diameter tolerance core insulation 70±5 Shore D	Environmental characteristics Climatic	
Additional condition temperature range depending on cable quality Important installation notes Protect the connectors by suitable measures from mechanical loads, e.g. by the usage of cable ties. Note on bending radius Attention: Observe the permissible bending radii when laying cables, as the IP protection class can be endangered by excessive bending forces. Conformity Product standard DIN EN 61076-2-101 (M12) Installation Cable Cable identification 634 Cable identification 634 Cable Type 3 Jacket Color black Cable (Place) Cable (Place) Type of Certificate cURus Cable (Place) Cable (Place) Amount stranding 1 Stranding 4 wires twisted wire arrangement brown, black, blue, white Cable weigth 36,3 g/m Material jacket PUR Shore hardness jacket Pus Pus Freedom from ingredients (jacket) lead-free, cadmium-free, CFC-free, halogen-free, silicone-free Outer-diameter (jacket) 4,5 mm Tolerance outer diameter (sheath) ± 5 % Material wire insulation PP <th< td=""><td><u> </u></td><td>-25 °C</td></th<>	<u> </u>	-25 °C
Important installation notes Note on strain relief Protect the connectors by suitable measures from mechanical loads, e.g. by the usage of cable ties. Note on bending radius Attention: Observe the permissible bending radii when laying cables, as the IP protection class can be endangered by excessive bending forces. Product standard DIN EN 61076-2-101 (M12) Installation Cable Cable identification Cable identification 634 Cable Type 3 Jacket Color black Type of Certificate cURus Amount stranding 1 Stranding 4 wires twisted wire arrangement brown, black, blue, white Cable weigth 36,3 g/m Material jacket PUR Shore hardness jacket PUR Freedom from ingredients (jacket) lead-free, cadmium-free, CFC-free, halogen-free, silicone-free Outer-diameter (jacket) 4,5 mm Tolerance outer diameter (sheath) 5 % Material wire insulation 1,25 mm Outer diameter tolerance core insulation 1,25 mm Outer diameter tolerance core insulation 2,5 %		
Note on strain relief Protect the connectors by suitable measures from mechanical loads, e.g. by the usage of cable ties. Attention: Observe the permissible bending radii when laying cables, as the IP protection class can be endangered by excessive bending forces. Conformity Product standard DIN EN 61076-2-101 (M12) Installation Cable Cable identification 634 Cable Type 3 Jacket Color black Type of Certificate cURus Amount stranding 1 Stranding 4 wires twisted wire arrangement brown, black, blue, white Cable weight 36,3 g/m Attention is acked to 90 ± 5 Shore A Freedom from ingredients (jacket) lead-free, cadmium-free, CFC-free, halogen-free, silicone-free Outer-diameter (jacket) ± 5 % Material wire insulation PP Amount wires 4 Outer diameter sublation 1,25 mm Outer diameter tolerance core insulation 50 ± 5 Shore D	Additional condition temperature range	depending on cable quality
Attention: Observe the permissible bending radii when laying cables, as the IP protection class can be endangered by excessive bending forces. Conformity Product standard DIN EN 61076-2-101 (M12) Installation Cable Cable identification 634 Cable Type 3 Jacket Color black Type of Certificate cURus Amount stranding 1 Stranding 4 wires twisted brown, black, blue, white Cable weigh 36,3 g/m Attention ingredients (jacket) PUR Shore hardness jacket 90±5 Shore A Freedom from ingredients (jacket) lead-free, cadmium-free, CFC-free, halogen-free, silicone-free Outer-diameter (jacket) 4,5 mm Tolerance outer diameter (sheath) ± 5 % Material wire insulation 1,25 mm Outer diameter insulation 1,25 mm Outer diameter insulation 1,25 mm Outer diameter tolerance core insulation 5,0 ± 5 Shore D	Important installation notes	
Conformity Product standard DIN EN 61076-2-101 (M12) Installation Cable Cable identification 634 Cable Type 3 Jacket Color black Type of Certificate cURus Amount stranding 1 Stranding 4 wires twisted wire arrangement brown, black, blue, white Cable weigth 36,3 g/m Material jacket PUR Shore hardness jacket 90 ± 5 Shore A Freedom from ingredients (jacket) lead-free, cadmium-free, CFC-free, halogen-free, silicone-free Outer-diameter (jacket) 4,5 mm Tolerance outer diameter (sheath) ± 5 % Amount wires 4 Outer diameter insulation 1,25 mm Outer diameter tolerance core insulation ± 5 % Shore hardness wire insulation 70 ± 5 Shore D	Note on strain relief	Protect the connectors by suitable measures from mechanical loads, e.g. by the usage of cable ties.
Product standard DIN EN 61076-2-101 (M12) Installation Cable Cable identification 634 Cable Type 3 Jacket Color black Type of Certificate cURus Amount stranding 1 Stranding 4 wires twisted wire arrangement brown, black, blue, white Cable weigth 36,3 g/m Material jacket PUR Shore hardness jacket 90 ± 5 Shore A Freedom from ingredients (jacket) 90 ± 5 Shore A Tolerance outer diameter (jacket) 4,5 mm Tolerance outer diameter (sheath) ± 5 % Material wire insulation PP Amount wires 4 Outer diameter insulation 1,25 mm Outer diameter tolerance core insulation ± 5 % Shore hardness wire insulation 1,25 mm Outer diameter tolerance core insulation ± 5 %	Note on bending radius	
Installation Cable Cable identification 634 Cable Type 3 Jacket Color black Type of Certificate cURus Amount stranding 1 Stranding 4 wires twisted wire arrangement brown, black, blue, white Cable weigth 36,3 g/m Material jacket PUR Shore hardness jacket 90 ± 5 Shore A Freedom from ingredients (jacket) lead-free, cadmium-free, CFC-free, halogen-free, silicone-free Outer-diameter (jacket) 4,5 mm Tolerance outer diameter (sheath) ± 5 % Material wire insulation PP Amount wires 4 Outer diameter insulation 1,25 mm Outer diameter tolerance core insulation ± 5 % Shore hardness wire insulation 70 ± 5 Shore D	Conformity	
Cable identification 634 Cable Type 3 Jacket Color black Type of Certificate cURus Amount stranding 1 Stranding 4 wires twisted wire arrangement brown, black, blue, white Cable weigth 36,3 g/m Material jacket PUR Shore hardness jacket 90 ± 5 Shore A Freedom from ingredients (jacket) lead-free, cadmium-free, CFC-free, halogen-free, silicone-free Outer-diameter (jacket) 4,5 mm Tolerance outer diameter (sheath) ± 5 % Material wire insulation PP Amount wires 4 Outer diameter insulation 1,25 mm Outer diameter tolerance core insulation ± 5 % Shore hardness wire insulation 70 ± 5 Shore D	Product standard	DIN EN 61076-2-101 (M12)
Cable identification 634 Cable Type 3 Jacket Color black Type of Certificate cURus Amount stranding 1 Stranding 4 wires twisted wire arrangement brown, black, blue, white Cable weigth 36,3 g/m Material jacket PUR Shore hardness jacket 90 ± 5 Shore A Freedom from ingredients (jacket) lead-free, cadmium-free, CFC-free, halogen-free, silicone-free Outer-diameter (jacket) 4,5 mm Tolerance outer diameter (sheath) ± 5 % Material wire insulation PP Amount wires 4 Outer diameter insulation 1,25 mm Outer diameter tolerance core insulation ± 5 % Shore hardness wire insulation 70 ± 5 Shore D	Installation Cable	
Cable Type 3 Jacket Color black Type of Certificate cURus Amount stranding 1 Stranding 4 wires twisted wire arrangement brown, black, blue, white Cable weigth 36,3 g/m Material jacket PUR Shore hardness jacket 90 ± 5 Shore A Freedom from ingredients (jacket) lead-free, cadmium-free, CFC-free, halogen-free, silicone-free Outer-diameter (jacket) 4,5 mm Tolerance outer diameter (sheath) ± 5 % Material wire insulation PP Amount wires 4 Outer diameter insulation 1,25 mm Outer diameter tolerance core insulation ± 5 % Shore hardness wire insulation 70 ± 5 Shore D		634
Jacket ColorblackType of CertificatecURusAmount stranding1Stranding4 wires twistedwire arrangementbrown, black, blue, whiteCable weigth36,3 g/mMaterial jacketPURShore hardness jacket90 ± 5 Shore AFreedom from ingredients (jacket)lead-free, cadmium-free, CFC-free, halogen-free, silicone-freeOuter-diameter (jacket)4,5 mmTolerance outer diameter (sheath)± 5 %Material wire insulationPPAmount wires4Outer diameter insulation1,25 mmOuter diameter tolerance core insulation± 5 %Shore hardness wire insulation70 ± 5 Shore D		
Type of Certificate cURus Amount stranding 1 Stranding 4 wires twisted wire arrangement brown, black, blue, white Cable weigth 36,3 g/m Material jacket PUR Shore hardness jacket 90 ± 5 Shore A Freedom from ingredients (jacket) lead-free, cadmium-free, CFC-free, halogen-free, silicone-free Outer-diameter (jacket) 4,5 mm Tolerance outer diameter (sheath) ± 5 % Material wire insulation PP Amount wires 4 Outer diameter insulation 1,25 mm Outer diameter tolerance core insulation ± 5 % Shore hardness wire insulation 70 ± 5 Shore D		
Amount stranding 1 Stranding 4 wires twisted wire arrangement brown, black, blue, white Cable weigth 36,3 g/m Material jacket PUR Shore hardness jacket 90 ± 5 Shore A Freedom from ingredients (jacket) lead-free, cadmium-free, CFC-free, halogen-free, silicone-free Outer-diameter (jacket) 4,5 mm Tolerance outer diameter (sheath) ± 5 % Material wire insulation PP Amount wires 4 Outer diameter insulation 1,25 mm Outer diameter tolerance core insulation ± 5 % Shore hardness wire insulation 70 ± 5 Shore D		
Stranding4 wires twistedwire arrangementbrown, black, blue, whiteCable weigth36,3 g/mMaterial jacketPURShore hardness jacket90 ± 5 Shore AFreedom from ingredients (jacket)lead-free, cadmium-free, CFC-free, halogen-free, silicone-freeOuter-diameter (jacket)4,5 mmTolerance outer diameter (sheath)± 5 %Material wire insulationPPAmount wires4Outer diameter insulation1,25 mmOuter diameter tolerance core insulation± 5 %Shore hardness wire insulation70 ± 5 Shore D	<u></u>	
wire arrangement brown, black, blue, white Cable weigth 36,3 g/m Material jacket PUR Shore hardness jacket 90 ± 5 Shore A Freedom from ingredients (jacket) lead-free, cadmium-free, CFC-free, halogen-free, silicone-free Outer-diameter (jacket) 4,5 mm Tolerance outer diameter (sheath) ± 5 % Material wire insulation PP Amount wires 4 Outer diameter insulation 1,25 mm Outer diameter tolerance core insulation ± 5 % Shore hardness wire insulation 70 ± 5 Shore D		
Cable weigth 36,3 g/m Material jacket PUR Shore hardness jacket 90 ± 5 Shore A Freedom from ingredients (jacket) lead-free, cadmium-free, CFC-free, halogen-free, silicone-free Outer-diameter (jacket) 4,5 mm Tolerance outer diameter (sheath) ± 5 % Material wire insulation PP Amount wires 4 Outer diameter insulation 1,25 mm Outer diameter tolerance core insulation ± 5 % Shore hardness wire insulation 70 ± 5 Shore D	wire arrangement	
Material jacketPURShore hardness jacket 90 ± 5 Shore AFreedom from ingredients (jacket)lead-free, cadmium-free, CFC-free, halogen-free, silicone-freeOuter-diameter (jacket) $4,5$ mmTolerance outer diameter (sheath) ± 5 %Material wire insulationPPAmount wires 4 Outer diameter insulation $1,25$ mmOuter diameter tolerance core insulation ± 5 %Shore hardness wire insulation 70 ± 5 Shore D		
Shore hardness jacket 90 ± 5 Shore A Freedom from ingredients (jacket) lead-free, cadmium-free, CFC-free, halogen-free, silicone-free Outer-diameter (jacket) 4,5 mm Tolerance outer diameter (sheath) ± 5 % Material wire insulation PP Amount wires 4 Outer diameter insulation 1,25 mm Outer diameter tolerance core insulation ± 5 % Shore hardness wire insulation 70 ± 5 Shore D	Material jacket	
Outer-diameter (jacket) 4,5 mm Tolerance outer diameter (sheath) $\pm 5 \%$ Material wire insulation PP Amount wires 4 Outer diameter insulation 1,25 mm Outer diameter tolerance core insulation $\pm 5 \%$ Shore hardness wire insulation 70 ± 5 Shore D	Shore hardness jacket	90 ± 5 Shore A
Tolerance outer diameter (sheath) $\pm 5 \%$ Material wire insulationPPAmount wires4Outer diameter insulation1,25 mmOuter diameter tolerance core insulation $\pm 5 \%$ Shore hardness wire insulation 70 ± 5 Shore D	Freedom from ingredients (jacket)	lead-free, cadmium-free, CFC-free, halogen-free, silicone-free
Tolerance outer diameter (sheath) $\pm 5 \%$ Material wire insulationPPAmount wires4Outer diameter insulation1,25 mmOuter diameter tolerance core insulation $\pm 5 \%$ Shore hardness wire insulation 70 ± 5 Shore D	Outer-diameter (jacket)	
Material wire insulationPPAmount wires4Outer diameter insulation1,25 mmOuter diameter tolerance core insulation± 5 %Shore hardness wire insulation70 ± 5 Shore D		±5%
Outer diameter insulation 1,25 mm Outer diameter tolerance core insulation ± 5 % Shore hardness wire insulation 70 ± 5 Shore D		PP
Outer diameter tolerance core insulation $\pm 5\%$ Shore hardness wire insulation 70 ± 5 Shore D		4
Shore hardness wire insulation 70 ± 5 Shore D	Amount wires	
		1,25 mm
Ingredient freeness wire insulation lead-free, cadmium-free, CFC-free, halogen-free, silicone-free	Outer diameter insulation	
	Outer diameter insulation Outer diameter tolerance core insulation	± 5 %



Amount strands (wire)	42
Diameter of single wires	0,1 mm
Conductor crosssection (wire)	0,34 mm²
Material conductor wire	Stranded copper wire, bare
Conductor type (wire)	strand class 6
Nominal voltage AC max.	300 V
Current load capacity (standard)	to DIN VDE 0298-4
Current load capacity min. wire	4,8 A
Electrical resistance line constant wire	57 Ω/km @ 20 °C
AC withstand voltage (wire - wire)	2,5 kV @ 60 s
Power frequency withstand voltage (wire - jacket)	2,5 kV @ 60 s
Min. operating temperature (static)	-40 °C
Max. operating temperature (fixed)	80 °C / 90 °C @ 10000 h Operation
Operating temperature min. (dynamic)	-25 °C
Operating temperature max. (dynamic)	80 °C / 90 °C @ 10000 h Operation
UV resistance	DIN EN ISO 4892-2 A
Flame resistance	UL 1581 § 1090 IEC 60332-2-2 UL 1581 § 1100 FT2
chemical resistance	Good, application-related testing
Gasoline resistance	Good, application-related testing
Oil resistance	Good, application-related testing DIN EN 60811-404
Bending radius (fixed)	5 x Outer diameter
Bending radius (dynamic)	10 x Outer diameter
No. of bending cycles (C-track)	10 Mio. @ 25 °C
Traversing distance (C-track)	10 m @ 25 °C horizontal
Travel speed (C-track)	3 m/s @ 25 °C
No. of torsion cycles	2 Mio.
Torsion stress	± 180 °/m
Torsion speed	35 cycles/min