

M12 male 0° / M8 female 0° A-cod.

PUR 3x0.25 ye UL/CSA 0.5m

⚠ NOTICE ⚠ PRODUCT IS DISCONTINUED. PLEASE HAVE A LOOK AT THE ALTERNATIVE PRODUCTS.

Male straight - female straight

M12 - M8, 3-pole

Art-No. 7005 - M12 Lite - (plastic hexagonal screw) on request


Art-No. 7005 - M8 Lite - (plastic hexagonal screw) on request

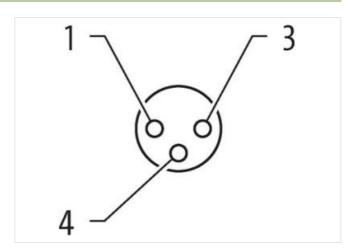
Plastic housings with good resistance against chemicals and oils.

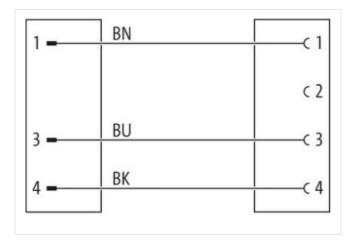
The resistance to aggressive media should be individually tested for your application. Further details on request. Further cable lengths on request.

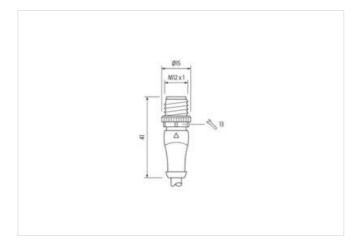
Link to Product

Illustration





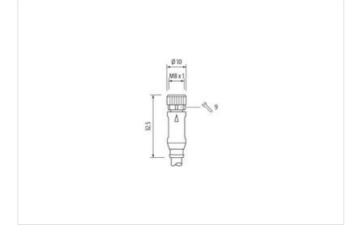






stay connected





Product may differ from Image



Cable length





0,5 m





Side 1	
Tightening torque	0,6 Nm
Mounting method	inserted, screwed
Family construction form	M12
Thread	M12 x 1
suitable for corrugated tube (internal Ø)	10 mm
Coding	A
Material	PUR
Width across flats	SW13
Degree of protection (EN IEC 60529)	IP65, IP66K, IP67
Side 2	
Tightening torque	0,4 Nm
Mounting method	inserted, screwed
Family construction form	M8
Thread	M8 x 1
suitable for corrugated tube (internal Ø)	6,5 mm
Coding	A
Material	PUR
Width across flats	SW9
Commercial data	
ECLASS-6.0	27279218
ECLASS-6.1	27279218
ECLASS-7.0	27279218
ECLASS-8.0	27279218
ECLASS-9.0	27060311
ECLASS-10.1	27060311
ECLASS-11.1	27060311
ECLASS-12.0	27060311
ETIM-5.0	EC001855
customs tariff number	85444290
GTIN	4048879735063



stay connected

Packaging unit	1
Electrical data Supply	
Operating voltage AC max.	50 V
Operating voltage DC max.	60 V
Operating voltage AC (UL-listed)	30 V
Operating voltage DC (UL-listed)	30 V
Current operating per contact max.	4 A
Device protection Electrical	
Additional condition protection degree	inserted, screwed
Pollution Degree	3
Rated surge voltage	1,5 kV
Material group (IEC 60664-1)	
Mechanical data Material data	
·	Makalad
Coating locking	Nickeled
Coating of fitting	nickel plated
Material gasket Locking material	FKM Zinc die-casting
Material screw connection	Zinc die-casting Zinc die-casting
	ZIIIO OIG-OASUIIY
Mechanical data Mounting data	
Mounting method	inserted, screwed, Shaking protection
Environmental characteristics Climatic	
Operating temperature min.	-25 °C
Operating temperature max.	85 °C
Additional condition temperature range	depending on cable quality
Conformity	
ooonnity	
Product standard	DIN EN 61076-2-101 (M12), DIN EN 61076-2-114 (M8)
	DIN EN 61076-2-101 (M12), DIN EN 61076-2-114 (M8)
Product standard Installation Cable	
Product standard Installation Cable Cable identification	DIN EN 61076-2-101 (M12), DIN EN 61076-2-114 (M8) 020 2
Product standard Installation Cable	020
Product standard Installation Cable Cable identification Cable Type Jacket Color	020
Product standard Installation Cable Cable identification Cable Type	020 2 yellow
Product standard Installation Cable Cable identification Cable Type Jacket Color Type of Certificate Amount stranding	020 2 yellow cURus 1
Product standard Installation Cable Cable identification Cable Type Jacket Color Type of Certificate	020 2 yellow cURus
Product standard Installation Cable Cable identification Cable Type Jacket Color Type of Certificate Amount stranding Stranding	020 2 yellow cURus 1 3 wires twisted brown, black, blue
Product standard Installation Cable Cable identification Cable Type Jacket Color Type of Certificate Amount stranding Stranding wire arrangement	020 2 yellow cURus 1 3 wires twisted
Product standard Installation Cable Cable identification Cable Type Jacket Color Type of Certificate Amount stranding Stranding wire arrangement Cable weigth	020 2 yellow cURus 1 3 wires twisted brown, black, blue 26,62 g/m
Product standard Installation Cable Cable identification Cable Type Jacket Color Type of Certificate Amount stranding Stranding wire arrangement Cable weigth Material jacket	020 2 yellow cURus 1 3 wires twisted brown, black, blue 26,62 g/m PUR
Product standard Installation Cable Cable identification Cable Type Jacket Color Type of Certificate Amount stranding Stranding wire arrangement Cable weigth Material jacket Shore hardness jacket	020 2 yellow cURus 1 3 wires twisted brown, black, blue 26,62 g/m PUR 85 ± 5 Shore A
Product standard Installation Cable Cable identification Cable Type Jacket Color Type of Certificate Amount stranding Stranding wire arrangement Cable weigth Material jacket Shore hardness jacket Freedom from ingredients (jacket)	020 2 yellow cURus 1 3 wires twisted brown, black, blue 26,62 g/m PUR 85 ± 5 Shore A lead-free, cadmium-free, CFC-free, silicone-free
Product standard Installation Cable Cable identification Cable Type Jacket Color Type of Certificate Amount stranding Stranding wire arrangement Cable weigth Material jacket Shore hardness jacket Freedom from ingredients (jacket) Outer-diameter (jacket)	020 2 yellow cURus 1 3 wires twisted brown, black, blue 26,62 g/m PUR 85 ± 5 Shore A lead-free, cadmium-free, CFC-free, silicone-free 4,3 mm
Product standard Installation Cable Cable identification Cable Type Jacket Color Type of Certificate Amount stranding Stranding wire arrangement Cable weigth Material jacket Shore hardness jacket Freedom from ingredients (jacket) Outer-diameter (jacket) Tolerance outer diameter (sheath)	020 2 yellow cURus 1 3 wires twisted brown, black, blue 26,62 g/m PUR 85 ± 5 Shore A lead-free, cadmium-free, CFC-free, silicone-free 4,3 mm ± 5 %
Installation Cable Cable identification Cable Type Jacket Color Type of Certificate Amount stranding Stranding wire arrangement Cable weigth Material jacket Shore hardness jacket Freedom from ingredients (jacket) Outer-diameter (jacket) Tolerance outer diameter (sheath) Material wire insulation	020 2 yellow cURus 1 3 wires twisted brown, black, blue 26,62 g/m PUR 85 ± 5 Shore A lead-free, cadmium-free, CFC-free, silicone-free 4,3 mm ± 5 % PVC
Installation Cable Cable identification Cable Type Jacket Color Type of Certificate Amount stranding Stranding wire arrangement Cable weigth Material jacket Shore hardness jacket Freedom from ingredients (jacket) Outer-diameter (jacket) Tolerance outer diameter (sheath) Material wire insulation Amount wires	020 2 yellow cURus 1 3 wires twisted brown, black, blue 26,62 g/m PUR 85 ± 5 Shore A lead-free, cadmium-free, CFC-free, silicone-free 4,3 mm ± 5 % PVC 3
Product standard Installation Cable Cable identification Cable Type Jacket Color Type of Certificate Amount stranding Stranding wire arrangement Cable weigth Material jacket Shore hardness jacket Freedom from ingredients (jacket) Outer-diameter (jacket) Tolerance outer diameter (sheath) Material wire insulation Amount wires Outer diameter insulation	020 2 yellow cURus 1 3 wires twisted brown, black, blue 26,62 g/m PUR 85 ± 5 Shore A lead-free, cadmium-free, CFC-free, silicone-free 4,3 mm ± 5 % PVC 3 1,25 mm
Product standard Installation Cable Cable identification Cable Type Jacket Color Type of Certificate Amount stranding Stranding wire arrangement Cable weigth Material jacket Shore hardness jacket Freedom from ingredients (jacket) Outer-diameter (jacket) Tolerance outer diameter (sheath) Material wire insulation Amount wires Outer diameter insulation Outer diameter tolerance core insulation	020 2 yellow cURus 1 3 wires twisted brown, black, blue 26,62 g/m PUR 85 ± 5 Shore A lead-free, cadmium-free, CFC-free, silicone-free 4,3 mm ± 5 % PVC 3 1,25 mm ± 5 %
Installation Cable Cable identification Cable Type Jacket Color Type of Certificate Amount stranding Stranding wire arrangement Cable weigth Material jacket Shore hardness jacket Freedom from ingredients (jacket) Outer-diameter (jacket) Tolerance outer diameter (sheath) Material wire insulation Amount wires Outer diameter tolerance core insulation Shore hardness wire insulation	020 2 yellow cURus 1 3 wires twisted brown, black, blue 26,62 g/m PUR 85 ± 5 Shore A lead-free, cadmium-free, CFC-free, silicone-free 4,3 mm ± 5 % PVC 3 1,25 mm ± 5 % 43 ± 5 Shore D
Installation Cable Cable identification Cable Type Jacket Color Type of Certificate Amount stranding Stranding wire arrangement Cable weigth Material jacket Shore hardness jacket Freedom from ingredients (jacket) Outer-diameter (jacket) Tolerance outer diameter (sheath) Material wire insulation Amount wires Outer diameter insulation Outer diameter tolerance core insulation Shore hardness wire insulation Material properties wire insulation	020 2 yellow cURus 1 3 wires twisted brown, black, blue 26,62 g/m PUR 85 ± 5 Shore A lead-free, cadmium-free, CFC-free, silicone-free 4,3 mm ± 5 % PVC 3 1,25 mm ± 5 % 43 ± 5 Shore D good machinability
Installation Cable Cable identification Cable Type Jacket Color Type of Certificate Amount stranding Stranding wire arrangement Cable weigth Material jacket Shore hardness jacket Freedom from ingredients (jacket) Outer-diameter (jacket) Tolerance outer diameter (sheath) Material wire insulation Amount wires Outer diameter tolerance core insulation Shore hardness wire insulation Material properties wire insulation Ingredient freeness wire insulation Amount strands (wire) Diameter of single wires	020 2 yellow cURus 1 3 wires twisted brown, black, blue 26,62 g/m PUR 85 ± 5 Shore A lead-free, cadmium-free, CFC-free, silicone-free 4,3 mm ± 5 % PVC 3 1,25 mm ± 5 % 43 ± 5 Shore D good machinability lead-free, cadmium-free, CFC-free, silicone-free
Installation Cable Cable identification Cable Type Jacket Color Type of Certificate Amount stranding Stranding wire arrangement Cable weigth Material jacket Shore hardness jacket Freedom from ingredients (jacket) Outer-diameter (jacket) Tolerance outer diameter (sheath) Material wire insulation Amount wires Outer diameter tolerance core insulation Shore hardness wire insulation Material properties wire insulation Ingredient freeness wire insulation Amount strands (wire)	020 2 yellow cURus 1 3 wires twisted brown, black, blue 26,62 g/m PUR 85 ± 5 Shore A lead-free, cadmium-free, CFC-free, silicone-free 4,3 mm ± 5 % PVC 3 1,25 mm ± 5 % 43 ± 5 Shore D good machinability lead-free, cadmium-free, CFC-free, silicone-free



Conductor type (wire)	strand class 6
Traversing distance (C-track)	5 m @ 25 °C horizontal
Travel speed (C-track)	2 Mio. @ 25 °C
Nominal voltage AC max.	300 V
Current load capacity (standard)	to DIN VDE 0298-4
Current load capacity min. wire	4,5 A
Electrical resistance line constant wire	79 Ω/km @ 20 °C
AC withstand voltage (wire - wire)	2 kV @ 60 s
Power frequency withstand voltage (wire - jacket)	2 kV @ 60 s
Min. operating temperature (static)	-30 °C
Max. operating temperature (fixed)	80 °C
Operating temperature min. (dynamic)	-5 °C
Operating temperature max. (dynamic)	80 °C
Flame resistance	IEC 60332-2-2 UL 1581 § 1090 UL 1581 § 1100 FT2
chemical resistance	Good, application-related testing
Gasoline resistance	Good, application-related testing
Oil resistance	DIN EN 60811-404 Good, application-related testing
Bending radius (fixed)	10 x Outer diameter
Bending radius (dynamic)	15 x Outer diameter