

## M12 male 0° A-cod. / MSUD valve plug A-18mm

PUR 5x0.34 gy UL/CSA+drag ch. 2.5m

MSUD Form A (18 mm) – M12, male straight 24 V DC ±25% LED (yellow/green) for pressure switches

Further cable lengths on request.

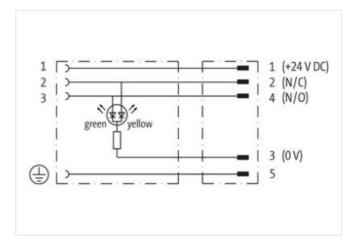
Plastic housings with good resistance against chemicals and oils.

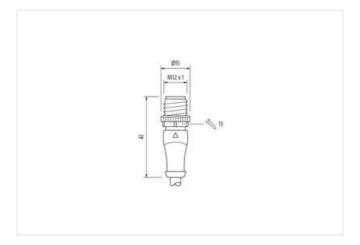
The resistance to aggressive media should be individually tested for your application. Further details on request.

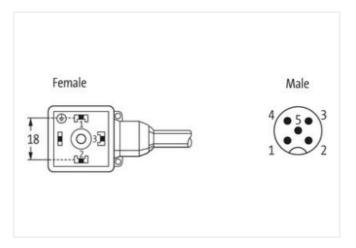
## **Link to Product**

## Illustration



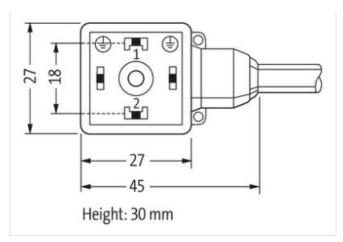








stay connected



Product may differ from Image



| Cable length                              | 2,5 m         |
|---|---------------|
| Side 1                                    |               |
| Tightening torque                         | 0,4 Nm        |
| Family construction form                  | MSUD          |
| Thread                                    | M3            |
| Material                                  | PUR           |
| Degree of protection (EN IEC 60529)       | IP67          |
| Side 2                                    |               |
| Tightening torque                         | 0,6 Nm        |
| Family construction form                  | M12           |
| Thread                                    | M12 x 1       |
| suitable for corrugated tube (internal Ø) | 10 mm         |
| Material                                  | PBT           |
| Width across flats                        | SW13          |
| Degree of protection (EN IEC 60529)       | IP67          |
| Commercial data                           |               |
| ECLASS-6.0                                | 27279218      |
| ECLASS-7.0                                | 27279218      |
| ECLASS-8.0                                | 27279218      |
| ECLASS-9.0                                | 27060311      |
| ECLASS-10.1                               | 27060312      |
| ECLASS-11.1                               | 27060312      |
| ECLASS-12.0                               | 27060312      |
| ETIM-5.0                                  | EC001855      |
| customs tariff number                     | 85444290      |
| GTIN                                      | 4048879322911 |
| Packaging unit                            | 1             |
| Electrical data   Supply                  |               |
| Operating voltage DC                      | 24 V          |
| Operating voltage DC min.                 | 18 V          |
| Operating voltage DC max.                 | 30 V          |
| Current operating per contact max.        | 4 A           |

The information in this Product-PDF has been compiled with the utmost care. Liability for the correctness completeness and topicality of the information is restricted to gross negligence. Version: 2024-05-17



stay connected

| Current consumption max.   | 15 mA   |
|--|---|
| Diagnostics  |   |
| Status indication LED  | green, yellow   |
|  | g-2, y  |
| Device protection   Electrical   |   |
| Additional condition protection degree   | inserted, screwed   |
| Pollution Degree   | 3   |
| Rated surge voltage  | 0,8 kV  |
| Material group (IEC 60664-1)   | I   |
| Mechanical data   Material data  |   |
| Coating locking  | Nickeled  |
| Color housing  | black   |
| Material gasket  | PUR   |
| Material housing   | Plastic   |
| Locking material   | Zinc die-casting  |
| Mechanical data   Mounting data  |   |
| Mounting method  | inserted, screwed   |
| Environmental characteristics   Climatic   |   |
| ·  | 05.00   |
| Operating temperature min.   | -25 °C  |
| Operating temperature max.   | 85 °C   |
| Additional condition temperature range   | depending on cable quality  |
| Important installation notes   |   |
| Note on strain relief  | Protect the connectors by suitable measures from mechanical loads, e.g. by the usage of cable ties.   |
| Note on bending radius   | <b>Attention:</b> Observe the permissible bending radii when laying cables, as the IP protection class can be endangered by excessive bending forces. |
| Installation   Cable   |   |
| Cable identification   | 235   |
| Cable Type   | 3   |
| Jacket Color   | gray  |
| Type of Certificate  | cURus   |
| Amount stranding   | 1   |
| Stranding  | 5 wires around Core filler twisted  |
| Filler   | yes   |
| wire arrangement   | brown, black, blue, white, green-yellow   |
| Cable weigth   | 41,8 g/m  |
| Material jacket  | PUR   |
| Shore hardness jacket  | 90 ± 5 Shore A  |
| Freedom from ingredients (jacket)  | lead-free, cadmium-free, CFC-free, halogen-free, silicone-free  |
| Outer-diameter (jacket)  | 4,8 mm  |
| Tolerance outer diameter (sheath)  | . 5.0/  |
|  | ± 5 %   |
| Material wire insulation   | PP  |
| Material wire insulation  Amount wires   |   |
|  | PP  |
| Amount wires   | PP 5  |
| Amount wires Outer diameter insulation   | PP 5 1,25 mm  |
| Amount wires Outer diameter insulation Outer diameter tolerance core insulation  | PP 5 1,25 mm ± 5 %  |
| Amount wires Outer diameter insulation Outer diameter tolerance core insulation Shore hardness wire insulation   | PP 5 1,25 mm ± 5 % 70 ± 5 Shore D   |
| Amount wires Outer diameter insulation Outer diameter tolerance core insulation Shore hardness wire insulation Ingredient freeness wire insulation   | PP 5 1,25 mm ± 5 % 70 ± 5 Shore D lead-free, cadmium-free, CFC-free, halogen-free   |
| Amount wires Outer diameter insulation Outer diameter tolerance core insulation Shore hardness wire insulation Ingredient freeness wire insulation Amount strands (wire)   | PP 5 1,25 mm ± 5 % 70 ± 5 Shore D lead-free, cadmium-free, CFC-free, halogen-free 42  |
| Amount wires Outer diameter insulation Outer diameter tolerance core insulation Shore hardness wire insulation Ingredient freeness wire insulation Amount strands (wire) Diameter of single wires                                      | PP 5 1,25 mm ± 5 % 70 ± 5 Shore D lead-free, cadmium-free, CFC-free, halogen-free 42 0,1 mm   |
| Amount wires  Outer diameter insulation  Outer diameter tolerance core insulation  Shore hardness wire insulation  Ingredient freeness wire insulation  Amount strands (wire)  Diameter of single wires  Conductor crosssection (wire) | PP  5  1,25 mm  ± 5 %  70 ± 5 Shore D  lead-free, cadmium-free, CFC-free, halogen-free  42  0,1 mm  0,34 mm²  |



| Nominal voltage AC max.                           | 300 V  |
|---|--|
| Current load capacity (standard)                  | to DIN VDE 0298-4                                    |
| Current load capacity min. wire                   | 4,5 A  |
| Electrical resistance line constant wire          | 57 Ω/km @ 20 °C                                      |
| AC withstand voltage (wire - wire)                | 2,5 kV @ 60 s  |
| Power frequency withstand voltage (wire - jacket) | 2,5 kV @ 60 s  |
| Min. operating temperature (static)               | -40 °C   |
| Max. operating temperature (fixed)                | 80 °C / 90 °C @ 10000 h Operation                    |
| Operating temperature min. (dynamic)              | -25 °C   |
| Operating temperature max. (dynamic)              | 80 °C / 90 °C @ 10000 h Operation                    |
| Flame resistance                                  | IEC 60332-2-2   UL 1581 § 1090   UL 1581 § 1100 FT2  |
| chemical resistance                               | Good, application-related testing                    |
| Gasoline resistance                               | Good, application-related testing                    |
| Oil resistance                                    | Good, application-related testing   DIN EN 60811-404 |
| Bending radius (fixed)                            | 5 x Outer diameter                                   |
| Bending radius (dynamic)                          | 10 x Outer diameter                                  |
| Travel speed (C-track)                            | 10 Mio. @ 25 °C                                      |
| No. of torsion cycles                             | 2 Mio.   |
| Torsion stress                                    | ± 180 °/m  |
| Torsion speed                                     | 35 cycles/min  |