

M12 male 0° A-cod. / MSUD valve plug BI-11mm

PUR 3x0.75 ye UL/CSA+drag ch. 4m

MSUD

Form BI (11 mm) - M12, male straight 24 V AC $\pm 20\%$ / DC $\pm 25\%$

LED and suppression

Further cable lengths on request.

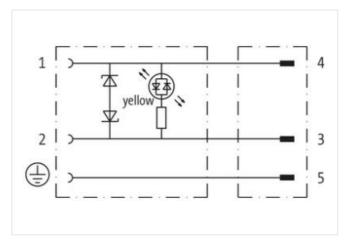
Plastic housings with good resistance against chemicals and oils.

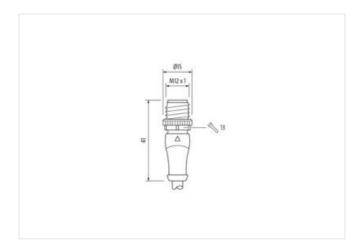
The resistance to aggressive media should be individually tested for your application. Further details on request.

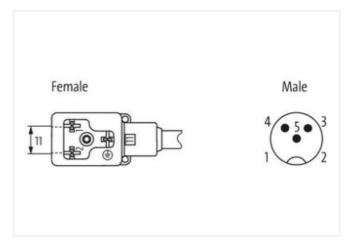
Link to Product

Illustration



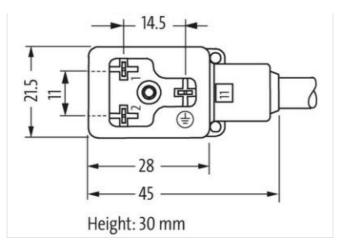








stay connected



Product may differ from Image



Cable length	4 m
Side 1	
Tightening torque	0,4 Nm
Family construction form	MSUD
Thread	M3
No. of poles	3
Degree of protection (EN IEC 60529)	IP67
Side 2	
Tightening torque	0,6 Nm
Family construction form	M12
Thread	M12 x 1
suitable for corrugated tube (internal \emptyset)	10 mm
Coding	A
No. of poles	3
Width across flats	SW13
Degree of protection (EN IEC 60529)	IP67
Commercial data	
ECLASS-6.0	27279218
ECLASS-6.1	27279218
ECLASS-7.0	27279218
ECLASS-8.0	27279218
ECLASS-9.0	27060312
ECLASS-10.1	27060312
ECLASS-11.1	27060312
=0: 100 100	
ECLASS-12.0	27060312
ETIM-5.0	27060312 EC001855
ETIM-5.0 customs tariff number	EC001855 85444290
ETIM-5.0 customs tariff number GTIN	EC001855
ETIM-5.0 customs tariff number	EC001855 85444290
ETIM-5.0 customs tariff number GTIN	EC001855 85444290 4048879446372
ETIM-5.0 customs tariff number GTIN Packaging unit	EC001855 85444290 4048879446372



stay connected

Operating voltage AC	24 V
Operating voltage AC min.	19,2 V
Operating voltage AC max.	28,8 V
Operating voltage DC	24 V
Operating voltage DC min.	18 V
Operating voltage DC max.	30 V
Cut-off peak voltage max.	55 V
Current operating per contact max.	4 A
Diagnostics	
Status indication LED	yellow
Device protection Electrical	
Additional condition protection degree	inserted, screwed
Pollution Degree	3
Rated surge voltage	0,8 kV
Mechanical data Material data	
·	black
Color housing Metavial housing	black
Material housing	Plastic
Mechanical data Mounting data	
Mounting method	inserted, screwed
Environmental characteristics Climatic	
Operating temperature min.	-25 °C
Operating temperature max.	85 °C
Additional condition temperature range	depending on cable quality
Important installation notes	
Note on strain relief	Protect the connectors by suitable measures from mechanical loads, e.g. by the usage of cable ties.
11010 011 011 011 1 1 1 1 1 1 1 1 1 1 1	recording commoders by canada measures from mornamear reads, e.g. by the adags of case and
Note on bending radius	Attention: Observe the permissible bending radii when laying cables, as the IP protection class can be endangered by excessive bending forces.
Note on bending radius Conformity	
<u> </u>	
Conformity Product standard	endangered by excessive bending forces.
Conformity Product standard Installation Cable	endangered by excessive bending forces. DIN EN 61076-2-101 (M12); DIN EN 175301-803 (Ventilstecker)
Conformity Product standard Installation Cable wire arrangement	endangered by excessive bending forces. DIN EN 61076-2-101 (M12); DIN EN 175301-803 (Ventilstecker) black 1, black 2, green-yellow
Conformity Product standard Installation Cable wire arrangement Cable identification	endangered by excessive bending forces. DIN EN 61076-2-101 (M12); DIN EN 175301-803 (Ventilstecker) black 1, black 2, green-yellow 036
Conformity Product standard Installation Cable wire arrangement Cable identification Cable Type	endangered by excessive bending forces. DIN EN 61076-2-101 (M12); DIN EN 175301-803 (Ventilstecker) black 1, black 2, green-yellow 036 3
Conformity Product standard Installation Cable wire arrangement Cable identification Cable Type Printing color of wire insulation	endangered by excessive bending forces. DIN EN 61076-2-101 (M12); DIN EN 175301-803 (Ventilstecker) black 1, black 2, green-yellow 036 3 white (isolation black)
Conformity Product standard Installation Cable wire arrangement Cable identification Cable Type Printing color of wire insulation Jacket Color	endangered by excessive bending forces. DIN EN 61076-2-101 (M12); DIN EN 175301-803 (Ventilstecker) black 1, black 2, green-yellow 036 3 white (isolation black) yellow
Conformity Product standard Installation Cable wire arrangement Cable identification Cable Type Printing color of wire insulation Jacket Color Type of Certificate	endangered by excessive bending forces. DIN EN 61076-2-101 (M12); DIN EN 175301-803 (Ventilstecker) black 1, black 2, green-yellow 036 3 white (isolation black) yellow cURus
Conformity Product standard Installation Cable wire arrangement Cable identification Cable Type Printing color of wire insulation Jacket Color Type of Certificate Amount stranding	endangered by excessive bending forces. DIN EN 61076-2-101 (M12); DIN EN 175301-803 (Ventilstecker) black 1, black 2, green-yellow 036 3 white (isolation black) yellow cURus 1
Conformity Product standard Installation Cable wire arrangement Cable identification Cable Type Printing color of wire insulation Jacket Color Type of Certificate Amount stranding Stranding	endangered by excessive bending forces. DIN EN 61076-2-101 (M12); DIN EN 175301-803 (Ventilstecker) black 1, black 2, green-yellow 036 3 white (isolation black) yellow cURus 1 3 wires twisted
Conformity Product standard Installation Cable wire arrangement Cable identification Cable Type Printing color of wire insulation Jacket Color Type of Certificate Amount stranding Stranding wire arrangement	endangered by excessive bending forces. DIN EN 61076-2-101 (M12); DIN EN 175301-803 (Ventilstecker) black 1, black 2, green-yellow 036 3 white (isolation black) yellow cURus 1 3 wires twisted black 1, black 2, green-yellow
Conformity Product standard Installation Cable wire arrangement Cable identification Cable Type Printing color of wire insulation Jacket Color Type of Certificate Amount stranding Stranding wire arrangement Cable weigth	endangered by excessive bending forces. DIN EN 61076-2-101 (M12); DIN EN 175301-803 (Ventilstecker) black 1, black 2, green-yellow 036 3 white (isolation black) yellow cURus 1 3 wires twisted black 1, black 2, green-yellow 56,1 g/m
Conformity Product standard Installation Cable wire arrangement Cable identification Cable Type Printing color of wire insulation Jacket Color Type of Certificate Amount stranding Stranding wire arrangement Cable weigth Material jacket	endangered by excessive bending forces. DIN EN 61076-2-101 (M12); DIN EN 175301-803 (Ventilstecker) black 1, black 2, green-yellow 036 3 white (isolation black) yellow cURus 1 3 wires twisted black 1, black 2, green-yellow 56,1 g/m PUR
Conformity Product standard Installation Cable wire arrangement Cable identification Cable Type Printing color of wire insulation Jacket Color Type of Certificate Amount stranding Stranding wire arrangement Cable weigth Material jacket Shore hardness jacket	endangered by excessive bending forces. DIN EN 61076-2-101 (M12); DIN EN 175301-803 (Ventilstecker) black 1, black 2, green-yellow 036 3 white (isolation black) yellow cURus 1 3 wires twisted black 1, black 2, green-yellow 56,1 g/m PUR 90 ± 5 Shore A
Conformity Product standard Installation Cable wire arrangement Cable identification Cable Type Printing color of wire insulation Jacket Color Type of Certificate Amount stranding Stranding wire arrangement Cable weigth Material jacket Shore hardness jacket Freedom from ingredients (jacket)	endangered by excessive bending forces. DIN EN 61076-2-101 (M12); DIN EN 175301-803 (Ventilstecker) black 1, black 2, green-yellow 036 3 white (isolation black) yellow cURus 1 3 wires twisted black 1, black 2, green-yellow 56,1 g/m PUR 90 ± 5 Shore A lead-free, cadmium-free, CFC-free, halogen-free, silicone-free
Conformity Product standard Installation Cable wire arrangement Cable identification Cable Type Printing color of wire insulation Jacket Color Type of Certificate Amount stranding Stranding wire arrangement Cable weigth Material jacket Shore hardness jacket Freedom from ingredients (jacket) Outer-diameter (jacket)	endangered by excessive bending forces. DIN EN 61076-2-101 (M12); DIN EN 175301-803 (Ventilstecker) black 1, black 2, green-yellow 036 3 white (isolation black) yellow cURus 1 3 wires twisted black 1, black 2, green-yellow 56,1 g/m PUR 90 ± 5 Shore A lead-free, cadmium-free, CFC-free, halogen-free, silicone-free 5,9 mm
Conformity Product standard Installation Cable wire arrangement Cable identification Cable Type Printing color of wire insulation Jacket Color Type of Certificate Amount stranding Stranding wire arrangement Cable weigth Material jacket Shore hardness jacket Freedom from ingredients (jacket) Outer-diameter (jacket) Tolerance outer diameter (sheath)	endangered by excessive bending forces. DIN EN 61076-2-101 (M12); DIN EN 175301-803 (Ventilstecker) black 1, black 2, green-yellow 036 3 white (isolation black) yellow cURus 1 3 wires twisted black 1, black 2, green-yellow 56,1 g/m PUR 90 ± 5 Shore A lead-free, cadmium-free, CFC-free, halogen-free, silicone-free 5,9 mm ± 5 %
Conformity Product standard Installation Cable wire arrangement Cable identification Cable Type Printing color of wire insulation Jacket Color Type of Certificate Amount stranding Stranding wire arrangement Cable weigth Material jacket Shore hardness jacket Freedom from ingredients (jacket) Outer-diameter (jacket) Tolerance outer diameter (sheath) Material wire insulation	endangered by excessive bending forces. DIN EN 61076-2-101 (M12); DIN EN 175301-803 (Ventilstecker) black 1, black 2, green-yellow 036 3 white (isolation black) yellow cURus 1 3 wires twisted black 1, black 2, green-yellow 56,1 g/m PUR 90 ± 5 Shore A lead-free, cadmium-free, CFC-free, halogen-free, silicone-free 5,9 mm ± 5 % PP
Conformity Product standard Installation Cable wire arrangement Cable identification Cable Type Printing color of wire insulation Jacket Color Type of Certificate Amount stranding Stranding wire arrangement Cable weigth Material jacket Shore hardness jacket Freedom from ingredients (jacket) Outer-diameter (jacket) Tolerance outer diameter (sheath) Material wire insulation Amount wires	endangered by excessive bending forces. DIN EN 61076-2-101 (M12); DIN EN 175301-803 (Ventilstecker) black 1, black 2, green-yellow 036 3 white (isolation black) yellow cURus 1 3 wires twisted black 1, black 2, green-yellow 56,1 g/m PUR 90 ± 5 Shore A lead-free, cadmium-free, CFC-free, halogen-free, silicone-free 5,9 mm ± 5 % PP 3
Conformity Product standard Installation Cable wire arrangement Cable identification Cable Type Printing color of wire insulation Jacket Color Type of Certificate Amount stranding Stranding wire arrangement Cable weigth Material jacket Shore hardness jacket Freedom from ingredients (jacket) Outer-diameter (jacket) Tolerance outer diameter (sheath) Material wire insulation Amount wires Outer diameter insulation	endangered by excessive bending forces. DIN EN 61076-2-101 (M12); DIN EN 175301-803 (Ventilstecker) black 1, black 2, green-yellow 036 3 white (isolation black) yellow cURus 1 3 wires twisted black 1, black 2, green-yellow 56,1 g/m PUR 90 ± 5 Shore A lead-free, cadmium-free, CFC-free, halogen-free, silicone-free 5,9 mm ± 5 % PP 3 1,85 mm
Conformity Product standard Installation Cable wire arrangement Cable identification Cable Type Printing color of wire insulation Jacket Color Type of Certificate Amount stranding Stranding wire arrangement Cable weigth Material jacket Shore hardness jacket Freedom from ingredients (jacket) Outer-diameter (jacket) Tolerance outer diameter (sheath) Material wire insulation Amount wires Outer diameter insulation Outer diameter tolerance core insulation	endangered by excessive bending forces. DIN EN 61076-2-101 (M12); DIN EN 175301-803 (Ventilstecker) black 1, black 2, green-yellow 036 3 white (isolation black) yellow cURus 1 3 wires twisted black 1, black 2, green-yellow 56,1 g/m PUR 90 ± 5 Shore A lead-free, cadmium-free, CFC-free, halogen-free, silicone-free 5,9 mm ± 5 % PP 3 1,85 mm ± 5 %
Conformity Product standard Installation Cable wire arrangement Cable identification Cable Type Printing color of wire insulation Jacket Color Type of Certificate Amount stranding Stranding wire arrangement Cable weigth Material jacket Shore hardness jacket Freedom from ingredients (jacket) Outer-diameter (jacket) Tolerance outer diameter (sheath) Material wire insulation Amount wires Outer diameter insulation	endangered by excessive bending forces. DIN EN 61076-2-101 (M12); DIN EN 175301-803 (Ventilstecker) black 1, black 2, green-yellow 036 3 white (isolation black) yellow cURus 1 3 wires twisted black 1, black 2, green-yellow 56,1 g/m PUR 90 ± 5 Shore A lead-free, cadmium-free, CFC-free, halogen-free, silicone-free 5,9 mm ± 5 % PP 3 1,85 mm



stay connected

Printing color of wire insulation	white (isolation black)
Amount strands (wire)	42
Diameter of single wires	0,15 mm
Conductor crosssection (wire)	0,75 mm ²
Material conductor wire	Stranded copper wire, bare
Conductor type (wire)	strand class 6
Nominal voltage AC max.	300 V
Current load capacity (standard)	to DIN VDE 0298-4
Current load capacity min. wire	12 A
Electrical resistance line constant wire	26 Ω/km @ 20 °C
AC withstand voltage (wire - wire)	2,5 kV @ 60 s
Power frequency withstand voltage (wire - jacket)	2,5 kV @ 60 s
Min. operating temperature (static)	-40 °C
Max. operating temperature (fixed)	80 °C / 90 °C @ 10000 h Operation
Operating temperature min. (dynamic)	-25 °C
Operating temperature max. (dynamic)	80 °C / 90 °C @ 10000 h Operation
Flame resistance	UL 1581 § 1100 FT2 UL 1581 § 1090 IEC 60332-2-2
chemical resistance	Good, application-related testing
Gasoline resistance	Good, application-related testing
Oil resistance	Good, application-related testing DIN EN 60811-404
Bending radius (fixed)	5 x Outer diameter
Bending radius (dynamic)	10 x Outer diameter
No. of bending cycles (C-track)	10 Mio. @ 25 °C
Traversing distance (C-track)	10 m @ 25 °C horizontal
Travel speed (C-track)	3 m/s @ 25 °C
No. of torsion cycles	2 Mio.
Torsion stress	± 180 °/m
Torsion speed	35 cycles/min