

M12 male 90° A-cod. / MSUD valve plug CI-9.4mm

PVC 3x0.75 bk 1.5m

Form CI (9.4 mm) – M12, male 90° 24 V AC ±20% / DC ±25% LED and suppression

Further cable lengths on request.

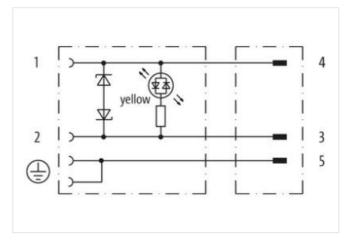
Plastic housings with good resistance against chemicals and oils.

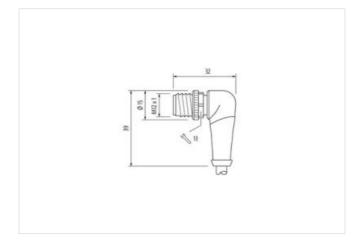
The resistance to aggressive media should be individually tested for your application. Further details on request.

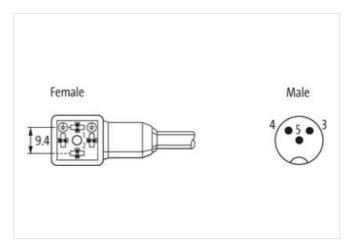
Link to Product

Illustration



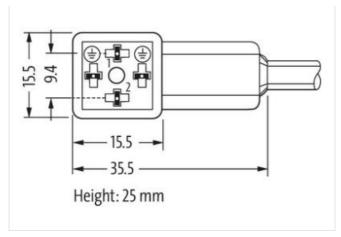








stay connected



Product may differ from Image



Cable length	1,5 m
Side 1	
Tightening torque	0,4 Nm
Thread	M3
Degree of protection (EN IEC 60529)	IP66K, IP67
Side 2	
Tightening torque	0,6 Nm
Thread	M12 x 1
Degree of protection (EN IEC 60529)	IP66K, IP67
Commercial data	
ECLASS-6.0	27061801
customs tariff number	85444290
GTIN	4065909097373
Packaging unit	1
Electrical data	
Capacity CX	20 ms
Electrical data Supply	
Operating voltage AC	24 V
Operating voltage AC min.	19,2 V
Operating voltage AC max.	28,8 V
Operating voltage DC	24 V
Operating voltage DC min.	18 V
Operating voltage DC max.	30 V
Cut-off peak voltage max.	55 V
Current operating per contact max.	4 A
Current consumption max.	12 mA
Diagnostics	
Status indication LED	yellow
Device protection Electrical	
Additional condition protection degree	inserted, screwed
Rated surge voltage	0,8 kV

The information in this Product-PDF has been compiled with the utmost care. Liability for the correctness completeness and topicality of the information is restricted to gross negligence. Version: 2024-05-02



stay connected

olor housing	black
laterial housing	Plastic
Mechanical data Mounting data	
•	
lounting method	inserted, screwed
Environmental characteristics Climatic	
perating temperature min.	-25 °C
perating temperature max.	85 °C
dditional condition temperature range	depending on cable quality
mportant installation notes	
ote on strain relief	Protect the connectors by suitable measures from mechanical loads, e.g. by the usage of cable ties.
ote on bending radius	Attention: Observe the permissible bending radii when laying cables, as the IP protection class can be endangered by excessive bending forces.
nstallation Cable	
able identification	616
able Type	1
rinting color of wire insulation	white (isolation black)
acket Color	black
mount stranding	1
tranding	3 wires twisted
ire arrangement	black 1, black 2, green-yellow
able weigth	61,6 g/m
laterial jacket	PVC
hore hardness jacket	80 ± 5 Shore A
reedom from ingredients (jacket)	lead-free, cadmium-free, CFC-free, silicone-free
outer-diameter (jacket)	5,9 mm
olerance outer diameter (sheath)	±5%
laterial wire insulation	PVC
mount wires	3
uter diameter insulation	1,8 mm
uter diameter tolerance core insulation	± 5 %
hore hardness wire insulation	43 ± 5 Shore D
laterial properties wire insulation	good machinability
gredient freeness wire insulation	lead-free, cadmium-free, CFC-free, silicone-free
rinting color of wire insulation	white (isolation black)
mount strands (wire)	24
iameter of single wires	0,2 mm
onductor crosssection (wire)	0,75 mm²
laterial conductor wire	Stranded copper wire, bare
onductor type (wire)	Strand class 5
lax. rated voltage (conductor - conductor) lax. rated voltage (conductor - ground)	500 V 300 V
urrent load capacity (standard)	to DIN VDE 0298-4
urrent load capacity (standard)	12 A
lectrical resistance line constant wire	12 A 26 Ω/km @ 20 °C
C withstand voltage (wire - wire)	3 kV @ 60 s
ower frequency withstand voltage (wire -	
lin. operating temperature (static)	3 kV @ 60 s -30 °C
lax. operating temperature (static)	70 °C
perating temperature (lixed)	-5 °C
perating temperature min. (dynamic)	70 °C
porasing temperature max. (uynamic)	DIN EN ISO 4892-2 A



Flame resistance	UL 1581 § 1100 FT2 IEC 60332-2-2 UL 1581 § 1090
chemical resistance	Good, application-related testing
Gasoline resistance	Good, application-related testing
Oil resistance	Good, application-related testing DIN EN 60811-404
Bending radius (fixed)	5 x Outer diameter
Bending radius (dynamic)	10 x Outer diameter