

M12 male 0° / M12 female 0° A-cod.

PUR 8x0.25 bk UL/CSA+drag ch. 5m

Male straight - female straight

M12 - M12, 8-pole

Art-No. 7005 - M12 Lite - (plastic hexagonal screw) on request

Plastic housings with good resistance against chemicals and oils.

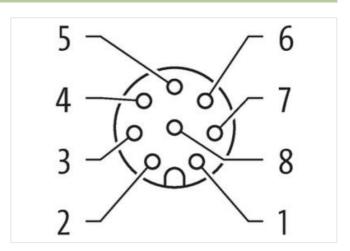
The resistance to aggressive media should be individually tested for your application. Further details on request.

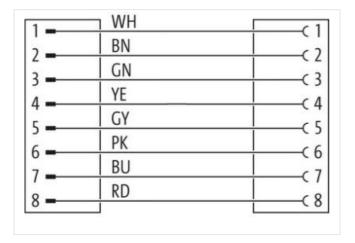
Further cable lengths on request.

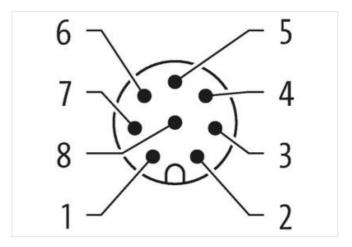
Link to Product

Illustration



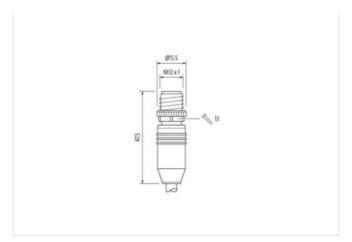


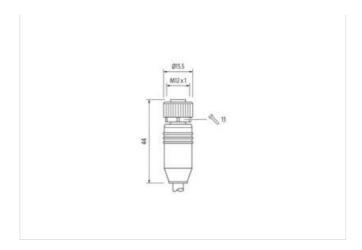






stay connected





Product may differ from Image





Cable length	5 m
Side 1	
Mounting method	inserted, screwed
Coating contact	gold plated
Family construction form	M12
Material contact	Copper alloy
No. of poles	8
Side 2	
Mounting method	inserted, screwed
Coating contact	gold plated
Family construction form	M12
Material contact	Copper alloy
No. of poles	8
Commercial data	
ECLASS-6.0	27279218
ECLASS-6.1	27279218
ECLASS-7.0	27279218
ECLASS-8.0	27279218
ECLASS-9.0	27060311
ECLASS-10.1	27060311
ECLASS-11.1	27060311
ECLASS-12.0	27060311
ETIM-5.0	EC001855
customs tariff number	85444290
GTIN	4048879561297
Packaging unit	1
Electrical data Supply	
Operating voltage AC max.	30 V
Operating voltage DC max.	30 V
Device protection Electrical	
Pollution Degree	3



stay connected

Rated surge voltage	0,8 kV
Material group (IEC 60664-1)	I
Environmental characteristics Climatic	
Operating temperature min.	-25 °C
Operating temperature max.	85 °C
Additional condition temperature range	depending on cable quality
Important installation notes	
Note on strain relief	Protect the connectors by suitable measures from mechanical loads, e.g. by the usage of cable ties.
Note on bending radius	Attention: Observe the permissible bending radii when laying cables, as the IP protection class can be endangered by excessive bending forces.
Installation Cable	
Cable identification	722
Cable Type	3
Jacket Color	black
Type of Certificate	cURus
Amount stranding	1
	8 wires around Core filler twisted
Stranding	
Filler	yes
wire arrangement	brown, white, red, blue, pink, gray, yellow, green
Cable weigth	58,3 g/m
Material jacket	PUR
Shore hardness jacket	90 ± 5 Shore A
Freedom from ingredients (jacket)	lead-free, cadmium-free, CFC-free, halogen-free, silicone-free
Outer-diameter (jacket)	5,8 mm
Tolerance outer diameter (sheath)	± 5 %
Material wire insulation	PP
Amount wires	8
Outer diameter insulation	1,2 mm
Outer diameter tolerance core insulation	± 5 %
Shore hardness wire insulation	70 ± 5 Shore D
Ingredient freeness wire insulation	lead-free, cadmium-free, CFC-free, halogen-free, silicone-free
Amount strands (wire)	32
Diameter of single wires	0,1 mm
Conductor crosssection (wire)	0,25 mm ²
Material conductor wire	
	Stranded copper wire, bare
Conductor type (wire)	strand class 6
Traversing distance (C-track)	10 m @ 25 °C horizontal
Nominal voltage AC max.	300 V
Current load capacity (standard)	to DIN VDE 0298-4
	3 A
Current load capacity min. wire	
Electrical resistance line constant wire	79 Ω/km @ 20 °C
Electrical resistance line constant wire AC withstand voltage (wire - wire)	79 Ω/km @ 20 °C 2,5 kV @ 60 s
Electrical resistance line constant wire AC withstand voltage (wire - wire) Power frequency withstand voltage (wire - jacket)	2,5 kV @ 60 s 2,5 kV @ 60 s
Electrical resistance line constant wire AC withstand voltage (wire - wire) Power frequency withstand voltage (wire - jacket) Min. operating temperature (static)	2,5 kV @ 60 s
Electrical resistance line constant wire AC withstand voltage (wire - wire) Power frequency withstand voltage (wire - jacket) Min. operating temperature (static) Max. operating temperature (fixed)	2,5 kV @ 60 s 2,5 kV @ 60 s
Electrical resistance line constant wire AC withstand voltage (wire - wire) Power frequency withstand voltage (wire - jacket) Min. operating temperature (static)	2,5 kV @ 60 s 2,5 kV @ 60 s -40 °C
Electrical resistance line constant wire AC withstand voltage (wire - wire) Power frequency withstand voltage (wire - jacket) Min. operating temperature (static) Max. operating temperature (fixed)	2,5 kV @ 60 s 2,5 kV @ 60 s -40 °C 80 °C / 90 °C @ 10000 h Operation
Electrical resistance line constant wire AC withstand voltage (wire - wire) Power frequency withstand voltage (wire - jacket) Min. operating temperature (static) Max. operating temperature (fixed) Operating temperature min. (dynamic)	2,5 kV @ 60 s 2,5 kV @ 60 s -40 °C 80 °C / 90 °C @ 10000 h Operation -25 °C
Electrical resistance line constant wire AC withstand voltage (wire - wire) Power frequency withstand voltage (wire - jacket) Min. operating temperature (static) Max. operating temperature (fixed) Operating temperature min. (dynamic) Operating temperature max. (dynamic)	2,5 kV @ 60 s 2,5 kV @ 60 s -40 °C 80 °C / 90 °C @ 10000 h Operation -25 °C 80 °C / 90 °C @ 10000 h Operation
Electrical resistance line constant wire AC withstand voltage (wire - wire) Power frequency withstand voltage (wire - jacket) Min. operating temperature (static) Max. operating temperature (fixed) Operating temperature min. (dynamic) Operating temperature max. (dynamic) UV resistance	2,5 kV @ 60 s 2,5 kV @ 60 s -40 °C 80 °C / 90 °C @ 10000 h Operation -25 °C 80 °C / 90 °C @ 10000 h Operation DIN EN ISO 4892-2 A
Electrical resistance line constant wire AC withstand voltage (wire - wire) Power frequency withstand voltage (wire - jacket) Min. operating temperature (static) Max. operating temperature (fixed) Operating temperature min. (dynamic) Operating temperature max. (dynamic) UV resistance Flame resistance	2,5 kV @ 60 s 2,5 kV @ 60 s -40 °C 80 °C / 90 °C @ 10000 h Operation -25 °C 80 °C / 90 °C @ 10000 h Operation DIN EN ISO 4892-2 A IEC 60332-2-2 UL 1581 § 1100 FT2 UL 1581 § 1090



Bending radius (fixed)	5 x Outer diameter
Bending radius (dynamic)	10 x Outer diameter
Travel speed (C-track)	10 Mio. @ 25 °C
No. of torsion cycles	2 Mio.
Torsion stress	± 180 °/m
Torsion speed	35 cycles/min