

MSUD double valve BI-11mm with cable

PUR 4x0.75 gy UL/CSA 10m

Form BI (11 mm) 24 V AC ±20% / DC ±25% LED and suppression Connection cable L = 150 mm Further cable lengths on request.

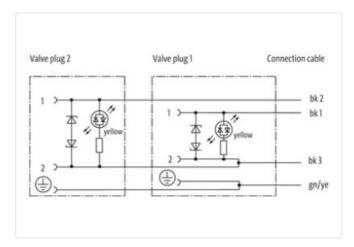
Plastic housings with good resistance against chemicals and oils.

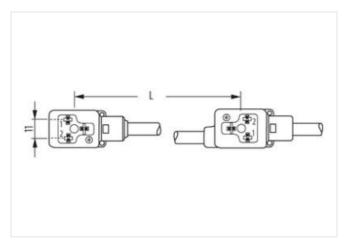
The resistance to aggressive media should be individually tested for your application. Further details on request.

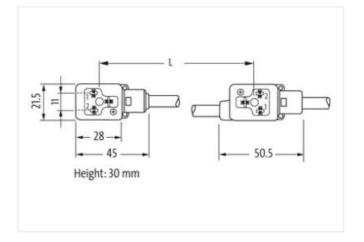
Link to Product

Illustration









Product may differ from Image



Cable length 10 m

Side 1

0,4 Nm Tightening torque

The information in this Product-PDF has been compiled with the utmost care.

Liability for the correctness completeness and topicality of the information is restricted to gross negligence. Version: 2024-05-19



stay connected

Commercial data	Thread	M3
Commercial data	Side 2	
Commercial data	Tightening torque	0.4 Nm
ECILASS-6.0 27279218 ECILASS-7.1 27279218 ECILASS-7.0 27279218 ECILASS-8.0 27279218 ECILASS-8.0 27090312 ECILASS-10.1 27090312 ECILASS-11.1 27090312 ECILASS-12.0 27090312 ETIM-5.0 ECO01855 CURRENT OF MARKED	Thread	·
ECILASS-6.0 27279218 ECILASS-7.1 27279218 ECILASS-7.0 27279218 ECILASS-8.0 27279218 ECILASS-8.0 27090312 ECILASS-10.1 27090312 ECILASS-11.1 27090312 ECILASS-12.0 27090312 ETIM-5.0 ECO01855 CURRENT OF MARKED	Commercial data	
ECLASS-6.1 27279218 ECLASS-7.0 2779218 ECLASS-8.0 27279218 ECLASS-9.0 27660312 ECLASS-10.1 27660312 ECLASS-11.1 27960312 ECLASS-12.0 27760312 ECLASS-17.1 27060312 ECLASS-17.0 27060312 ECLASS-17.1 47060312 ECLASS-17.0 27060312 ECLASS-17.1 47060312 EVELOPICAL ACCOUNTS 4707031 Operating voltage AC 24 V Operating voltage AC max. 28 V Operatin		07070040
EGLASS-7.0 27279218 EGLASS-8.0 27279218 EGLASS-9.0 27060312 EGLASS-10.1 27060312 EGLASS-12.0 27060312 EGLASS-12.0 27060312 ETIM-5.0 EGD0855 cuations failf number 85444290 GTIN 4048878425704 Packaging unit 1 Electrical data Supply Capacity CX 20 ms Electrical data Supply Supply Capacity QX 20 ms Electrical data Supply Supply Operating voltage AC min. 19.2 V Operating voltage AC min. 19.2 V Operating voltage AC min. 19.2 V Operating voltage DC min. 18 V Operating voltage DC min. 18 V Operating voltage DC min. 18 V Outred to pack voltage max. 35 V Current operating per contact max. 4 A Outred to pack voltage max. 12 mA Diagnostics State, indication LED State in Microstion (EN IEC 60629) </td <td></td> <td></td>		
ECLASS 8.0 27279218 ECLASS 9.0 27060312 ECLASS 1.1 27060312 ECLASS 1.2.0 27060312 ECLASS 1.2.0 27060312 ECHASS 1.2.0 E0001805 customs staff number 85444280 GTIN 4048878425704 Packaging unit 1 Electrical data ************************************		
ECLASS-9.0 27960912 ECLASS-9.0.1 27060912 ECLASS-11.1 27060912 ECLASS-12.0 27060912 ECLASS-12.0 27060912 ECLASS-17.1 400607942 GUIND 65444290 GTIN 4048079425704 Packaging unit 1 Electrical data Capacity CX Capacity CA Capacity CA Capacity CA Capacity CA Capacity CA Capacity Ca		
ECLASS-10.1 27060312 ECLASS-11.0 27060312 ECLASS-12.0 27060312 ETIM-5.0 EC001855 customs tariff rumber 85444280 GTIN 4048879425704 Packaging unit 1 Electrical data Electrical data Capacity CX 20 ms Electrical data Supply Poperating voltage AC Operating voltage AC min. 19.2 V Operating voltage AC max. 28.8 V Operating voltage AC max. 28.8 V Operating voltage AC max. 30 V Operating voltage DC max. 30 V Cut-off peak voltage max. 55 V Cut-off peak voltage max. 12 mA Uniformation of per contact max. 4 A Cut-off peak voltage max. 55 V Status indical number yallow Degree of protection (ENEC 60529) 1969 Device protection [Electrical yallow Degree of protection (ENEC 60529) 1967 Additional condition protection degree inserted, screwed Mechanical da		
ECLASS-1.1.1 27060312 ECLASS-12.0 27060312 ETIM 5.0 EC001855 customs tariff number 85444290 GTIN 4048979425704 Packaging unl 1 Electrical data Capacity CX 20 ms Electrical data Supply Poperating voltage AC Operating voltage AC min. 19.2 V Operating voltage AC min. 19.2 V Operating voltage DC max. 28.8 V Operating voltage DC min. 18 V Operating voltage DC max. 30 V Current operating per contact max. 4 A Current operating per contact max. 1 EmA Diagnostics Status indication LED Perege of protection Electrical Perege of protection Electrical Begree of protection Electrical Perege of protection Electrical Mechanical data Mauriting data Inserted, screwed Material housing Plastic Mechanical data Mounting data Inserted, screwed Mechanical data Mounting data Inserted, screwed Environmental		
ECLASS-12.0 27060312 ETIMS.0 EC001855 customs farfi mumber 3544290 GTIN 4048879425704 Packaging unit 1 Electrical data Electrical data Electrical data Supply V Operating voltage AC 24 V Operating voltage AC max. 28,8 Y Operating voltage AC max. 28,8 Y Operating voltage DC max. 30 V Operating voltage DC max. 30 V Operating voltage DC max. 30 V Cut-off peak voltage max. 55 V Current operating per contact max. 4 A Current operating per contact max. 4 A Current operating per contact max. 4 A Current operating per contact max. 4 Probability of the control operating per contact max. Status indication LED yellow Degree of protection [Electrical Place Degree of protection (EN IEC 60529) IP67 Additional condition protection degree 0,8 kV Mechanical data Mounting data Macra housing Macra for thousin		
ETIM-5.0 EC001855 customs tariff rumber 85444290 GTIN 4048879425704 Packaging unit 1 Electrical data Valority Capacity CX 20 ms Electrical data Supply Valority Operating voltage AC 24 V Operating voltage AC min. 19.2 V Operating voltage AC min. 19.2 V Operating voltage DC min. 18 V Operating voltage DC min. 18 V Operating voltage DC min. 18 V Current operating per contact max. 4 A Current operating per contact max. 4 A Valurent operating per contact max. 4 A Device protection [Electrical yellow Persect protection [En Electrical yellow Device protection [En Electrical yellow Mechanical data [Material data yellow Mechanical data [Mounting data yellow		
customs tariff number 85444290 GTIN 4048879425704 4048879425704 Packaging unit 1 Electrical data Capacity CX 20 ms Electrical data Supply Operating voltage AC 24 V Operating voltage AC min. 192 V Operating voltage AC max. 28.8 V Operating voltage AC max. 28.8 V Operating voltage DC min. 19 V Operating voltage DC min. 19 V Operating voltage DC max. 30 V Operating voltage DC max. 30 V Operating voltage DC max. 4 A Current operating per contact max. 4 A Current operating per contact max. 4 A Current consumption max. 12 mA Diagnostics Status indication LED yellow Device protection [Electrical Degree of protection [Electrical Oberation voltage max ob 8 kV Additional condition protection degree inserted, screwed Rated surge voltage oldata Material data Mechanical data Mounting data Mechanical data M		
CTIN 4048879425704 Packaging unit 1 Electrical data Capacity CX 20 ms Electrical data Supply Coperating voltage AC 24 V Operating voltage AC min. 19.2 V Operating voltage AC min. 19.2 V Operating voltage DC min. 18 V Operating voltage DC min. 18 V Operating voltage DC min. 18 V Operating voltage DC max. 30 V Current consumption max. 55 V Current consumption max. 12 mA Diagnostics Status indication LED yellow Device protection Electrical yellow Device protection (EN IEC 68529) IP67 Additional condition protection degree inserted, screwed Ratio and Material Material data Machanical data Material Material data Mechanical data Material Material data Machanical data Mounting data Mechanical data Mounting data Inserted, screwed Environmental characteristics Climatic Operating temperature min. -25 °C Operating temperature max. 85 °C		
Packaging unit Electrical data Capacity CX 20 ms Electrical data Supply Operating voltage AC 24 V Operating voltage AC min. 19,2 V Operating voltage AC min. 19,2 V Operating voltage AC min. 28,8 V Operating voltage DC 24 V Operating voltage DC min. 18 V Operating voltage DC min. 18 V Operating voltage DC min. 18 V Operating voltage DC max. 30 V Out-off peak voltage max. 55 V Ourrent operating per contact max. 4 A Ourrent consumption max. 12 mA Diagnosities Total Consumption Max. 12 mA Diagnosities Degree of protection Electrical Degree of protection Electrical Degree of protection (EN IEC 60529) IP67 Additional condition protestion degree inserted, screwed Rated surge voltage Alex Mechanical data Material data Mechanical data Material data Mechanical data Mounting data Mechanical d		
Electrical data Supply Poerating voltage AC		
Electrical data Supply Operating voltage AC 24 V Operating voltage AC min. 19.2 V Operating voltage AC max. 28.8 V Operating voltage DC min. 18 V Current consumption max. 55 V Current operating per contact max. 4 A Current consumption max. 12 mA Diagnostics Status indication LED yellow Device protection Electrical Degree of protection Electrical Degree of protection (EN IEC 60529) IP67 Additional condition protection degree inserted, screwed Rated surge voltage		<u>'</u>
Peter Pete		
Operating voltage AC min. 19.2 V Operating voltage AC min. 19.2 V Operating voltage DC max. 28.8 V Operating voltage DC min. 18 V Operating voltage DC max. 30 V Cut-off peak voltage max. 55 V Current consumption per contact max. 4 A Current consumption max. 12 mA Diagnostics Status indication LED yellow Device protection Electrical Degree of protection Electrical 1967 Additional condition protection degree inserted, screwed Rated surge voltage 0,8 kV Mechanical data Material data Velación housing Mechanical data Mounting data Plastic Mechanical data Mounting data Inserted, screwed Environmental characteristics Climatic Coperating temperature min. -25 °C Operating temperature min. -25 °C Operating temperature many depending on cable quality Important installation notes Protect the connectors by suitable measures from mechanical loads, e.g. by the usage of cable ties. Note on stra	Capacity CX	20 ms
Operating voltage AC min. 19,2 V Operating voltage AC max. 28,8 V Operating voltage DC 24 V Operating voltage DC min. 18 V Operating voltage DC max. 30 V Cut-off peak voltage max. 55 V Current consumption max. 12 mA Diagnostics Status indication LED yellow Device protection Electrical Degree of protection (EN IEC 60529) IP67 Additional condition protection degree inserted, screwed Atterial housing black Mechanical data Material data Color housing black Mechanical data Mounting data Mounting method inserted, screwed Environmental characteristics Climate Environmental characteristics Climate Operating temperature min. 25 °C Operating temperature max. 85 °C Additional condition temperature range depending on cable quality Important installation notes Note on strain relief Protection class can be endangered by excessive bending forces.	Electrical data Supply	
Operating voltage AC max. 28.8 V Operating voltage DC 24 V Operating voltage DC min. 18 V Operating voltage DC max. 30 V Cut-off peak voltage max. 55 V Current operating per contact max. 4 A Current consumption max. 12 mA Diagnostics Status indication LED yellow Device protection Electrical Degree of protection Electrical Degree of protection Electrical Degree of protection protection degree inserted, screwed Rated surge voltage 0.8 kV Mechanical data Material data Color housing black Material housing Plastic Mechanical data Mounting data Munuting method inserted, screwed Environmental characteristics Climatic Operating temperature min25 °C Operating temperature max. 85 °C Additional condition temperature range depending on cable quality Important installation notes Note on strain relief Protect the connectors by suitable measures from mechanical loads, e.g. by the usage of cable ties. Attention: Observe the permissible bending radii when laying cables, as the IP protection class can be endangered by excessive bending forces.	Operating voltage AC	24 V
Operating voltage DC min. 18 V Operating voltage DC min. 18 V Operating voltage DC max. 30 V Cut-off peak voltage max. 55 V Current operating per contact max. 4 A Current consumption max. 12 mA Diagnostics Status indication LED yellow Device protection Electrical Degree of protection (EN IEC 60529) IP67 Additional condition protection degree inserted, screwed Rated surge voltage 0,8 kV Mechanical data Material data Color housing black Material housing Plastic Mechanical data Mounting data Mounting method inserted, screwed Environmental characteristics Climatic Operating temperature min. 25 °C Operating temperature max. 85 °C Additional condition temperature range depending on cable quality Important installation notes Note on strain relief Protection class can be endangered by excessive bending forces.	Operating voltage AC min.	19,2 V
Operating voltage DC min. 18 V Operating voltage DC max. 30 V Out-off peak voltage max. 55 V Out-off peak voltage max. 4 A Current operating per contact max. 4 A Current consumption max. 12 mA Diagnostics Status indication LED yellow Device protection Electrical Degree of protection Electrical Degree of protection (EN IEC 60529) IP67 Additional condition protection degree inserted, screwed Rated surge voltage 0,8 kV Mechanical data Material data Color housing black Material housing Plastic Mechanical data Mounting data Mounting method inserted, screwed Environmental characteristics Climatic Operating temperature min25 °C Operating temperature max. 85 °C Additional condition temperature range depending on cable quality Important installation notes Note on strain relief Protection class can be endangered by excessive bending forces.	Operating voltage AC max.	28,8 V
Operating voltage DC max. 55 V Current operating per contact max. 4 A Current consumption max. 12 mA Diagnostics Status indication LED yellow Device protection Electrical Degree of protection (EN IEC 60529) IP67 Additional condition protection degree inserted, screwed Rated surge voltage 0,8 kV Mechanical data Material data Color housing black Material housing Plastic Mechanical data Mounting data Mounting method inserted, screwed Environmental characteristics Climatic Operating temperature min25 °C Operating temperature max. 85 °C Additional condition notes Note on strain relief Protection class can be endangered by excessive bending radii when laying cables, as the IP protection class can be endangered by excessive bending forces.	Operating voltage DC	24 V
Cut-off peak voltage max. 55 V Current operating per contact max. 4 A Current consumption max. 12 mA Diagnostics Status indication LED yellow Device protection Electrical Degree of protection (EN IEC 60529) IP67 Additional condition protection degree inserted, screwed Rated surge voltage 0,8 kV Mechanical data Material data Color housing black Material housing Plastic Mechanical data Mounting data Mounting method inserted, screwed Environmental characteristics Climatic Operating temperature min. 25 °C Operating temperature max. 85 °C Additional condition notes Important installation notes Note on strain relief Protect the connectors by suitable measures from mechanical loads, e.g. by the usage of cable ties. Attention: Observe the permissible bending radii when laying cables, as the IP protection class can be endangered by excessive bending forces.	Operating voltage DC min.	18 V
Current operating per contact max. 12 mA Diagnostics Status indication LED yellow	Operating voltage DC max.	30 V
Current consumption max. 12 mA Diagnostics Status indication LED yellow Device protection Electrical Degree of protection (EN IEC 60529) IP67 Additional condition protection degree inserted, screwed Rated surge voltage 0,8 kV Mechanical data Material data Color housing black Material housing Plastic Mechanical data Mounting data Mounting method inserted, screwed Environmental characteristics Climatic Operating temperature min25 °C Operating temperature max. 85 °C Additional condition notes Note on strain relief Protect the connectors by suitable measures from mechanical loads, e.g. by the usage of cable ties. Attention: Observe the permissible bending radii when laying cables, as the IP protection class can be endangered by excessive bending forces.	Cut-off peak voltage max.	55 V
Status indication LED yellow Pevice protection Electrical Degree of protection (EN IEC 60529) IP67 Additional condition protection degree inserted, screwed Rated surge voltage 0,8 kV Mechanical data Material data Color housing black Material housing Plastic Mechanical data Mounting data Mounting method inserted, screwed Environmental characteristics Climatic Operating temperature min25 °C Operating temperature max. 85 °C Additional condition temperature range depending on cable quality Important installation notes Note on strain relief Protect the connectors by suitable measures from mechanical loads, e.g. by the usage of cable ties. Attention: Observe the permissible bending radii when laying cables, as the IP protection class can be endangered by excessive bending forces.	Current operating per contact max.	4 A
Status indication LED yellow Pevice protection Electrical Degree of protection (EN IEC 60529) IP67 Additional condition protection degree inserted, screwed Rated surge voltage 0,8 kV Mechanical data Material data Color housing black Material housing Plastic Mechanical data Mounting data Mounting method inserted, screwed Environmental characteristics Climatic Operating temperature min25 °C Operating temperature max. 85 °C Additional condition temperature range depending on cable quality Important installation notes Note on strain relief Protect the connectors by suitable measures from mechanical loads, e.g. by the usage of cable ties. Attention: Observe the permissible bending radiiw when laying cables, as the IP protection class can be endangered by excessive bending forces.	Current consumption max.	12 mA
Device protection Electrical Degree of protection (EN IEC 60529) IP67 Additional condition protection degree inserted, screwed Rated surge voltage 0,8 kV Mechanical data Material data Color housing black Material housing Plastic Mechanical data Mounting data Mounting method inserted, screwed Environmental characteristics Climatic Operating temperature min25 °C Operating temperature max. 85 °C Additional condition temperature range depending on cable quality Important installation notes Note on strain relief Protect the connectors by suitable measures from mechanical loads, e.g. by the usage of cable ties. Note on bending radius Attention: Observe the permissible bending radii when laying cables, as the IP protection class can be endangered by excessive bending forces.	Diagnostics	
Device protection Electrical Degree of protection (EN IEC 60529) IP67 Additional condition protection degree inserted, screwed Rated surge voltage 0,8 kV Mechanical data Material data Color housing black Material housing Plastic Mechanical data Mounting data Mounting method inserted, screwed Environmental characteristics Climatic Operating temperature min25 °C Operating temperature max. 85 °C Additional condition temperature range depending on cable quality Important installation notes Note on strain relief Protect the connectors by suitable measures from mechanical loads, e.g. by the usage of cable ties. Note on bending radius Attention: Observe the permissible bending radii when laying cables, as the IP protection class can be endangered by excessive bending forces.	Status indication LED	vellow
Degree of protection (EN IEC 60529) IP67 Additional condition protection degree inserted, screwed Rated surge voltage 0,8 kV Mechanical data Material data Color housing black Material housing Plastic Mechanical data Mounting data Mounting method inserted, screwed Environmental characteristics Climatic Operating temperature min25 °C Operating temperature max. 85 °C Additional condition temperature range depending on cable quality Important installation notes Note on strain relief Protect the connectors by suitable measures from mechanical loads, e.g. by the usage of cable ties. Attention: Observe the permissible bending radii when laying cables, as the IP protection class can be endangered by excessive bending forces.	Device protection Flectrical	•
Additional condition protection degree inserted, screwed Rated surge voltage 0,8 kV Mechanical data Material data Color housing black Material housing Plastic Mechanical data Mounting data Mounting method inserted, screwed Environmental characteristics Climatic Operating temperature min25 °C Operating temperature max. 85 °C Additional condition temperature range depending on cable quality Important installation notes Note on strain relief Protect the connectors by suitable measures from mechanical loads, e.g. by the usage of cable ties. Attention: Observe the permissible bending radii when laying cables, as the IP protection class can be endangered by excessive bending forces.		IDC7
Rated surge voltage 0,8 kV Mechanical data Material data Color housing black Material housing Plastic Mechanical data Mounting data Mounting method inserted, screwed Environmental characteristics Climatic Operating temperature min25 °C Operating temperature max. 85 °C Additional condition temperature range depending on cable quality Important installation notes Note on strain relief Protect the connectors by suitable measures from mechanical loads, e.g. by the usage of cable ties. Attention: Observe the permissible bending radii when laying cables, as the IP protection class can be endangered by excessive bending forces.		
Mechanical data Material data Color housing black Material housing Plastic Mechanical data Mounting data Mounting method inserted, screwed Environmental characteristics Climatic Operating temperature min25 °C Operating temperature max. 85 °C Additional condition temperature range depending on cable quality Important installation notes Note on strain relief Protect the connectors by suitable measures from mechanical loads, e.g. by the usage of cable ties. Attention: Observe the permissible bending radii when laying cables, as the IP protection class can be endangered by excessive bending forces.	<u>_</u>	
Color housing black Material housing Plastic Mechanical data Mounting data Mounting method inserted, screwed Environmental characteristics Climatic Operating temperature min25 °C Operating temperature max. 85 °C Additional condition temperature range depending on cable quality Important installation notes Note on strain relief Protect the connectors by suitable measures from mechanical loads, e.g. by the usage of cable ties. Attention: Observe the permissible bending radii when laying cables, as the IP protection class can be endangered by excessive bending forces.		0,0 NT
Material housing Plastic Mechanical data Mounting data Mounting method inserted, screwed Environmental characteristics Climatic Operating temperature min25 °C Operating temperature max. 85 °C Additional condition temperature range depending on cable quality Important installation notes Note on strain relief Protect the connectors by suitable measures from mechanical loads, e.g. by the usage of cable ties. Note on bending radius Attention: Observe the permissible bending radii when laying cables, as the IP protection class can be endangered by excessive bending forces.	·	
Mounting method inserted, screwed Environmental characteristics Climatic Operating temperature min25 °C Operating temperature max. 85 °C Additional condition temperature range depending on cable quality Important installation notes Note on strain relief Protect the connectors by suitable measures from mechanical loads, e.g. by the usage of cable ties. Note on bending radius Attention: Observe the permissible bending radii when laying cables, as the IP protection class can be endangered by excessive bending forces.	=	
Mounting method inserted, screwed Environmental characteristics Climatic Operating temperature min25 °C Operating temperature max. 85 °C Additional condition temperature range depending on cable quality Important installation notes Note on strain relief Protect the connectors by suitable measures from mechanical loads, e.g. by the usage of cable ties. Note on bending radius Attention: Observe the permissible bending radii when laying cables, as the IP protection class can be endangered by excessive bending forces.	Material housing	Plastic
Environmental characteristics Climatic Operating temperature min. Operating temperature max. 85 °C Additional condition temperature range depending on cable quality Important installation notes Note on strain relief Protect the connectors by suitable measures from mechanical loads, e.g. by the usage of cable ties. Note on bending radius Attention: Observe the permissible bending radii when laying cables, as the IP protection class can be endangered by excessive bending forces.	Mechanical data Mounting data	
Operating temperature min. -25 °C Operating temperature max. 85 °C Additional condition temperature range depending on cable quality Important installation notes Note on strain relief Protect the connectors by suitable measures from mechanical loads, e.g. by the usage of cable ties. Note on bending radius Attention: Observe the permissible bending radii when laying cables, as the IP protection class can be endangered by excessive bending forces.	Mounting method	inserted, screwed
Operating temperature max. Additional condition temperature range depending on cable quality Important installation notes Note on strain relief Protect the connectors by suitable measures from mechanical loads, e.g. by the usage of cable ties. Attention: Observe the permissible bending radii when laying cables, as the IP protection class can be endangered by excessive bending forces. Installation Cable	Environmental characteristics Climatic	
Additional condition temperature range depending on cable quality Important installation notes Note on strain relief Protect the connectors by suitable measures from mechanical loads, e.g. by the usage of cable ties. Attention: Observe the permissible bending radii when laying cables, as the IP protection class can be endangered by excessive bending forces. Installation Cable	Operating temperature min.	-25 °C
Important installation notes Note on strain relief Protect the connectors by suitable measures from mechanical loads, e.g. by the usage of cable ties. Attention: Observe the permissible bending radii when laying cables, as the IP protection class can be endangered by excessive bending forces. Installation Cable	Operating temperature max.	85 °C
Note on strain relief Protect the connectors by suitable measures from mechanical loads, e.g. by the usage of cable ties. Attention: Observe the permissible bending radii when laying cables, as the IP protection class can be endangered by excessive bending forces. Installation Cable	Additional condition temperature range	depending on cable quality
Note on strain relief Protect the connectors by suitable measures from mechanical loads, e.g. by the usage of cable ties. Attention: Observe the permissible bending radii when laying cables, as the IP protection class can be endangered by excessive bending forces. Installation Cable	Important installation notes	
endangered by excessive bending forces. Installation Cable		Protect the connectors by suitable measures from mechanical loads, e.g. by the usage of cable ties.
	Note on bending radius	Attention: Observe the permissible bending radii when laying cables, as the IP protection class can be endangered by excessive bending forces.
	Installation Cable	
		227



Cable Type	2
Printing color of wire insulation	white (isolation black)
Jacket Color	gray
Type of Certificate	cURus
Amount stranding	1
Stranding	4 wires twisted
wire arrangement	black 1, black 2, black 3, green-yellow
Cable weigth	74,8 g/m
Material jacket	PUR
Shore hardness jacket	85 ± 5 Shore A
Freedom from ingredients (jacket)	lead-free, cadmium-free, CFC-free, silicone-free
Outer-diameter (jacket)	7 mm
Tolerance outer diameter (sheath)	± 5 %
Material inner jacket	PVC
Color (inner jacket)	yellow
Material wire insulation	PVC
Amount wires	4
Outer diameter insulation	1,8 mm
Outer diameter tolerance core insulation	±5%
Shore hardness wire insulation	43 ± 5 Shore D
Ingredient freeness wire insulation	lead-free, cadmium-free, CFC-free, silicone-free
Printing color of wire insulation	white (isolation black)
Amount strands (wire)	42
Diameter of single wires	0,15 mm
Conductor crosssection (wire)	0,75 mm ²
Material conductor wire	Stranded copper wire, bare
Conductor type (wire)	strand class 6
Electrical function wire	Signal
Traversing distance (C-track)	5 m @ 25 °C horizontal
Nominal voltage AC max.	300 V
Current load capacity (standard)	to DIN VDE 0298-4
Current load capacity min. wire	9,6 A
Electrical function wire	Signal
Electrical resistance line constant wire	26 Ω/km @ 20 °C
Min. operating temperature (static)	-30 °C
Max. operating temperature (fixed)	80 °C
Operating temperature min. (dynamic)	-5 °C
Operating temperature max. (dynamic)	80 °C
chemical resistance	Good, application-related testing
Gasoline resistance	Good, application-related testing
Oil resistance	DIN EN 60811-404
Bending radius (fixed)	10 x Outer diameter
Bending radius (dynamic)	15 x Outer diameter
Travel speed (C-track)	2 Mio. @ 25 °C