

MSUD double valve B-10mm with cable

PUR 4x0.75 bk UL/CSA+drag ch. 3m

Form B (10 mm) 24 V AC ±20% / DC ±25% LED and suppression Connection cable L = 100 mm Further cable lengths on request.

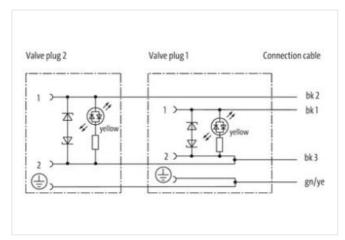
Plastic housings with good resistance against chemicals and oils.

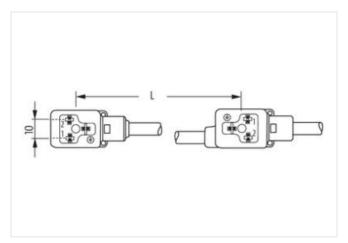
The resistance to aggressive media should be individually tested for your application. Further details on request.

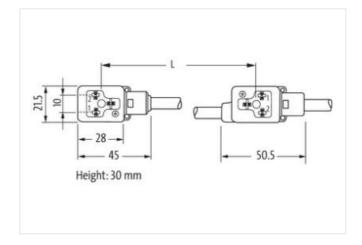
Link to Product

Illustration









Product may differ from Image



Cable length 3 m

Side 1

0,4 Nm Tightening torque

The information in this Product-PDF has been compiled with the utmost care.

Liability for the correctness completeness and topicality of the information is restricted to gross negligence. Version: 2024-04-19



stay connected

Thread	M3
Side 2	
Tightening torque	0,4 Nm
Thread	M3
Commercial data	
	07070040
ECLASS-6.0	27279218
ECLASS-6.1	27279218
ECLASS-7.0	27279218 27279218
ECLASS-8.0 ECLASS-9.0	27060312
ECLASS-9.0 ECLASS-10.1	27060312
ECLASS-10.1	27060312
ECLASS-11.1 ECLASS-12.0	27060312
ETIM-5.0	EC001855
customs tariff number	85444290
GTIN	4048879136006
Packaging unit	4048879130000
	·
Electrical data	
Capacity CX	20 ms
Electrical data Supply	
Operating voltage AC	24 V
Operating voltage AC min.	19,2 V
Operating voltage AC max.	28,8 V
Operating voltage DC	24 V
Operating voltage DC min.	18 V
Operating voltage DC max.	30 V
Cut-off peak voltage max.	55 V
Current operating per contact max.	4 A
Current consumption max.	12 mA
Diagnostics	
Status indication LED	yellow
Device protection Electrical	•
	ID07
Degree of protection (EN IEC 60529)	IP67
Additional condition protection degree	inserted, screwed
Rated surge voltage	0,8 kV
Mechanical data Material data	
Color housing	black
Material housing	Plastic
Mechanical data Mounting data	
Mounting method	inserted, screwed
Environmental characteristics Climatic	
Operating temperature min.	-25 °C
Operating temperature max.	85 °C
Additional condition temperature range	depending on cable quality
Installation Cable	
Cable identification	637
Cable Type	3
Printing color of wire insulation	white (isolation black)
Jacket Color	black
Type of Certificate	cURus



stay connected

A wires twisted Wire arrangement black 1, black 2, black 3, green-yellow No. of bending cycles (C-track) 10 Mio @ 25 °C Cable weigh 69,3 g/m Material jacket PUR Shore hardness jacket 90 ± 5 Shore A Freedom from ingredients (jacket) 65,5 m Tolerance outer diameter (jacket) 6,5 m 70 clarance outer diameter (sheath) ± 5 % Material wire insulation PP Material wire insulation PP Material wire insulation 70 ± 5 Shore D 1,85 mm Material jacket Material wire insulation 70 ± 5 Shore D 1,85 mm Material wire insulation 70 ± 5 Shore D 1,85 mm Material wire insulation 70 ± 5 Shore D 1,85 mm Material wire insulation 70 ± 5 Shore D 1,97 clarance orie insulation 1,85 mm Material wire insulation 42 minute orientation 43 minute orientation 44 minute orientation 45 min	Amount stranding	1
No. of bending cycles (C-track) 10 Mio. @ 25 °C Cable weigh 69,3 g/m Material jacket PUR Shore hardness jacket 90 ± 5 Shore A Freedom from ingredients (jacket) 6,5 mm Outer-diameter (jacket) 6,5 mm Tolerance outer diameter (sheath) ± 5 % Material wire insulation PP Amount wires 4 Outer diameter blerance core insulation 1,85 mm Outer diameter tolerance core insulation ± 5 % Shore hardness wire insulation 70 ± 5 Shore D Ingredient freeness wire insulation lead-free, cadmium-free, CFC-free, halogen-free, silicone-free Printing color of wire insulation white (solation black) Amount strands (wire) 42 Diameter of single wires 0,15 mm Conductor crosssection (vie) 0,75 mm² Material conductor wire Stranded copper wire, bare Conductor type (wire) strand class 6 Traversing distance (C-track) 10 m@ 25 °C horizontal Current load capacity (standard) to DIN VDE 0298-4 Current load capacity (standard)	Stranding	4 wires twisted
Cable weight 69.3 g/m Material jacket PUR Shore hardness jacket 90 ± 5 Shore A Freedom from ingredients (jacket) lead-free, cadmium-free, CFC-free, halogen-free, silicone-free Outer-diameter (jacket) ± 5 % Material wire insulation PP Amount wires 4 Outer diameter insulation 1,85 mm Outer diameter tolerance core insulation ± 5 % Shore hardness wire insulation 70 ± 5 Shore D Ingredient freeness were insulation white (isolation black) Amount strands (wire) 42 Diameter of slape wires 0,15 mm Conductor crosssection (wire) 0,75 mm² Material conductor wire Stranded copper wire, bare Conductor by (wire) \$1 mm Conductor type (wire) \$1 mm Taversing distance (C-track) 10 m @ 25 °C horizontal Current load capacity frian-wire 26 Olkm @ 20 °C Nominal voltage power (wire - wire) 2,5 kV @ 60 s Electrical resistance line constant wire 2,6 Olkm @ 20 °C Nominal voltage power (wire - wire) 2,5 kV	wire arrangement	black 1, black 2, black 3, green-yellow
Material jacket PUR Shore hardness jacket 90 ± 5 Shore A Freadom from ingredients (jacket) [95 ± 5 Shore A Freadom from ingredients (jacket) 6,5 mm Tolerance outer diameter (sheath) ± 5 % Material wire insulation PP Amount wires 4 Outer diameter insulation 1,85 mm Outer diameter insulation ± 5 % Shore hardness wire insulation 70 ± 5 Shore D Ingredient freeness wire insulation lead-free, cadmium-free, CFC-free, halogen-free, silicone-free Printing color of wire insulation white (isolation black) Amount strands (wire) 42 Diameter of single wires 0,15 mm Conductor crosssection (wire) 0,75 mm² Material conductor wire Stranded copper wire, bare Conductor type (wire) strand class 6 Traversing distance (C-track) 10 m @ 25 °C horizontal Current load capacity min, wire 9,6 A Electrical resistance line constant wire 26 Ω/km @ 20 °C Nominal voltage power AC max 300 V Power frequency withstand voltage powe	No. of bending cycles (C-track)	10 Mio. @ 25 °C
Shore hardness jacket 90 ± 5 Shore A Freedom from ingredients (jacket) lead-free, cadmium-free, CFC-free, halogen-free, silicone-free Outer-diameter (jacket) 6,5 mm Tolerance outer diameter (sheath) ± 5 % Material wire insulation PP Amount wires 4 Outer diameter lolerance core insulation ± 5 % Shore hardness wire insulation ± 5 % Shore hardness wire insulation 70 ± 5 Shore D Ingredient freeness wire insulation 4 Printing color of wire insulation white (isolation black) Amount strands (wire) 42 Diameter of single wires 0,15 mm Conductor of single wires 0,15 mm Conductor type (wire) Stranded copper wire, bare Traversing distance (C-track) 10 m @ 25 °C horizontal Current load capacity min. wire 9,6 A Electrical resistance line constant wire 2,6 kW @ 60 s Nominal voltage power AC max. 300 V Power frequency withstand voltage power (wire - wire) 2,5 kV @ 60 s Min. operating temperature (text) 40 °C M	Cable weigth	69,3 g/m
Freedom from ingredients (jacket) lead-free, cadmium-free, CFC-free, halogen-free, silicone-free	Material jacket	PUR
Outer-diameter (jacket) 6,5 mm Tolerance outer diameter (sheath) ± 5 % Material wire insulation PP Amount wires 4 Outer diameter insulation 1.85 mm Outer diameter tolerance core insulation ± 5 % Shore hardness wire insulation 1.85 mm Ingredient freeness wire insulation lead-free, cadmium-free, CFC-free, halogen-free, silicone-free Printing color of wire insulation white (solation black) Amount strands (wire) 42 Diameter of single wires 0,15 mm Conductor vire Stranded copper wire, barre Conductor type (wire) Stranded copper wire, barre Material conductor wire Stranded copper wire, barre Conductor type (wire) strand class 6 Traversing distance (C-track) 10 m @ 25 °C horizontal Current load capacity (standard) to DIN VDE 0298-4 Current load capacity (standard) to DIN VDE 0298-4 Electrical resistance line constant wire 26 Ω/km @ 20 °C Nominal voltage power AC max. 300 V Power frequency withstand voltage power (wire - wire) 2.5 kV @ 6	Shore hardness jacket	90 ± 5 Shore A
Tolerance outer diameter (sheath)	Freedom from ingredients (jacket)	lead-free, cadmium-free, CFC-free, halogen-free, silicone-free
Amount wires	Outer-diameter (jacket)	6,5 mm
Amount wires 4 Outer diameter insulation 1,85 mm Outer diameter insulation 2:5 % Shore hardness wire insulation 1ead-free, cadmium-free, CFC-free, halogen-free, silicone-free Ingredient freeness wire insulation lead-free, cadmium-free, CFC-free, halogen-free, silicone-free Printing color of wire insulation white (isolation black) Amount strands (wire) 42 Diameter of single wires 0,15 mm Conductor crosssection (wire) 0,75 mm² Material conductor wire Stranded copper wire, bare Conductor type (wire) strand class 6 Traversing distance (C-track) 10 m @ 25 °C horizontal Current load capacity (standard) to DIN VDE 0298-4 Current load capacity (standard) to DIN VDE 0298-4 Current load capacity with wire 9.6 A Electrical resistance line constant wire 26 Ω/km @ 20 °C Nominal voltage power AC max. 300 V Power frequency withstand voltage power (wire - wire) 2.5 kV @ 60 s Min. operating temperature (static) 40 °C Max. operating temperature (static) 40 °C Max. operating temperature (ifxed) 80 °C / 90 °C @ 10000 h Operation UV resistance DIN EN ISO 4892-2 A Filame resistance Good, application-related testing Oil resistance DIN EN ISO 4891-404 Good, application-related testing Oil resistance DIN EN 60811-404 Good, application-related testing Oil resistance DIN EN 60811-404 Good, application-related testing Din Grading radius (fixed) 5 x Outer diameter Bending radius (fixed) 5 x Outer diameter Dending radius (fixed) 5 x Outer diameter Dending radius (fixed) 10 x Outer diameter Dending radius (fixed) 35 cycles/min	Tolerance outer diameter (sheath)	± 5 %
Outer diameter insulation 1.85 mm Outer diameter tolerance core insulation ± 5 % Shore hardness wire insulation 70 ± 5 Shore D Ingredient freeness wire insulation lead-free, cadmium-free, CFC-free, halogen-free, silicone-free Printing color of wire insulation white (isolation black) Amount strands (wire) 42 Diameter of single wires 0.15 mm Conductor crossection (wire) 0,75 mm² Material conductor wire Stranded copper wire, bare Conductor type (wire) stranded copper wire, bare Traversing distance (C-track) 10 m @ 25 °C horizontal Current load capacity (standard) to DIN VDE 0298-4 Current load capacity min. wire 9.6 A Electrical resistance line constant wire 26 Ω/km @ 20 °C Nominal voltage power AC max. 300 V Power frequency withstand voltage power (wire - wire) 2,5 kV @ 60 s Min. operating temperature (static) -40 °C Max. operating temperature (fixed) 80 °C / 90 °C @ 10000 h Operation Operating temperature (mixed) 80 °C / 90 °C @ 10000 h Operation UV resistance DIN EN 1508 11 100 FT	Material wire insulation	PP
Outer diameter tolerance core insulation ± 5 % Shore hardness wire insulation 70 ± 5 Shore D Ingredient freeness wire insulation lead-free, cadmium-free, CFC-free, halogen-free, silicone-free Printing color of wire insulation white (isolation black) Amount strands (wire) 42 Diameter of single wires 0.15 mm Conductor orsssection (wire) 0.75 mm² Material conductor wire Stranded copper wire, bare Conductor type (wire) strand class 6 Traversing distance (C-track) 10 m @ 25 °C horizontal Current load capacity (standard) to DIN VDE 0298-4 Current load capacity win. wire 9,6 A Electrical resistance line constant wire 26 Ω/km @ 20 °C Nominal voltage power AC max. 300 V Power frequency withstand voltage power (wire - wire) 2,5 kV @ 60 s Min. operating temperature (static) 40 °C Max. operating temperature (static) 40 °C Max. operating temperature (min. (dynamic) 25 °C Operating temperature max. (dynamic) 80 °C / 90 °C @ 10000 h Operation UV resistance DIN EN ISO 4892-2 A <	Amount wires	4
Shore hardness wire insulation 70 ± 5 Shore D Ingredient freeness wire insulation lead-free, cadmium-free, CFC-free, halogen-free, silicone-free Printing color of wire insulation white (isolation black) Amount strands (wire) 42 Diameter of single wires 0,15 mm Conductor crosssection (wire) 0,75 mm² Material conductor wire Stranded copper wire, bare Conductor type (wire) strand class 6 Traversing distance (C-track) 10 m @ 25 °C horizontal Current load capacity (standard) to DIN VDE 0298-4 Current load capacity (standard) to DIN VDE 0298-4 Current load capacity min. wire 9,6 A Electrical resistance line constant wire 26 Ω/km @ 20 °C Nominal voltage power AC max. 300 V Power frequency withstand voltage power (wire - wire) 2,5 kV @ 60 s AC withstand voltage power (wire - wire) 2,5 kV @ 60 s Min. operating temperature (fixed) 80 °C / 90 °C @ 10000 h Operation Operating temperature max. (dynamic) 25 °C Operating temperature max. (dynamic) 80 °C / 90 °C @ 10000 h Operation UV resistance DIN EN ISO 4892-2 A Flame resistance Good, application-related testing Gasoline resistance DIN EN 60811-404 Good, application-related testing Gasoline resistance DIN EN 60811-404 Good, application-related testing Bending radius (fixed) 5 × Outer diameter Bending radius (fixed) 5 × Outer diameter Bending radius (dynamic) 10 × Outer diameter No. of torsion cycles 2 Min.	Outer diameter insulation	1,85 mm
Ingredient freeness wire insulation lead-free, cadmium-free, CFC-free, halogen-free, silicone-free Printing color of wire insulation white (isolation black) Amount strands (wire) 42 Diameter of single wires 0,15 mm Conductor crosssection (wire) 0,75 mm² Material conductor wire Stranded copper wire, bare Conductor type (wire) strand class 6 Traversing distance (C-track) 10 m @ 25 °C horizontal Current load capacity (standard) to DIN VDE 0298-4 Current load capacity min. wire 9,6 A Electrical resistance line constant wire 26 Ω/km @ 20 °C Nominal voltage power AC max. 300 V Power frequency withstand voltage power (wire - wire) 2,5 kV @ 60 s Min. operating temperature (static) -40 °C Max. operating temperature (static) -40 °C Max. operating temperature (min. (dynamic) -25 °C Operating temperature max. (dynamic) 80 °C / 90 °C @ 10000 h Operation UV resistance DIN EN ISO 4892-2 A Flame resistance Good, application-related testing Gasoline resistance DIN EN 60811-404 Good, application-related testing Bending radius (fixed) 5 × Outer diameter Bending radius (fixed) 10 × Outer diameter Bending radius (fixed) 5 × Outer diameter Bending radius (dynamic) 10 × Outer diameter Printing color of wire insulation white (isolation black) Ac with the color of th	Outer diameter tolerance core insulation	± 5 %
Printing color of wire insulation white (isolation black) Amount strands (wire) 42 Diameter of single wires 0,15 mm Conductor crosssection (wire) 0,75 mm² Material conductor wire Stranded copper wire, bare Conductor type (wire) strand class 6 Traversing distance (C-track) 10 m @ 25 °C horizontal Current load capacity (standard) to DIN VDE 0298-4 Current load capacity (standard) to DIN VDE 0298-4 Current load capacity min. wire 9,6 A Electrical resistance line constant wire 26 Ω/km @ 20 °C Nominal voltage power AC max. 300 V Power frequency withstand voltage power (wire - wire) 2,5 kV @ 60 s Min. operating temperature (static) -40 °C Max. operating temperature (fixed) 80 °C / 90 °C @ 10000 h Operation Operating temperature min. (dynamic) -25 °C Operating temperature max. (dynamic) 80 °C / 90 °C @ 10000 h Operation UV resistance DIN EN ISO 4892-2 A Flame resistance UL 1581 § 1100 FT2 IEC 60332-2-2 UL 1581 § 1090 chemical resistance Good, application-related testing Gasoline resistance DIN EN 60811-404 Good, application-related testing Bending radius (fixed) 5 × Outer diameter Bending radius (fixed) 5 × Outer diameter Bending radius (fixed) 10 × Outer diameter No. of torsion cycles 2 Mio. Torsion speed 35 cycles/min	Shore hardness wire insulation	70 ± 5 Shore D
Amount strands (wire) 42 Diameter of single wires 0,15 mm Conductor crosssection (wire) 0,75 mm² Material conductor wire Stranded copper wire, bare Conductor type (wire) strand class 6 Traversing distance (C-track) 10 m @ 25 °C horizontal Current load capacity (standard) to DIN VDE 0298-4 Current load capacity min. wire 9,6 A Electrical resistance line constant wire 26 Ω/km @ 20 °C Nominal voltage power AC max. 300 V Power frequency withstand voltage power (wire - wire) 2,5 kV @ 60 s Min. operating temperature (static) -40 °C Max. operating temperature (fixed) 80 °C / 90 °C @ 10000 h Operation Operating temperature min. (dynamic) -25 °C Operating temperature max. (dynamic) 80 °C / 90 °C @ 10000 h Operation UV resistance DIN EN ISO 4892-2 A Flame resistance UL 1581 § 1100 FT2 IEC 60332-2-2 UL 1581 § 1090 chemical resistance Good, application-related testing Gasoline resistance Good, application-related testing Oil resistance DIN EN 60811-404 Good, application-related testing </td <td>Ingredient freeness wire insulation</td> <td>lead-free, cadmium-free, CFC-free, halogen-free, silicone-free</td>	Ingredient freeness wire insulation	lead-free, cadmium-free, CFC-free, halogen-free, silicone-free
Diameter of single wires 0,15 mm Conductor crosssection (wire) 0,75 mm² Material conductor wire Stranded copper wire, bare Conductor type (wire) strand class 6 Traversing distance (C-track) 10 m @ 25 °C horizontal Current load capacity (standard) to DIN VDE 0298-4 Current load capacity min. wire 9,6 A Electrical resistance line constant wire 26 Ω/km @ 20 °C Nominal voltage power AC max. 300 V Power frequency withstand voltage power (wire - wire) 2,5 kV @ 60 s Min. operating temperature (static) 40 °C Max. operating temperature (fixed) 80 °C / 90 °C @ 10000 h Operation Operating temperature min. (dynamic) -25 °C Operating temperature max. (dynamic) -25 °C Operating tempe	Printing color of wire insulation	white (isolation black)
Conductor crosssection (wire) 0,75 mm² Material conductor wire Stranded copper wire, bare Conductor type (wire) strand class 6 Traversing distance (C-track) 10 m @ 25 °C horizontal Current load capacity (standard) to DIN VDE 0298-4 Current load capacity min. wire 9,6 A Electrical resistance line constant wire 26 Ω/km @ 20 °C Nominal voltage power AC max. 300 V Power frequency withstand voltage power (wire - wire) 2,5 kV @ 60 s AC withstand voltage power (wire - wire) 2,5 kV @ 60 s Min. operating temperature (fixed) 80 °C / 90 °C @ 10000 h Operation Operating temperature min. (dynamic) -25 °C Operating temperature max. (dynamic) 80 °C / 90 °C @ 10000 h Operation UV resistance DIN EN ISO 4892-2 A Flame resistance UL 1581 § 1100 FT2 IEC 60332-2-2 UL 1581 § 1090 chemical resistance Good, application-related testing Gasoline resistance Good, application-related testing Gasoline resistance DIN EN 60811-404 Good, application-related testing Bending radius (fixed) 5 x Outer diameter Bending radius (dynamic) 10 x Outer diameter	Amount strands (wire)	42
Material conductor wire Stranded copper wire, bare Conductor type (wire) strand class 6 Traversing distance (C-track) 10 m @ 25 °C horizontal Current load capacity (standard) to DIN VDE 0298-4 Current load capacity min. wire 9,6 A Electrical resistance line constant wire 26 Ω/km @ 20 °C Nominal voltage power AC max. 300 V Power frequency withstand voltage power (wire - jacket) AC withstand voltage power (wire - wire) 2,5 kV @ 60 s Min. operating temperature (static) -40 °C Max. operating temperature (fixed) 80 °C / 90 °C @ 10000 h Operation Operating temperature min. (dynamic) -25 °C Operating temperature max. (dynamic) 80 °C / 90 °C @ 10000 h Operation UV resistance DIN EN ISO 4892-2 A Flame resistance UL 1581 § 1100 FT2 IEC 60332-2-2 UL 1581 § 1090 Chemical resistance Good, application-related testing Gasoline resistance DIN EN 60811-404 Good, application-related testing Bending radius (fixed) 5 x Outer diameter Bending radius (fixed) 5 x Outer diameter No. of torsion cycles 2 Mio. Torsion speed 35 cycles/min	Diameter of single wires	0,15 mm
Conductor type (wire) strand class 6 Traversing distance (C-track) 10 m @ 25 °C horizontal Current load capacity (standard) to DIN VDE 0298-4 Current load capacity min. wire 9,6 A Electrical resistance line constant wire 26 0/km @ 20 °C Nominal voltage power AC max. 300 V Power frequency withstand voltage power (wire - wire) 2,5 kV @ 60 s AC withstand voltage power (wire - wire) 2,5 kV @ 60 s Min. operating temperature (static) -40 °C Max. operating temperature (fixed) 80 °C / 90 °C @ 10000 h Operation Operating temperature min. (dynamic) -25 °C Operating temperature max. (dynamic) 80 °C / 90 °C @ 10000 h Operation UV resistance DIN EN ISO 4892-2 A Flame resistance UL 1581 § 1100 FT2 IEC 60332-2-2 UL 1581 § 1090 chemical resistance Good, application-related testing Gasoline resistance DIN EN 60811-404 Good, application-related testing Bending radius (fixed) 5 x Outer diameter Bending radius (dynamic) 10 x Outer diameter Bending radius (dynamic) 10 x Outer diameter No. of torsion cycles 2 Mio. Torsion speed	Conductor crosssection (wire)	0,75 mm²
Traversing distance (C-track) 10 m @ 25 °C horizontal Current load capacity (standard) to DIN VDE 0298-4 Current load capacity min. wire 9,6 A Electrical resistance line constant wire 26 Ω/km @ 20 °C Nominal voltage power AC max. 300 V Power frequency withstand voltage power (wire - wire) 2,5 kV @ 60 s AC withstand voltage power (wire - wire) 2,5 kV @ 60 s Min. operating temperature (static) 40 °C Max. operating temperature (fixed) 80 °C / 90 °C @ 10000 h Operation Operating temperature min. (dynamic) -25 °C Operating temperature max. (dynamic) 80 °C / 90 °C @ 10000 h Operation UV resistance DIN EN ISO 4892-2 A Flame resistance UL 1581 § 1100 FT2 IEC 60332-2-2 UL 1581 § 1090 chemical resistance Good, application-related testing Gasoline resistance Oil resistance DIN EN 80811-404 Good, application-related testing Bending radius (fixed) 5 x Outer diameter Bending radius (dynamic) 10 x Outer diameter No. of torsion cycles 2 Mio. Torsion speed	Material conductor wire	Stranded copper wire, bare
Current load capacity (standard) to DIN VDE 0298-4 Current load capacity min. wire 9,6 A Electrical resistance line constant wire 26 Ω/km @ 20 °C Nominal voltage power AC max. 300 V Power frequency withstand voltage power (wire - wire) 2,5 kV @ 60 s AC withstand voltage power (wire - wire) 2,5 kV @ 60 s Min. operating temperature (static) -40 °C Max. operating temperature (fixed) 80 °C / 90 °C @ 10000 h Operation Operating temperature min. (dynamic) -25 °C Operating temperature max. (dynamic) 80 °C / 90 °C @ 10000 h Operation UV resistance DIN EN ISO 4892-2 A Flame resistance UL 1581 § 1100 FT2 IEC 60332-2-2 UL 1581 § 1090 chemical resistance Good, application-related testing Gasoline resistance Good, application-related testing Oil resistance DIN EN 60811-404 Good, application-related testing Bending radius (fixed) 5 x Outer diameter Bending radius (dynamic) 10 x Outer diameter No. of torsion speed 35 cycles/min	Conductor type (wire)	strand class 6
Current load capacity min. wire 9,6 A Electrical resistance line constant wire 26 Ω/km @ 20 °C Nominal voltage power AC max. 300 V Power frequency withstand voltage power (wire - wire) 2,5 kV @ 60 s AC withstand voltage power (wire - wire) 2,5 kV @ 60 s Min. operating temperature (static) -40 °C Max. operating temperature (fixed) 80 °C / 90 °C @ 10000 h Operation Operating temperature min. (dynamic) -25 °C Operating temperature max. (dynamic) 80 °C / 90 °C @ 10000 h Operation UV resistance DIN EN ISO 4892-2 A Flame resistance UL 1581 § 1100 FT2 IEC 60332-2-2 UL 1581 § 1090 chemical resistance Good, application-related testing Gasoline resistance Good, application-related testing Oil resistance DIN EN 60811-404 Good, application-related testing Bending radius (fixed) 5 x Outer diameter Bending radius (dynamic) 10 x Outer diameter No. of torsion cycles 2 Mio. Torsion speed 35 cycles/min	Traversing distance (C-track)	10 m @ 25 °C horizontal
Electrical resistance line constant wire 26 Ω/km @ 20 °C Nominal voltage power AC max. 300 V Power frequency withstand voltage power (wire - jacket) 2,5 kV @ 60 s AC withstand voltage power (wire - wire) 2,5 kV @ 60 s Min. operating temperature (static) -40 °C Max. operating temperature (fixed) 80 °C / 90 °C @ 10000 h Operation Operating temperature min. (dynamic) -25 °C Operating temperature max. (dynamic) 80 °C / 90 °C @ 10000 h Operation UV resistance DIN EN ISO 4892-2 A Flame resistance UL 1581 § 1100 FT2 IEC 60332-2-2 UL 1581 § 1090 chemical resistance Good, application-related testing Gasoline resistance DIN EN 60811-404 Good, application-related testing Bending radius (fixed) 5 x Outer diameter Bending radius (dynamic) 10 x Outer diameter No. of torsion cycles 2 Mio. Torsion speed 35 cycles/min	Current load capacity (standard)	to DIN VDE 0298-4
Nominal voltage power AC max. 300 V Power frequency withstand voltage power (wire - yick) AC withstand voltage power (wire - wire) 2,5 kV @ 60 s Min. operating temperature (static) Max. operating temperature (fixed) Operating temperature (fixed) 80 °C / 90 °C @ 10000 h Operation Operating temperature min. (dynamic) -25 °C Operating temperature max. (dynamic) UV resistance DIN EN ISO 4892-2 A Flame resistance UL 1581 § 1100 FT2 IEC 60332-2-2 UL 1581 § 1090 chemical resistance Good, application-related testing Gasoline resistance DIN EN 60811-404 Good, application-related testing Oil resistance DIN EN 60811-404 Good, application-related testing Bending radius (fixed) 5 x Outer diameter Bending radius (dynamic) 10 x Outer diameter No. of torsion cycles 2 Mio. Torsion speed 35 cycles/min	Current load capacity min. wire	9,6 A
Power frequency withstand voltage power (wire - jacket) AC withstand voltage power (wire - wire) 2,5 kV @ 60 s Min. operating temperature (static) 40 °C Max. operating temperature (fixed) 80 °C / 90 °C @ 10000 h Operation Operating temperature min. (dynamic) -25 °C Operating temperature max. (dynamic) 80 °C / 90 °C @ 10000 h Operation UV resistance DIN EN ISO 4892-2 A Flame resistance UL 1581 § 1100 FT2 IEC 60332-2-2 UL 1581 § 1090 chemical resistance Good, application-related testing Gasoline resistance Oil resistance DIN EN 60811-404 Good, application-related testing Bending radius (fixed) 5 x Outer diameter Bending radius (dynamic) 10 x Outer diameter No. of torsion cycles 2 Mio. Torsion speed	Electrical resistance line constant wire	26 Ω/km @ 20 °C
(wire - jacket) AC withstand voltage power (wire - wire) 2,5 kV @ 60 s Min. operating temperature (static) 40 °C Max. operating temperature (fixed) 80 °C / 90 °C @ 10000 h Operation Operating temperature min. (dynamic) -25 °C Operating temperature max. (dynamic) 80 °C / 90 °C @ 10000 h Operation UV resistance DIN EN ISO 4892-2 A Flame resistance UL 1581 § 1100 FT2 IEC 60332-2-2 UL 1581 § 1090 chemical resistance Good, application-related testing Gasoline resistance Good, application-related testing Oil resistance DIN EN 60811-404 Good, application-related testing Bending radius (fixed) 5 x Outer diameter Bending radius (dynamic) 10 x Outer diameter No. of torsion cycles 2 Mio. Torsion speed	Nominal voltage power AC max.	300 V
Min. operating temperature (static) Max. operating temperature (fixed) 80 °C / 90 °C @ 10000 h Operation Operating temperature min. (dynamic) -25 °C Operating temperature max. (dynamic) 80 °C / 90 °C @ 10000 h Operation UV resistance DIN EN ISO 4892-2 A Flame resistance UL 1581 § 1100 FT2 IEC 60332-2-2 UL 1581 § 1090 chemical resistance Good, application-related testing Gasoline resistance Oil resistance DIN EN 60811-404 Good, application-related testing Bending radius (fixed) 5 x Outer diameter Bending radius (dynamic) 10 x Outer diameter No. of torsion cycles 2 Mio. Torsion speed 35 cycles/min		2,5 kV @ 60 s
Max. operating temperature (fixed) Operating temperature min. (dynamic) -25 °C Operating temperature max. (dynamic) 80 °C / 90 °C @ 10000 h Operation UV resistance DIN EN ISO 4892-2 A Flame resistance UL 1581 § 1100 FT2 IEC 60332-2-2 UL 1581 § 1090 chemical resistance Good, application-related testing Gasoline resistance Good, application-related testing Oil resistance DIN EN 60811-404 Good, application-related testing Bending radius (fixed) 5 x Outer diameter Bending radius (dynamic) 10 x Outer diameter No. of torsion cycles 2 Mio. Torsion speed 35 cycles/min	AC withstand voltage power (wire - wire)	2,5 kV @ 60 s
Operating temperature min. (dynamic) Operating temperature max. (dynamic) 80 °C / 90 °C @ 10000 h Operation UV resistance DIN EN ISO 4892-2 A Flame resistance UL 1581 § 1100 FT2 IEC 60332-2-2 UL 1581 § 1090 chemical resistance Good, application-related testing Gasoline resistance Good, application-related testing Oil resistance DIN EN 60811-404 Good, application-related testing Bending radius (fixed) 5 x Outer diameter Bending radius (dynamic) 10 x Outer diameter No. of torsion cycles 2 Mio. Torsion speed 35 cycles/min	Min. operating temperature (static)	-40 °C
Operating temperature max. (dynamic) 80 °C / 90 °C @ 10000 h Operation UV resistance DIN EN ISO 4892-2 A Flame resistance UL 1581 § 1100 FT2 IEC 60332-2-2 UL 1581 § 1090 chemical resistance Good, application-related testing Gasoline resistance Good, application-related testing Oil resistance DIN EN 60811-404 Good, application-related testing Bending radius (fixed) 5 x Outer diameter Bending radius (dynamic) 10 x Outer diameter No. of torsion cycles 2 Mio. Torsion speed 35 cycles/min	Max. operating temperature (fixed)	80 °C / 90 °C @ 10000 h Operation
UV resistance DIN EN ISO 4892-2 A Flame resistance UL 1581 § 1100 FT2 IEC 60332-2-2 UL 1581 § 1090 chemical resistance Good, application-related testing Gasoline resistance Good, application-related testing Oil resistance DIN EN 60811-404 Good, application-related testing Bending radius (fixed) 5 x Outer diameter Bending radius (dynamic) 10 x Outer diameter No. of torsion cycles 2 Mio. Torsion speed 35 cycles/min	Operating temperature min. (dynamic)	-25 °C
Flame resistance UL 1581 § 1100 FT2 IEC 60332-2-2 UL 1581 § 1090 chemical resistance Good, application-related testing Gasoline resistance Good, application-related testing Oil resistance DIN EN 60811-404 Good, application-related testing Bending radius (fixed) 5 x Outer diameter Bending radius (dynamic) 10 x Outer diameter No. of torsion cycles 2 Mio. Torsion speed 35 cycles/min	Operating temperature max. (dynamic)	80 °C / 90 °C @ 10000 h Operation
chemical resistance Good, application-related testing Gasoline resistance Good, application-related testing Oil resistance DIN EN 60811-404 Good, application-related testing Bending radius (fixed) 5 x Outer diameter Bending radius (dynamic) 10 x Outer diameter No. of torsion cycles 2 Mio. Torsion speed 35 cycles/min	UV resistance	DIN EN ISO 4892-2 A
chemical resistance Good, application-related testing Gasoline resistance Good, application-related testing Oil resistance DIN EN 60811-404 Good, application-related testing Bending radius (fixed) 5 x Outer diameter Bending radius (dynamic) 10 x Outer diameter No. of torsion cycles 2 Mio. Torsion speed 35 cycles/min	Flame resistance	UL 1581 § 1100 FT2 IEC 60332-2-2 UL 1581 § 1090
Oil resistance DIN EN 60811-404 Good, application-related testing Bending radius (fixed) 5 x Outer diameter Bending radius (dynamic) 10 x Outer diameter No. of torsion cycles 2 Mio. Torsion speed 35 cycles/min		Good, application-related testing
Bending radius (fixed) 5 x Outer diameter Bending radius (dynamic) 10 x Outer diameter No. of torsion cycles 2 Mio. Torsion speed 35 cycles/min	Gasoline resistance	Good, application-related testing
Bending radius (dynamic) 10 x Outer diameter No. of torsion cycles 2 Mio. Torsion speed 35 cycles/min	Oil resistance	DIN EN 60811-404 Good, application-related testing
No. of torsion cycles 2 Mio. Torsion speed 35 cycles/min	Bending radius (fixed)	5 x Outer diameter
Torsion speed 35 cycles/min	Bending radius (dynamic)	10 x Outer diameter
· · · · · · · · · · · · · · · · · · ·	No. of torsion cycles	2 Mio.
Torsion stress ± 180 °/m	Torsion speed	35 cycles/min
	Torsion stress	± 180 °/m