

7/8" male recept. front

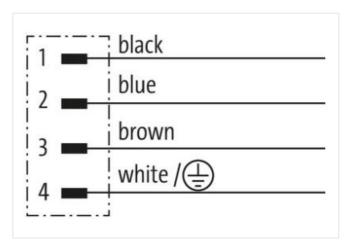
Wires 4x0.75 1m

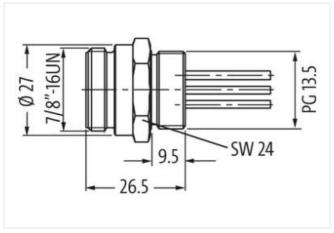
Flange male 7/8" (4-pole) with multi-strand wire

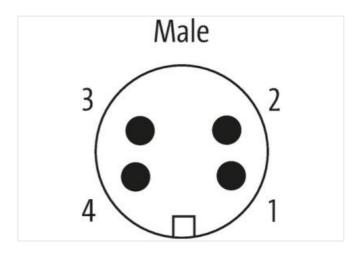
Link to Product

Illustration









Product may differ from Image

Cable length	1 m	
Side 1		
Tightening torque	1,5 Nm	
Coating contact	gold plated	
Family construction form	7/8"	
Thread	7/8"	
Material contact	Copper alloy	
Width across flats	SW24	
Commercial data		
ECLASS-6.0	27279218	

The information in this Product-PDF has been compiled with the utmost care. Liability for the correctness completeness and topicality of the information is restricted to gross negligence. Version: 2024-05-10



ECLASS-8.0 27440103 ECLASS-9.0 27440103 ECLASS-11.1 27440103 ECLASS-11.2 27440103 ECLASS-12.0 27440103 ETIM-5.0 ECO01855 customs tarff number 85444290 GTIN 404879892315 Packaging unit 1 Electrical data [Supply Poperating voltage AC max. Operating voltage AC max. 600 Y Power precision [Electrical Package AC max. 600 Y Operating supplied of protection [Electrical max. 7 A Degree of protection [Electrical max. 4 KV Maderial proup (EC 056929) 19 II Mechanical data [Max. 10 II Ocusion Suculary (EC 056941) 10 II Material proup	ECLASS-6.1	27279220
ECLASS 9.0 27440103 ECLASS 9.1.1 27440103 ECLASS 9.1.1 27440103 ECLASS 9.1.0 27440103 ECLASS 9.1.0 ECO01855 coustoms fariff number 85444290 GTIN 4048879892315 Packaging unit 1 Electrical data Supply Operating voltage AC max 600 V Current operating per contact max. 7 A Device protection Electrical Degree of protection Electrical Degree of protection Electrical Pollution Dugroe 3 Rated surge voltage 4 kV Material group ECE 60664-1) III Overvoltage category (EN 60950-1) III Mechanical data Material data III Material proup ECE 60664-1) III Overvoltage category (EN 60950-1) III Material proup ECE 60664-1) III Material proup ECE 60664-1) III Material proup ECE 60664-1) III Material proup ECE 60664-1 III Material proup ECE 60664-1	ECLASS-7.0	27440103
ECLASS-10.1 27440103 ECLASS-12.0 27440103 ETIM-5.0 ECO01855 coustoms tarff number 65444290 GTIN 408879892315 Packaging unit 1 Electrical data Supply Poperating voltage AC max. Operating voltage AC max. 600 V Operating voltage PC max. 600 V Ourser to operating per contact max. 7 A Pervice protection [Electrical Decirical Percention [Electrical House Percention House Percention [Electrical House Percention House	ECLASS-8.0	27440103
ECLASS-1.1 27440103 ECLASS-12.0 27440103 ECIM-SO EC001855 EC001855 customs lariff number 85444200 CTIN 4048079982215 Packaging unit 1 Electrical data Supply Operating voltage AC max. 600 V Operating voltage DC max. 600 V Current operating per contact max. 7 A Device protection Electrical Device protection Electrical Device protection Electrical Device protection Electrical Degree of protection EN IECG 60593) IPS8 Additional condition protection degree insented, screwed Pollution Degree 3 Rated surge voltage 4 kV Material group (IEC 60664+1) III Overvoltage category (EN 6084+1) III Overvoltage category (EN 6084+1) III Material proup (IEC 60664+1) III Overvoltage category (EN 6085-1) III Material prousing nickel plated Material prousing inckel plated Material prousing method inserted	ECLASS-9.0	27440103
EGLASS-12.0 27440103 ETIM-5.0 EC001885 COULD SECTION 4048879892315 GTIN 4048879892315 Packaging unit 1 Electrical data Supply Electrical data Supply Operating voltage AC max. 600 V Operating voltage DC max. 600 V Operating per contact max. 7 A Degree of protection [Electrical Image: Packaging unit per contact max. Degree of protection (EN IEC 60529) IP88 Additional condition protection degree Inserted, screwed Pollution Degree 3 Rate at suge voltage 4 kV Material proup (IEC 60684-1) III Mechanical data Material data Image: Packaging unit per centre p	ECLASS-10.1	27440103
ETIM-5.0 EC001855 customs tariff number 85444290 GTIN 4048879892315 Packaging unit 1 Electrical data Supply Operating voltage AC max. 600 V Operating portuge of Dax. 500 V Current operating per contact max. 7 A Device protection Electrical To Pagree of protection (FN EC 60829) Degree of protection (FN EC 60829) IP68 Additional condition protection degree inserted, screwed Pollution Dogree 3 Rated surge voltage 4 kV Material group (IEC 60864-1) III Overvoltage category (EN 60950-1) III Mechanical data Material data Image: Material data (Material data) Coating housing nickel plated Material contact carrier PUR Mechanical data Mounting data Image: Mechanical data Mounting data Mounting method inserted, screwed, Shaking protection Environmental characteristics Climatic Poperating temperature max. Operating temperature max. 85 °C Additional condition temp	ECLASS-11.1	27440103
customs tartif number 85444290 GTIN 4048879892315 Peckaging unit 1 Electrical data Supply 600 V Operating voltage PC max. 600 V Current operating per contact max. 7 A Degree of protection Electrical 600 V Degree of protection (EN IEC 60529) IP68 Additional condition protection degree 18 P68 Additional condition protection of protection degree 3 Rated surge voltage 4 kV Material group (IEC 60564+1) III Overvoltage category (EN 60950-1) III Mechanical data Material data Very Research of the casting Material portions Zinc die-casting Methalical contact carrier PUR Mechanical data Mounting data Mounting method inserted, screwed, Shaking protection Environmental characteristics Climatic Operating temperature min. -25 °C Operating temperature max. 35 °C Operating temperature range depending on cable quality Important installation notes Protect the connectors	ECLASS-12.0	27440103
GTIN 4048879892315 Packaging unit 1 Electrical data Supply Coperating voltage AC max. 600 V Operating voltage DC max. 600 V Current operating per contact max. 7 A Degree of protection Electrical Degree of protection (EN IEC 60529) IP88 Additional condition protection degree inserted, screwed Pollution Degree 3 Read surge voltage 4 kV Material group (IEC 60664-1) III III Overvoltage category (ER 60664-1) III III Mechanical data Material data Image:	ETIM-5.0	EC001855
Packaging unit 1 Electrical data Supply	customs tariff number	85444290
Parating voltage AC max.	GTIN	4048879892315
Operating voltage AC max. 600 V Operating voltage DC max. 600 V Current operating per contact max. 7 A Degree of protection [Electrica] PB68 Additional condition protection degree inserted, screwed Pollution Degree 3 Rated surge voltage 4 kV Material group (IEC 60664-1) III Overvoltage category (EN 80950-1) III Mechanical data Material data Inckel plated Cading housing nickel plated Material noving Zinc die-casting Material orotact carrier PUR Mechanical data Mounting data Mounting method Mounting method inserted, screwed, Shaking protection Environmental characteristics Climatic Operating temperature min. -25 °C Operating temperature max. 85 °C Additional condition temperature range depending on cable quality Important installation notes Note on strain relief Protect the connectors by suitable measures from mechanical loads, e.g. by the usage of cable ites. Note on bending radius Attention: Observe the permissible bending rad	Packaging unit	1
Operating voltage DC max. 600 V Current operating per contact max. 7 A Device protection Electrical Degree of protection (EN IEC 60529) IP68 Additional condition protection degree inserted, screwed Pollution Degree 3 Additional condition protection degree inserted, screwed Pollution Degree 3 Additional condition protection degree inserted, screwed Additional condition protection degree inserted, screwed Pollution Degree 3 Additional condition protection degree inserted, screwed Material group (IEC 60664-1) III Overvoltage category (EN 60950-1) III Mechanical data Material data Coating housing nickel plated Material contact carrier PUR Mechanical data Mounting data Mounting method inserted, screwed, Shaking protection Environmental characteristics Climatic Operating temperature max. 85 °C Operating temperature max. 85 °C Additional condition temperature range depending on cable quality Important installation notes Note on strain relief Protect the connectors by suitable measures from mechanical loads, e.g. by the usage of cable ties. Attention: Observe the permissible bending radii when laying cables, as the IP protection class can be endangered by excessive bending forces. Resistances Cable Cable identification 977 wire arrangement brown, white, blue, black Material wire insulation PVC Amount wires 4 Conductor crosssection (wire) 0,75 mm² Flame resistance UL 1581 § 1100 FT2 IEC 60332-2-2 Gaodine resistance Good, application-related testing	Electrical data Supply	
Current operating per contact max. 7 A Device protection [Electrical Degree of protection (EN IEC 60529) IP68 Additional condition protection degree inserted, screwed Pollution Degree 3 Rated surge voltage 4 kV Material group (IEC 60664-1) III Mechanical data Material data III Coating housing nickel plated Material contact carrier PUR Mechanical data Mounting data Inserted, screwed, Shaking protection Mechanical data Mounting data Very Company of the plated of the plate of the plated of the	Operating voltage AC max.	600 V
Device protection Electrical Degree of protection (EN IEC 60529) IP68 Additional condition protection degree inserted, screwed Pollution Degree 3 3 Material group (IEC 60664-1) III Overvoltage category (EN 60950-1) III Mechanical data Material data Coading housing nickel plated Material grouting PUR Meterial contact carrier PUR Mechanical data Mounting data Material data Mechanical data Mounting method inserted, screwed, Shaking protection Environmental characteristics Climatic Operating temperature min.	Operating voltage DC max.	600 V
Degree of protection (EN IEC 60529) IP68 Additional condition protection degree inserted, screwed Pollution Degree 3 Additional Condition protection degree 4 kV Material group (IEC 60664-1) III Overvoltage category (EN 60950-1) III Mechanical data Material data Coating housing nickel plated Material dousing 2 incikel plated Material contact carrier PUR Methanical data Mounting data Mounting data Mounting method inserted, screwed, Shaking protection Environmental characteristics Climatic Coperating temperature main. 92 °C Operating temperature main. 48 °C Additional condition temperature range depending on cable quality Important installation notes Note on strain relief Protect the connectors by suitable measures from mechanical loads, e.g. by the usage of cable ties. Attention: Observe the permissible bending radii when laying cables, as the IP protection class can be endangered by excessive bending forces. Resistances Cable Cable (Identification PVC Amount wires 4 Conductor crosssection (wire) 977 Amount wires 4 Conductor crosssection (wire) 0,75 mm² Fiame resistance U. 1581 § 1909 U. 1581 § 1100 FT2 IEC 60332-2-2 Conductor crosssection (wire) Good, application-related testing Good Good, application-related testing Good Good	Current operating per contact max.	7 A
Degree of protection (EN IEC 60529) IP68 Additional condition protection degree inserted, screwed Pollution Degree 3 Additional Condition protection degree 4 kV Material group (IEC 60664-1) III Overvoltage category (EN 60950-1) III Mechanical data Material data Coating housing nickel plated Material dousing 2 incikel plated Material contact carrier PUR Methanical data Mounting data Mounting data Mounting method inserted, screwed, Shaking protection Environmental characteristics Climatic Coperating temperature main. 92 °C Operating temperature main. 48 °C Additional condition temperature range depending on cable quality Important installation notes Note on strain relief Protect the connectors by suitable measures from mechanical loads, e.g. by the usage of cable ties. Attention: Observe the permissible bending radii when laying cables, as the IP protection class can be endangered by excessive bending forces. Resistances Cable Cable (Identification PVC Amount wires 4 Conductor crosssection (wire) 977 Amount wires 4 Conductor crosssection (wire) 0,75 mm² Fiame resistance U. 1581 § 1909 U. 1581 § 1100 FT2 IEC 60332-2-2 Conductor crosssection (wire) Good, application-related testing Good Good, application-related testing Good Good	Device protection Electrical	
Additional condition protection degree inserted, screwed Pollution Degree 3 Rated surge voltage 4 kV Material group (IEC 60684-1) III Overvoltage category (EN 60950-1) III Mechanical data Material data Coating housing nickel plated Material thousing Zinc die-casting Material contact carrier PUR Mechanical data Mounting data Mounting method inserted, screwed, Shaking protection Environmental characteristics Climatic Operating temperature min25 °C Operating temperature max. 85 °C Additional condition temperature range depending on cable quality Important installation notes Note on strain relief Protect the connectors by suitable measures from mechanical loads, e.g. by the usage of cable ties. Attention: Observe the permissible bending radii when laying cables, as the IP protection class can be endangered by excessive bending forces. Resistances Cable Cable identification PVC Anount wires 4 Conductor crosssection (wire) 0,75 mm² Flame resistance UL 1581 § 1090 UL 1581 § 1100 FT2 IEC 60332-2-2 chemical resistance Gaooline resistance Good, application-related testing Gasoline resistance Good, application-related testing		ID69
Pollution Degree 3 Rated surge voltage 4 kV Material group (IEC 60664-1) III Overvoltage category (EN 60950-1) III Mechanical data Material data Coating housing nickel plated Material housing nickel plated Material nousing nickel plated Material contact carrier PUR Mechanical data Mounting data Mounting method inserted, screwed, Shaking protection Environmental characteristics Climatic Operating temperature min25 °C Operating temperature max. 85 °C Additional condition temperature range depending on cable quality Important installation notes Note on strain relief Protect the connectors by suitable measures from mechanical loads, e.g. by the usage of cable ties. Attention: Observe the permissible bending radii when laying cables, as the IP protection class can be endangered by excessive bending forces. Resistances Cable Cable identification 977 wire arrangement brown, white, blue, black Material wire insulation PVC Amount wires 4 Conductor crosssection (wire) 0,75 mm² Flame resistance UL 1581 § 1909 UL 1581 § 1100 FT2 IEC 60332-2-2 chemical resistance Good, application-related testing Gasoline resistance Good, application-related testing		
Rated surge voltage 4 kV Material group (IEC 6064+1) III Overvoltage category (EN 60950-1) III Mechanical data (Material data Coating housing nickel plated Material rouniact carrier PUR Mechanical data Mounting data Mounting method inserted, screwed, Shaking protection Environmental characteristics Climatic Operating temperature min. -25 °C Operating temperature max. 85 °C Additional condition temperature range depending on cable quality Important installation notes Note on strain relief Protect the connectors by suitable measures from mechanical loads, e.g. by the usage of cable ties. Note on bending radius Attention: Observe the permissible bending radii when laying cables, as the IP protection class can be endangered by excessive bending forces. Resistances Cable Cable identification 977 wire arrangement brown, white, blue, black Material wire insulation PVC Amount wires 4 Conductor crosssection (wire) 0,75 mm²		
Material group (IEC 6064-1) III Overvoltage category (EN 60950-1) III Mechanical data Material data Coating housing nickel plated Material housing Zinc die-casting Material contact carrier PUR Mechanical data Mounting data Mounting method inserted, screwed, Shaking protection Environmental characteristics Climatic Operating temperature min25 °C Operating temperature max. 85 °C Additional condition temperature range depending on cable quality Important installation notes Note on strain relief Protect the connectors by suitable measures from mechanical loads, e.g. by the usage of cable ties. Attention: Observe the permissible bending radii when laying cables, as the IP protection class can be endangered by excessive bending forces. Resistances Cable Cable identification 977 wire arrangement brown, white, blue, black Material wire insulation PVC Amount wires 4 Conductor crosssection (wire) 0,75 mm² Flame resistance Good, application-related testing Gasoline resistance Good, application-related testing Gasoline resistance Good, application-related testing		
Overvoltage category (EN 60950-1) III Mechanical data Material data Material housing nickel plated Material contact carrier PUR Mechanical data Mounting data Mounting method inserted, screwed, Shaking protection Environmental characteristics Climatic Coperating temperature min. -25 °C Operating temperature max. 85 °C Additional condition temperature range depending on cable quality Important installation notes Protect the connectors by suitable measures from mechanical loads, e.g. by the usage of cable ties. Note on strain relief Protect the connectors by suitable measures from mechanical loads, e.g. by the usage of cable ties. Resistances Cable Attention: Observe the permissible bending radii when laying cables, as the IP protection class can be endangered by excessive bending forces. Resistances Cable Cable identification 977 wire arrangement brown, white, blue, black Material wire insulation PVC Armount wires 4 Conductor crosssection (wire) 0,75 mm² Flame resistance UL 1581 § 1900 UL 1581 § 1100 FT2 IEC 60332-2-2 Chemical resistance Good,		
Mechanical data Material data Material data Material housing nickel plated Material housing Zinc die-casting Material contact carrier PUR PUR		
Coating housing nickel plated Material housing Zinc die-casting Material contact carrier PUR Mechanical data Mounting data Mounting method inserted, screwed, Shaking protection Environmental characteristics Climatic Operating temperature min25 °C Operating temperature max. 85 °C Additional condition temperature range depending on cable quality Important installation notes Note on strain relief Protect the connectors by suitable measures from mechanical loads, e.g. by the usage of cable ties. Note on bending radius Attention: Observe the permissible bending radii when laying cables, as the IP protection class can be endangered by excessive bending forces. Resistances Cable Cable identification 977 wire arrangement brown, white, blue, black Material wire insulation PVC Amount wires 4 Conductor crosssection (wire) 0,75 mm² Flame resistance UL 1581 § 1090 UL 1581 § 1100 FT2 IEC 60332-2-2 chemical resistance Good, application-related testing Gasoline resistance Good, application-related testing		"
Material housing Zinc die-casting Material contact carrier PUR Mechanical data Mounting data Mounting method inserted, screwed, Shaking protection Environmental characteristics Climatic Operating temperature min.	•	
Material contact carrier PUR Mechanical data Mounting data Mounting method inserted, screwed, Shaking protection Environmental characteristics Climatic Operating temperature min25 °C Operating temperature max. 85 °C Additional condition temperature range depending on cable quality Important installation notes Note on strain relief Protect the connectors by suitable measures from mechanical loads, e.g. by the usage of cable ties. Attention: Observe the permissible bending radii when laying cables, as the IP protection class can be endangered by excessive bending forces. Resistances Cable Cable identification 977 wire arrangement brown, white, blue, black Amount wires 4 Conductor crosssection (wire) 0,75 mm² Flame resistance UL 1581 § 1090 UL 1581 § 1100 FT2 IEC 60332-2-2 chemical resistance Good, application-related testing Gasoline resistance Good, application-related testing		· · · · · · · · · · · · · · · · · · ·
Mechanical data Mounting data Mounting method inserted, screwed, Shaking protection Environmental characteristics Climatic Operating temperature min25 °C Operating temperature max. 85 °C Additional condition temperature range depending on cable quality Important installation notes Note on strain relief Protect the connectors by suitable measures from mechanical loads, e.g. by the usage of cable ties. Note on bending radius Attention: Observe the permissible bending radii when laying cables, as the IP protection class can be endangered by excessive bending forces. Resistances Cable Cable identification 977 wire arrangement brown, white, blue, black Material wire insulation PVC Amount wires 4 Conductor crosssection (wire) 0,75 mm² Flame resistance UL 1581 § 1900 UL 1581 § 1100 FT2 IEC 60332-2-2 chemical resistance Good, application-related testing Gasoline resistance Good, application-related testing		
Mounting method inserted, screwed, Shaking protection Environmental characteristics Climatic Operating temperature min25 °C Operating temperature max. 85 °C Additional condition temperature range depending on cable quality Important installation notes Note on strain relief Protect the connectors by suitable measures from mechanical loads, e.g. by the usage of cable ties. Note on bending radius Attention: Observe the permissible bending radii when laying cables, as the IP protection class can be endangered by excessive bending forces. Resistances Cable Cable identification 977 wire arrangement brown, white, blue, black Material wire insulation PVC Amount wires 4 Conductor crosssection (wire) 0,75 mm² Flame resistance UL 1581 § 1090 UL 1581 § 1100 FT2 IEC 60332-2-2 chemical resistance Good, application-related testing Gasoline resistance Good, application-related testing	Material contact carrier	PUR
Environmental characteristics Climatic Operating temperature min. -25 °C Operating temperature max. 85 °C Additional condition temperature range depending on cable quality Important installation notes Note on strain relief Protect the connectors by suitable measures from mechanical loads, e.g. by the usage of cable ties. Note on bending radius Attention: Observe the permissible bending radii when laying cables, as the IP protection class can be endangered by excessive bending forces. Resistances Cable Cable identification 977 wire arrangement brown, white, blue, black Material wire insulation PVC Amount wires 4 Conductor crosssection (wire) 0,75 mm² Flame resistance UL 1581 § 1090 UL 1581 § 1100 FT2 IEC 60332-2-2 chemical resistance Good, application-related testing Gasoline resistance Good, application-related testing	Mechanical data Mounting data	
Operating temperature min. -25 °C Operating temperature max. 85 °C Additional condition temperature range depending on cable quality Important installation notes Note on strain relief Protect the connectors by suitable measures from mechanical loads, e.g. by the usage of cable ties. Note on bending radius Attention: Observe the permissible bending radii when laying cables, as the IP protection class can be endangered by excessive bending forces. Resistances Cable Cable identification 977 wire arrangement brown, white, blue, black Material wire insulation PVC Amount wires 4 Conductor crosssection (wire) 0,75 mm² Flame resistance UL 1581 § 1090 UL 1581 § 1100 FT2 IEC 60332-2-2 chemical resistance Good, application-related testing Gasoline resistance Good, application-related testing	Mounting method	inserted, screwed, Shaking protection
Operating temperature max. Additional condition temperature range depending on cable quality Important installation notes Note on strain relief Protect the connectors by suitable measures from mechanical loads, e.g. by the usage of cable ties. Attention: Observe the permissible bending radii when laying cables, as the IP protection class can be endangered by excessive bending forces. Resistances Cable Cable identification 977 wire arrangement brown, white, blue, black Material wire insulation PVC Amount wires 4 Conductor crosssection (wire) 0,75 mm² Flame resistance UL 1581 § 1090 UL 1581 § 1100 FT2 IEC 60332-2-2 chemical resistance Good, application-related testing Gasoline resistance Good, application-related testing	Environmental characteristics Climatic	
Additional condition temperature range depending on cable quality Important installation notes Note on strain relief Protect the connectors by suitable measures from mechanical loads, e.g. by the usage of cable ties. Attention: Observe the permissible bending radii when laying cables, as the IP protection class can be endangered by excessive bending forces. Resistances Cable Cable identification 977 wire arrangement brown, white, blue, black Material wire insulation PVC Amount wires 4 Conductor crosssection (wire) 0,75 mm² Flame resistance UL 1581 § 1090 UL 1581 § 1100 FT2 IEC 60332-2-2 chemical resistance Good, application-related testing Gasoline resistance Good, application-related testing	Operating temperature min.	-25 °C
Note on strain relief Protect the connectors by suitable measures from mechanical loads, e.g. by the usage of cable ties. Note on bending radius Attention: Observe the permissible bending radii when laying cables, as the IP protection class can be endangered by excessive bending forces. Resistances Cable Cable identification 977 wire arrangement brown, white, blue, black Material wire insulation PVC Amount wires 4 Conductor crosssection (wire) 0,75 mm² Flame resistance UL 1581 § 1090 UL 1581 § 1100 FT2 IEC 60332-2-2 chemical resistance Good, application-related testing Gasoline resistance Good, application-related testing	Operating temperature max.	85 °C
Note on strain relief Protect the connectors by suitable measures from mechanical loads, e.g. by the usage of cable ties. Attention: Observe the permissible bending radii when laying cables, as the IP protection class can be endangered by excessive bending forces. Resistances Cable Cable identification 977 wire arrangement brown, white, blue, black Material wire insulation PVC Amount wires 4 Conductor crosssection (wire) 0,75 mm² Flame resistance UL 1581 § 1090 UL 1581 § 1100 FT2 IEC 60332-2-2 chemical resistance Good, application-related testing Gasoline resistance Good, application-related testing	Additional condition temperature range	depending on cable quality
Attention: Observe the permissible bending radii when laying cables, as the IP protection class can be endangered by excessive bending forces. Resistances Cable Cable identification 977 wire arrangement brown, white, blue, black Material wire insulation PVC Amount wires 4 Conductor crosssection (wire) 0,75 mm² Flame resistance UL 1581 § 1090 UL 1581 § 1100 FT2 IEC 60332-2-2 chemical resistance Good, application-related testing Gasoline resistance Good, application-related testing	Important installation notes	
Resistances Cable Cable identification 977 wire arrangement brown, white, blue, black Material wire insulation PVC Amount wires 4 Conductor crosssection (wire) 0,75 mm² Flame resistance UL 1581 § 1090 UL 1581 § 1100 FT2 IEC 60332-2-2 chemical resistance Good, application-related testing Gasoline resistance Good, application-related testing	Note on strain relief	Protect the connectors by suitable measures from mechanical loads, e.g. by the usage of cable ties.
Cable identification 977 wire arrangement brown, white, blue, black Material wire insulation PVC Amount wires 4 Conductor crosssection (wire) 0,75 mm² Flame resistance UL 1581 § 1090 UL 1581 § 1100 FT2 IEC 60332-2-2 chemical resistance Good, application-related testing Gasoline resistance Good, application-related testing	Note on bending radius	
wire arrangement brown, white, blue, black Material wire insulation PVC Amount wires 4 Conductor crosssection (wire) 0,75 mm² Flame resistance UL 1581 § 1090 UL 1581 § 1100 FT2 IEC 60332-2-2 chemical resistance Good, application-related testing Gasoline resistance Good, application-related testing	Resistances Cable	
Material wire insulation PVC Amount wires 4 Conductor crosssection (wire) 0,75 mm² Flame resistance UL 1581 § 1090 UL 1581 § 1100 FT2 IEC 60332-2-2 chemical resistance Good, application-related testing Gasoline resistance Good, application-related testing	Cable identification	977
Amount wires 4 Conductor crosssection (wire) 0,75 mm² Flame resistance UL 1581 § 1090 UL 1581 § 1100 FT2 IEC 60332-2-2 chemical resistance Good, application-related testing Gasoline resistance Good, application-related testing	wire arrangement	brown, white, blue, black
Conductor crosssection (wire) 0,75 mm² Flame resistance UL 1581 § 1090 UL 1581 § 1100 FT2 IEC 60332-2-2 chemical resistance Good, application-related testing Gasoline resistance Good, application-related testing	Material wire insulation	
Flame resistance UL 1581 § 1090 UL 1581 § 1100 FT2 IEC 60332-2-2 chemical resistance Good, application-related testing Gasoline resistance Good, application-related testing	Amount wires	4
Flame resistance UL 1581 § 1090 UL 1581 § 1100 FT2 IEC 60332-2-2 chemical resistance Good, application-related testing Gasoline resistance Good, application-related testing	Conductor crosssection (wire)	0,75 mm²
chemical resistance Good, application-related testing Gasoline resistance Good, application-related testing	Flame resistance	UL 1581 § 1090 UL 1581 § 1100 FT2 IEC 60332-2-2
Gasoline resistance Good, application-related testing	chemical resistance	
	Gasoline resistance	-
	Oil resistance	Good, application-related testing DIN EN 60811-404