


## M8 male 0° / M12 female 0° A-cod.

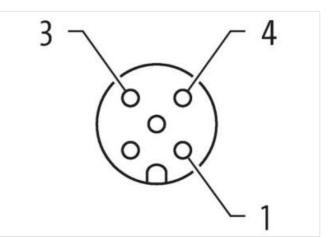
PUR 3x0.25 gy UL/CSA 2m

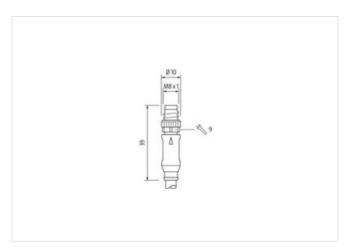
## 

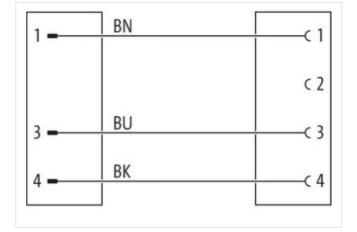
Male straight – female straight M8 – M12, 3-pole Art-No. 7005 - M12/M8 Lite - (plastic hexagonal screw) on request Further cable lengths on request. Plastic housings with good resistance against chemicals and oils. The resistance to aggressive media should be individually tested for your application. Further details on request.

## Link to Product



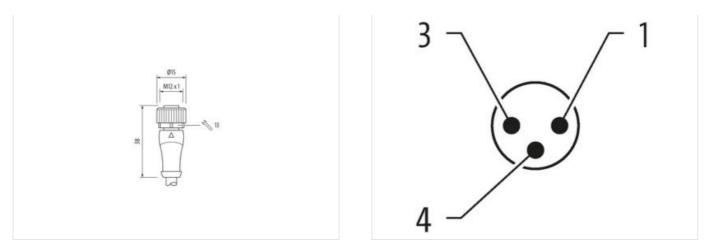






The information in this Product-PDF has been compiled with the utmost care. Liability for the correctness completeness and topicality of the information is restricted to gross negligence. Version: 2024-05-17





Product may differ from Image



| Cable length                              | 2 m               |
|---|-------------------|
| Side 1                                    |                   |
| Tightening torque                         | 0,4 Nm            |
| Mounting method                           | inserted, screwed |
| Coating contact                           | gold plated       |
| Family construction form                  | M8                |
| Thread                                    | M8 x 1            |
| suitable for corrugated tube (internal Ø) | 6,5 mm            |
| Coding                                    | A                 |
| Material contact                          | Copper alloy      |
| No. of poles                              | 3                 |
| Width across flats                        | SW9               |
| Side 2                                    |                   |
| Tightening torque                         | 0,6 Nm            |
| Mounting method                           | inserted, screwed |
| Coating contact                           | gold plated       |
| Family construction form                  | M12               |
| Thread                                    | M12 x 1           |
| suitable for corrugated tube (internal Ø) | 10 mm             |
| Coding                                    | A                 |
| Material contact                          | Copper alloy      |
| No. of poles                              | 3                 |
| Width across flats                        | SW13              |
| Commercial data                           |                   |
| ECLASS-6.0                                | 27279218          |
| ECLASS-6.1                                | 27279218          |
| ECLASS-7.0                                | 27279218          |
| ECLASS-8.0                                | 27279218          |
| ECLASS-9.0                                | 27060311          |
| ECLASS-10.1                               | 27060311          |
| ECLASS-11.1                               | 27060311          |
| ECLASS-12.0                               | 27060311          |

The information in this Product-PDF has been compiled with the utmost care. Liability for the correctness completeness and topicality of the information is restricted to gross negligence. Version: 2024-05-17



| ETIM-5.0  | EC001855  |
|---|---|
| customs tariff number   | 85444290  |
| GTIN  | 4048879124331   |
| Packaging unit  | 1   |
| Electrical data   Supply                                      |   |
|   | E0.1/   |
| Operating voltage AC max.                                     | 50 V<br>60 V  |
| Operating voltage DC max.<br>Operating voltage AC (UL-listed) | 30 V  |
| Operating voltage DC (UL-listed)                              | 30 V  |
| Current operating per contact max.                            | 4 A   |
|   | 70  |
| Device protection   Electrical                                |   |
| Degree of protection (EN IEC 60529)                           | IP65, IP67, IP68, IP66K   |
| Additional condition protection degree                        | inserted, screwed   |
| Pollution Degree  | 3   |
| Rated surge voltage   | 1,5 kV  |
| Material group (IEC 60664-1)                                  |   |
| Mechanical data   Material data                               |   |
| Coating locking   | Nickeled  |
| Material gasket   | FKM   |
| Material housing  | PUR   |
| Locking material  | Zinc die-casting  |
| Mechanical data   Mounting data                               |   |
| Mounting method   | inserted, screwed, Shaking protection   |
| Environmental characteristics   Climatic                      |   |
| Operating temperature min.                                    | -25 °C  |
| Operating temperature max.                                    | 85 °C   |
| Additional condition temperature range                        | depending on cable quality  |
| Important installation notes                                  |   |
| Note on strain relief   | Protect the connectors by suitable measures from mechanical loads, e.g. by the usage of cable ties.   |
| Note on bending radius  | Attention: Observe the permissible bending radii when laying cables, as the IP protection class can be<br>endangered by excessive bending forces. |
| Conformity  |   |
| Product standard  | DIN EN 61076-2-101 (M12), DIN EN 61076-2-114 (M8)   |
| Installation   Cable  |   |
| Cable identification  | 220   |
| Cable Type  | 2   |
| Jacket Color  | gray  |
| Type of Certificate   | cURus   |
| Amount stranding  | 1   |
| Stranding   | 3 wires twisted   |
| wire arrangement  | brown, black, blue  |
| Cable weigth  | 26,62 g/m   |
| Material jacket   | PUR   |
| Shore hardness jacket   | 85 ± 5 Shore A  |
| Freedom from ingredients (jacket)                             | lead-free, cadmium-free, CFC-free, silicone-free  |
| Outer-diameter (jacket)                                       | 4,3 mm  |
|   |   |
| Tolerance outer diameter (sheath)                             | ± 5 %   |
| Tolerance outer diameter (sheath)<br>Material wire insulation | ±5%<br>PVC  |
|   |   |
| Material wire insulation                                      | PVC   |

The information in this Product-PDF has been compiled with the utmost care. Liability for the correctness completeness and topicality of the information is restricted to gross negligence. Version: 2024-05-17



| Shore hardness wire insulation                    | 43 ± 5 Shore D                                       |
|---|--|
| Material properties wire insulation               | good machinability                                   |
| Ingredient freeness wire insulation               | lead-free, cadmium-free, CFC-free, silicone-free     |
| Amount strands (wire)                             | 32   |
| Diameter of single wires                          | 0,1 mm   |
| Conductor crosssection (wire)                     | 0,25 mm <sup>2</sup>                                 |
| Material conductor wire                           | Stranded copper wire, bare                           |
| Conductor type (wire)                             | strand class 6                                       |
| Traversing distance (C-track)                     | 5 m @ 25 °C   horizontal                             |
| Nominal voltage AC max.                           | 300 V  |
| Current load capacity (standard)                  | to DIN VDE 0298-4                                    |
| Current load capacity min. wire                   | 4,5 A  |
| Electrical resistance line constant wire          | 79 Ω/km @ 20 °C                                      |
| AC withstand voltage (wire - wire)                | 2 kV @ 60 s  |
| Power frequency withstand voltage (wire - jacket) | 2 kV @ 60 s  |
| Min. operating temperature (static)               | -30 °C   |
| Max. operating temperature (fixed)                | 00 °C  |
| Operating temperature min. (dynamic)              | -5 °C  |
| Operating temperature max. (dynamic)              | 80 °C  |
| Flame resistance                                  | UL 1581 § 1090   IEC 60332-2-2   UL 1581 § 1100 FT2  |
| chemical resistance                               | Good, application-related testing                    |
| Gasoline resistance                               | Good, application-related testing                    |
| Oil resistance                                    | DIN EN 60811-404   Good, application-related testing |
| Bending radius (fixed)                            | 10 x Outer diameter                                  |
| Bending radius (dynamic)                          | 15 x Outer diameter                                  |
| Travel speed (C-track)                            | 2 Mio. @ 25 °C                                       |

The information in this Product-PDF has been compiled with the utmost care. Liability for the correctness completeness and topicality of the information is restricted to gross negligence. Version: 2024-05-17