

## M8 male 0° / M12 female 0° A-cod.

PUR 3x0.25 gy UL/CSA+drag ch. 3.5m

Male straight - female straight

M8 - M12, 3-pole

Art-No. 7005 - M12/M8 Lite - (plastic hexagonal screw) on request

Further cable lengths on request.

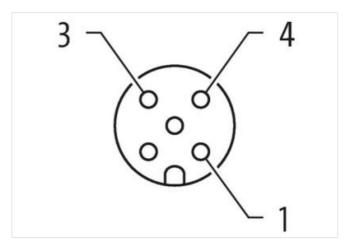
Plastic housings with good resistance against chemicals and oils.

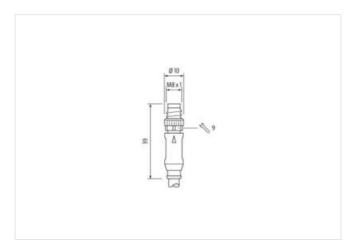
The resistance to aggressive media should be individually tested for your application. Further details on request.

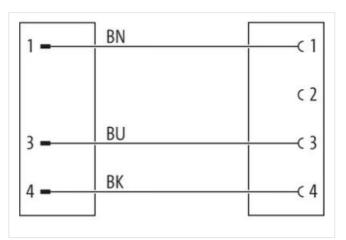
## **Link to Product**

## Illustration





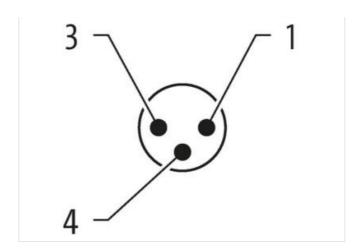






stay connected





Product may differ from Image











Cable length 3,5 m  Side 1  Tightening torque 0,4 Nm  Mounting method inserted, screwed  Coating contact gold plated  Family construction form M8  Thread M8 x 1  suitable for corrugated tube (internal Ø) 6,5 mm  Coding A  Material contact Copper alloy	
Tightening torque 0,4 Nm  Mounting method inserted, screwed  Coating contact gold plated  Family construction form M8  Thread M8 x 1  suitable for corrugated tube (internal Ø) 6,5 mm  Coding A	
Mounting method inserted, screwed  Coating contact gold plated  Family construction form M8  Thread M8 x 1  suitable for corrugated tube (internal Ø) 6,5 mm  Coding A	
Coating contact gold plated  Family construction form M8  Thread M8 x 1  suitable for corrugated tube (internal Ø) 6,5 mm  Coding A	
Family construction form  M8  Thread  M8 x 1  suitable for corrugated tube (internal Ø)  Coding  A	
Thread M8 x 1 suitable for corrugated tube (internal Ø) 6,5 mm Coding A	
suitable for corrugated tube (internal Ø) 6,5 mm  Coding A	
Coding A	
Material contact Copper alloy	
No. of poles 3	
Width across flats SW9	
Side 2	
Tightening torque 0,6 Nm	
Mounting method inserted, screwed	
Coating contact gold plated	
Family construction form M12	
Thread M12 x 1	
suitable for corrugated tube (internal Ø) 10 mm	
Coding A	
Material contact Copper alloy	
No. of poles 3	
Width across flats SW13	
Commercial data	
ECLASS-6.0 27279218	
ECLASS-6.1 27279218	
ECLASS-7.0 27279218	
ECLASS-8.0 27279218	
ECLASS-9.0 27060311	
ECLASS-10.1 27060311	
ECLASS-11.1 27060311	
ECLASS-12.0 27060311	



ETIM-5.0	EC001855
customs tariff number	85444290
GTIN	4048879722001
Packaging unit	1
Electrical data   Supply	
,	
Operating voltage AC max.	50 V
Operating voltage DC max.	60 V
Operating voltage AC (UL-listed)	30 V
Operating voltage DC (UL-listed)	30 V
Current operating per contact max.	4 A
Device protection   Electrical	
Degree of protection (EN IEC 60529)	IP65, IP67, IP68, IP66K
Additional condition protection degree	inserted, screwed
Pollution Degree	3
Rated surge voltage	1,5 kV
Material group (IEC 60664-1)	
Mechanical data   Material data	
Coating locking	Nickeled
Material gasket	FKM
Material housing	PUR
Locking material	Zinc die-casting
Mechanical data   Mounting data	
Mounting method	inserted, screwed, Shaking protection
Environmental characteristics   Climatic	
Operating temperature min.	-25 °C
Operating temperature max.	85 °C
Additional condition temperature range	depending on cable quality
Important installation notes	
Note on strain relief	Protect the connectors by suitable measures from mechanical loads, e.g. by the usage of cable ties.
Note on bending radius	<b>Attention:</b> Observe the permissible bending radii when laying cables, as the IP protection class can be endangered by excessive bending forces.
Conformity	
Product standard	DIN EN 61076-2-101 (M12), DIN EN 61076-2-114 (M8)
Installation   Cable	
Cable identification	230
Cable Type	3
Jacket Color	gray
Type of Certificate	cURus
Amount stranding	1
Stranding	3 wires twisted
wire arrangement	brown, black, blue
Traversing distance (C-track)	10 m @ 25 °C   horizontal
Cable weigth	26,4 g/m
Material jacket	PUR
Shore hardness jacket	90 ± 5 Shore A
Freedom from ingredients (jacket)	lead-free, cadmium-free, CFC-free, halogen-free, silicone-free
Outer-diameter (jacket)	4,1 mm
Tolerance outer diameter (sheath)	± 5 %
Material wire insulation	PP
Amount wires	3
Outer diameter insulation	1,25 mm



Outer diameter tolerance core insulation	±5%
Shore hardness wire insulation	70 ± 5 Shore D
Ingredient freeness wire insulation	lead-free, cadmium-free, CFC-free, halogen-free, silicone-free
Amount strands (wire)	32
Diameter of single wires	0,1 mm
Conductor crosssection (wire)	0,25 mm²
Material conductor wire	Stranded copper wire, bare
Conductor type (wire)	strand class 6
Nominal voltage AC max.	300 V
Current load capacity (standard)	to DIN VDE 0298-4
Current load capacity min. wire	4,5 A
Electrical resistance line constant wire	79 Ω/km @ 20 °C
AC withstand voltage (wire - wire)	2,5 kV @ 60 s
Power frequency withstand voltage (wire - jacket)	2,5 kV @ 60 s
Min. operating temperature (static)	-40 °C
Max. operating temperature (fixed)	80 °C / 90 °C @ 10000 h Operation
Operating temperature min. (dynamic)	-25 °C
Operating temperature max. (dynamic)	80 °C / 90 °C @ 10000 h Operation
Flame resistance	IEC 60332-2-2   UL 1581 § 1090   UL 1581 § 1100 FT2
chemical resistance	Good, application-related testing
Gasoline resistance	Good, application-related testing
Oil resistance	Good, application-related testing   DIN EN 60811-404
Bending radius (fixed)	5 x Outer diameter
Bending radius (dynamic)	10 x Outer diameter
Travel speed (C-track)	10 Mio. @ 25 °C
No. of torsion cycles	2 Mio.
Torsion stress	± 180 °/m
Torsion speed	35 cycles/min