

M8 male 0° / M12 female 0° A-cod.

PUR 3x0.25 gy UL/CSA+robot+drag ch. 5m

Male straight – female straight Zinc die casting, save-cover coated M8 – M12, 3-pole

Art-No. 7005 - M12/M8 Lite - (plastic hexagonal screw) on request

Further cable lengths on request.

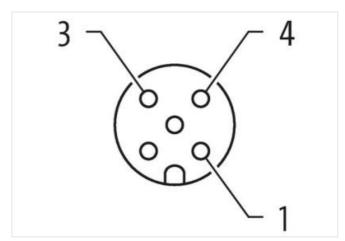
Plastic housings with good resistance against chemicals and oils.

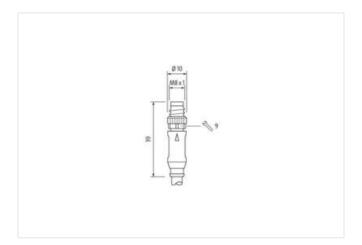
The resistance to aggressive media should be individually tested for your application. Further details on request.

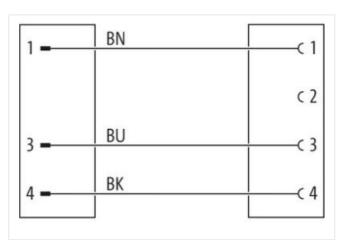
Link to Product

Illustration



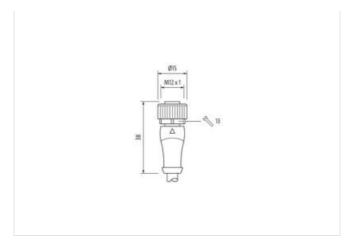


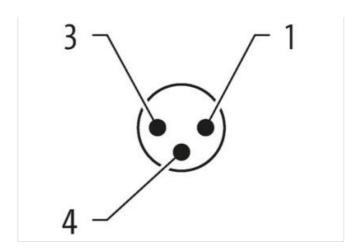






stay connected





Product may differ from Image











Cable length	5 m
Side 1	
Tightening torque	0,4 Nm
Mounting method	inserted, screwed
Coating contact	gold plated
Family construction form	M8
Thread	M8 x 1
suitable for corrugated tube (internal \emptyset)	6,5 mm
Coding	A
Material contact	Copper alloy
No. of poles	3
Width across flats	SW9
Side 2	
Tightening torque	0,6 Nm
Mounting method	inserted, screwed
Coating contact	gold plated
Family construction form	M12
Thread	M12 x 1
suitable for corrugated tube (internal \emptyset)	10 mm
Coding	A
Material contact	Copper alloy
No. of poles	3
Width across flats	SW13
Commercial data	
ECLASS-6.0	27279218
ECLASS-6.1	27279218
ECLASS-7.0	27279218
ECLASS-8.0	27279218
ECLASS-9.0	27060311
ECLASS-10.1	27060311
ECLASS-11.1	27060311
ECLASS-12.0	27060311



stay connected

ETIM-5.0	EC001855
customs tariff number	85444290
GTIN	4048879313827
Packaging unit	1
Electrical data Supply	
Operating voltage AC max.	50 V
Operating voltage DC max.	60 V
Operating voltage AC (UL-listed)	30 V
Operating voltage DC (UL-listed)	30 V
Current operating per contact max.	4 A
	4 A
Device protection Electrical	
Degree of protection (EN IEC 60529)	IP65, IP67, IP68, IP66K
Additional condition protection degree	inserted, screwed
Pollution Degree	3
Rated surge voltage	1,5 kV
Material group (IEC 60664-1)	T .
Mechanical data Material data	
Coating locking	safe-cover coated
Material gasket	FKM
Material housing	PUR
Locking material	Zinc die-casting
Mechanical data Mounting data	
Mounting method	inserted, screwed, Shaking protection
Environmental characteristics Climatic	
Operating temperature min.	-25 °C
Operating temperature max.	85 °C
Additional condition temperature range	depending on cable quality
Important installation notes	
Note on strain relief	Protect the connectors by suitable measures from mechanical loads, e.g. by the usage of cable ties.
Note on bending radius	Attention: Observe the permissible bending radii when laying cables, as the IP protection class can be endangered by excessive bending forces.
Conformity	
Product standard	DIN EN 61076-2-101 (M12), DIN EN 61076-2-114 (M8)
Installation Cable	
Cable identification	250
Cable identification Cable Type	250 5
Cable Type	5
Cable Type Jacket Color	5 gray
Cable Type Jacket Color Type of Certificate	5 gray cURus
Cable Type Jacket Color Type of Certificate Amount stranding	5 gray cURus 1
Cable Type Jacket Color Type of Certificate Amount stranding Stranding	5 gray cURus 1 3 wires twisted
Cable Type Jacket Color Type of Certificate Amount stranding Stranding wire arrangement	gray cURus 1 3 wires twisted brown, black, blue
Cable Type Jacket Color Type of Certificate Amount stranding Stranding wire arrangement Cable weigth	gray cURus 1 3 wires twisted brown, black, blue 26,4 g/m
Cable Type Jacket Color Type of Certificate Amount stranding Stranding wire arrangement Cable weigth Material jacket	gray cURus 1 3 wires twisted brown, black, blue 26,4 g/m PUR
Cable Type Jacket Color Type of Certificate Amount stranding Stranding wire arrangement Cable weigth Material jacket Shore hardness jacket	gray cURus 1 3 wires twisted brown, black, blue 26,4 g/m PUR 58 ± 3 Shore D
Cable Type Jacket Color Type of Certificate Amount stranding Stranding wire arrangement Cable weigth Material jacket Shore hardness jacket Freedom from ingredients (jacket)	gray cURus 1 3 wires twisted brown, black, blue 26,4 g/m PUR 58 ± 3 Shore D lead-free, cadmium-free, CFC-free, halogen-free, silicone-free
Cable Type Jacket Color Type of Certificate Amount stranding Stranding wire arrangement Cable weigth Material jacket Shore hardness jacket Freedom from ingredients (jacket) Outer-diameter (jacket)	gray cURus 1 3 wires twisted brown, black, blue 26,4 g/m PUR 58 ± 3 Shore D lead-free, cadmium-free, CFC-free, halogen-free, silicone-free 4,3 mm
Cable Type Jacket Color Type of Certificate Amount stranding Stranding wire arrangement Cable weigth Material jacket Shore hardness jacket Freedom from ingredients (jacket) Outer-diameter (jacket) Tolerance outer diameter (sheath)	gray cURus 1 3 wires twisted brown, black, blue 26,4 g/m PUR 58 ± 3 Shore D lead-free, cadmium-free, CFC-free, halogen-free, silicone-free 4,3 mm ± 5 %
Cable Type Jacket Color Type of Certificate Amount stranding Stranding wire arrangement Cable weigth Material jacket Shore hardness jacket Freedom from ingredients (jacket) Outer-diameter (jacket) Tolerance outer diameter (sheath) Material wire insulation	gray cURus 1 3 wires twisted brown, black, blue 26,4 g/m PUR 58 ± 3 Shore D lead-free, cadmium-free, CFC-free, halogen-free, silicone-free 4,3 mm ± 5 % PP



stay connected

Shore hardness wire insulation	74 ± 3 Shore D
Ingredient freeness wire insulation	lead-free, cadmium-free, CFC-free, halogen-free, silicone-free
Amount strands (wire)	32
Diameter of single wires	0,1 mm
Conductor crosssection (wire)	0,25 mm ²
Material conductor wire	Stranded copper wire, bare
Conductor type (wire)	strand class 6
Traversing distance (C-track)	5 m @ 25 °C horizontal
Nominal voltage AC max.	300 V
Current load capacity (standard)	to DIN VDE 0298-4
Current load capacity min. wire	4,5 A
Electrical resistance line constant wire	79 Ω/km @ 20 °C
AC withstand voltage (wire - wire)	2,5 kV @ 60 s
Power frequency withstand voltage (wire - jacket)	2,5 kV @ 60 s
Min. operating temperature (static)	-40 °C
Max. operating temperature (fixed)	80 °C / 90 °C @ 10000 h Operation
Operating temperature min. (dynamic)	-25 °C
Operating temperature max. (dynamic)	80 °C / 90 °C @ 10000 h Operation
Flame resistance	IEC 60332-2-2 UL 1581 § 1100 FT2 UL 1581 § 1090
chemical resistance	Good, application-related testing
Gasoline resistance	Good, application-related testing
Oil resistance	Good, application-related testing DIN EN 60811-404
Bending radius (fixed)	5 x Outer diameter
Bending radius (dynamic)	10 x Outer diameter
Travel speed (C-track)	10 Mio. @ 25 °C
No. of torsion cycles	1 Mio.
Torsion stress	± 360 °/m
Torsion speed	35 cycles/min