

## M8 male 0° / M12 female 0° A-cod.

PUR 3x0.25 bk UL/CSA+robot+drag ch. 0.2m

Male straight – female straight Zinc die casting, save-cover coated M8 – M12, 3-pole

Art-No. 7005 - M12/M8 Lite - (plastic hexagonal screw) on request

Further cable lengths on request.

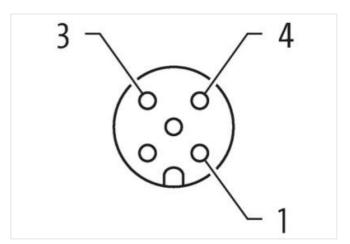
Plastic housings with good resistance against chemicals and oils.

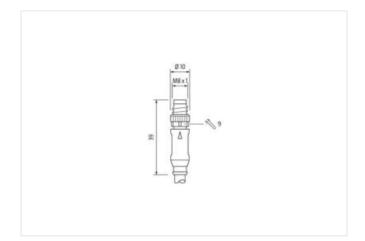
The resistance to aggressive media should be individually tested for your application. Further details on request.

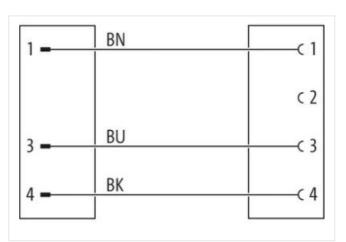
## **Link to Product**

## Illustration



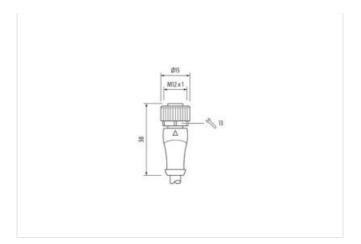


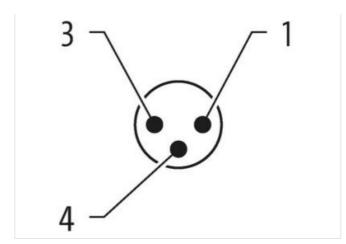






stay connected





Product may differ from Image











Side 1       Tightening torque     0,4 Nm       Mounting method     inserted, screwed       Coating contact     gold plated       Family construction form     M8       Thread     M8 x 1       suitable for corrugated tube (internal Ø)     6,5 mm       Coding     A       Material contact     Copper alloy	
Mounting method     inserted, screwed       Coating contact     gold plated       Family construction form     M8       Thread     M8 x 1       suitable for corrugated tube (internal Ø)     6,5 mm       Coding     A	
Coating contact gold plated  Family construction form M8  Thread M8 x 1  suitable for corrugated tube (internal Ø) 6,5 mm  Coding A	
Family construction form M8  Thread M8 x 1  suitable for corrugated tube (internal Ø) 6,5 mm  Coding A	
Thread M8 x 1 suitable for corrugated tube (internal Ø) 6,5 mm Coding A	
suitable for corrugated tube (internal Ø) 6,5 mm  Coding A	
Coding A	
Metavial contact Common eller	
Material contact Copper alloy	
No. of poles 3	
Width across flats SW9	
Side 2	
Tightening torque 0,6 Nm	
Mounting method inserted, screwed	
Coating contact gold plated	
Family construction form M12	
Thread M12 x 1	
suitable for corrugated tube (internal Ø) 10 mm	
Coding A	
Material contact Copper alloy	
No. of poles 3	
Width across flats SW13	
Commercial data	
ECLASS-6.0 27061801	
ECLASS-6.1 27279218	
ECLASS-7.0 27279218	
ECLASS-8.0 27279218	
ECLASS-9.0 27060311	
ECLASS-10.1 27060311	
ECLASS-11.1 27060311	
ECLASS-12.0 27060311	



stay connected

ETIM-5.0	EC001855
customs tariff number	85444290
GTIN	4048879747776
Packaging unit	1
Electrical data   Supply	
Operating voltage AC max.	50 V
Operating voltage DC max.	60 V
Operating voltage AC (UL-listed)	30 V
Operating voltage DC (UL-listed)	30 V
Current operating per contact max.	4 A
	77.
Device protection   Electrical	IDOS IDOS IDOS
Degree of protection (EN IEC 60529)	IP65, IP67, IP68, IP66K
Additional condition protection degree	inserted, screwed
Pollution Degree	3
Rated surge voltage	1,5 kV
Material group (IEC 60664-1)	I
Mechanical data   Material data	
Coating locking	safe-cover coated
Material gasket	FKM
Material housing	PUR
Locking material	Zinc die-casting
Mechanical data   Mounting data	
Mounting method	inserted, screwed, Shaking protection
Environmental characteristics   Climatic	
Operating temperature min.	-25 °C
Operating temperature max.	85 °C
Additional condition temperature range	depending on cable quality
Conformity	
Product standard	DIN EN 61076-2-101 (M12), DIN EN 61076-2-114 (M8)
	DIN EN 01070-2-101 (NI12), DIN EN 01070-2-114 (NIO)
Installation   Cable	
Cable identification	650
Cable Type	5
Jacket Color	black
Type of Certificate	cURus
Amount stranding	1
Stranding	3 wires twisted
wire arrangement	brown, black, blue
No. of bending cycles (C-track)	10 Mio. @ 25 °C
Cable weigth	26,4 g/m
Material jacket	PUR
Shore hardness jacket	58 ± 3 Shore D
Freedom from ingredients (jacket)	lead-free, cadmium-free, CFC-free, halogen-free, silicone-free
Outer-diameter (jacket)	4,3 mm
Tolerance outer diameter (sheath)	±5%
Material wire insulation	PP
Amount wires	3
Outer diameter insulation	1,25 mm
Outer diameter tolerance core insulation	±5%
Shore hardness wire insulation	74 ± 3 Shore D
Ingredient freeness wire insulation	lead-free, cadmium-free, CFC-free, halogen-free, silicone-free
Amount strands (wire)	32



stay connected

Diameter of single wires	0,1 mm
Conductor crosssection (wire)	0,25 mm <sup>2</sup>
Material conductor wire	Stranded copper wire, bare
Conductor type (wire)	strand class 6
Traversing distance (C-track)	5 m @ 25 °C   horizontal
Current load capacity (standard)	to DIN VDE 0298-4
Current load capacity min. wire	4,5 A
Electrical resistance line constant wire	79 Ω/km @ 20 °C
Nominal voltage power AC max.	300 V
Power frequency withstand voltage power (wire - jacket)	2,5 kV @ 60 s
AC withstand voltage power (wire - wire)	2,5 kV @ 60 s
Min. operating temperature (static)	-40 °C
Max. operating temperature (fixed)	80 °C / 90 °C @ 10000 h Operation
Operating temperature min. (dynamic)	-25 °C
Operating temperature max. (dynamic)	80 °C / 90 °C @ 10000 h Operation
UV resistance	DIN EN ISO 4892-2 A
Flame resistance	IEC 60332-2-2   UL 1581 § 1100 FT2   UL 1581 § 1090
chemical resistance	Good, application-related testing
Gasoline resistance	Good, application-related testing
Oil resistance	DIN EN 60811-404   Good, application-related testing
Bending radius (fixed)	5 x Outer diameter
Bending radius (dynamic)	10 x Outer diameter
No. of torsion cycles	1 Mio.
Torsion speed	35 cycles/min
Torsion stress	± 360 °/m