

M8 male 0° A-cod. / MSUD valve plug C-8mm small

PVC 3x0.34 bk UL/CSA 9m

MSUD Form C (8 mm) – M8, male straight 24 V AC ±20% / DC ±25% 2-pole used LED and suppression

Further cable lengths on request.

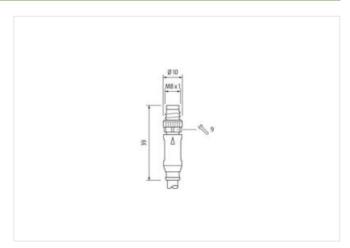
Plastic housings with good resistance against chemicals and oils.

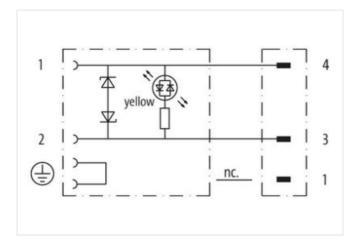
The resistance to aggressive media should be individually tested for your application. Further details on request.

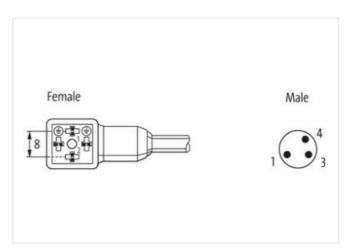
Link to Product

Illustration

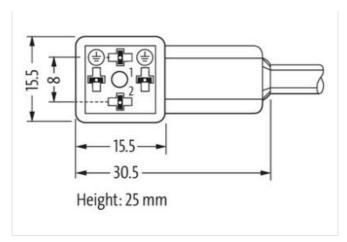












Product may differ from Image

Cable length	9 m	
Side 1		
Tightening torque	0,4 Nm	
Family construction form	M8	
Thread	M2.5	
Material	PUR	
Width across flats	SW9	
Side 2		
Tightening torque	0,4 Nm	
Thread	M8 x 1	
Material	PBT	
Commercial data		
ECLASS-6.0	27279218	
ECLASS-7.0	27279218	
ECLASS-8.0	27279218	
ECLASS-9.0	27060311	
ECLASS-10.1	27060312	
ECLASS-11.1	27060312	
ECLASS-12.0	27060312	
ETIM-5.0	EC001855	
customs tariff number	85444290	
GTIN	4048879471435	
Packaging unit	1	
Electrical data		
Capacity CX	20 ms	
Electrical data Supply		
Operating voltage AC	24 V	
Operating voltage AC min.	19,2 V	
Operating voltage AC max.	28,8 V	
Operating voltage DC	24 V	
Operating voltage DC min.	18 V	-
Operating voltage DC max.	30 V	
Cut-off peak voltage max.	55 V	-
Current operating per contact max.	4 A	
Diagnostics		
Status indication LED	yellow	



stay connected

Additional super voltage 0.8 kV Additional super service 100c, 2-Dode Machanical data Material data Color housing Didax Material housing Plastic Color housing Didax Material housing Plastic Color material data Mounting data Machanical data Mounting data Mounting method Inserted, sorewed Environmental characteristics Climatic Coperating temperature min. -25 °C Coperating temperature min. -25 °C Coperating temperature max 85 °C Additional condition interpretature range Important installation notes Viole on staria relief Protect the connectors by suitable measures from mechanical loads, e.g. by the usage of cable ties. National of the protect Protect the connectors by suitable measures from mechanical loads, e.g. by the usage of cable ties. National of the protect Protect the connectors by suitable measures from mechanical loads, e.g. by the usage of cable ties. National of the protect Protect the connectors by suitable measures from mechanical loads, e.g. by the usage of cable ties. National of the protect Protect the connectors by suitable measures from mechanical loads, e.g. by the usage of cable ties. National of the protect Protect the connectors by suitable measures from mechanical loads, e.g. by the usage of cable ties. National order of the protect Protect the connectors by suitable measures from mechanical loads, e.g. by the usage of cable ties. National order of the protect Protect the connectors by suitable measures from mechanical loads, e.g. by the usage of cable ties. National order of the protect Protect the connectors by suitable measures from mechanical loads, e.g. by the usage of cable ties. National order of the protect Protect the connectors by suitable measures from mechanical loads, e.g. by the usage of cable ties. National order of the protect ties of the protect ties of the protect ties of the pr	Degree of protection (EN IEC 60529)	IP65, IP67, IP68, IP66K
Raidot surge voitage 0,8 kV Mochanical data Material data Mochanical data Material data Coating locking Nickeled Color housing black Makerial housing Plastic Locking material Zinc die casting Mochanical data Mounting data Mounting method Insented, sorewed Environmental characteristics Climatic Operating temperature man. 25 °C Operating temperature man. 25 °C Operating temperature man. 25 °C Operating temperature man. 26 °C Operating	<u> </u>	
Ascetional suppressor Mochanical data Material data Material data Mochanical data Material data Mochanical data Material housing Nickeled Color housing Plastic Color housing Plastic Color housing Plastic Coloring material Zinc die-casting Mechanical data Mounting data Mounting method Inserted, screwed Environmental characteristics Climatic Departing temperature max. 25 °C Departing temperature max. 85 °C Additional condition temperature preparature range depending on cable quality Important installation notes Work on strain relief Protect the connectors by suitable measures from mechanical loads, e.g. by the usage of cable fless. Note on banding radius Attention. Conceive the paremissible bending radii when laying cables, as the iP protection class can be endangered by excessive bending forces. Installation Cable Lateration Cab	<u> </u>	•
Mechanical data Naterial data Nickeled Coaning looking black Meterial housing Plastic Locking material Zinc die casting Mechanical data Mounting data Weberland (Servewed) Environmental characteristics Climatic Operating temperature min. 25 °C Operating temperature man. 65 °C Additional condition temperature may depending on cable quality Morting method Protect the connectors by suitable measures from mechanical loads, e.g. by the usage of cable ties. Note on strain relief Protect the connectors by suitable measures from mechanical loads, e.g. by the usage of cable ties. Note on bending radius Attentions: Observe the permissible bending radii when laying cables, as the IP protection class can be endangered by excessive bending forces. Installation Cable Cable destribution 613 Cable destribution Cable 1 Stocket Color black Upper of Certificate CURs. Amount stranding 1 Stranding 3 wives twisted Wrive arrangement brown, black, blue Cable weight 34,1 g/m Markerial special		
Costing looking Nickeled Color Inousing black Makerian Inousing Plastic Locking material Zinc die-casting Mechanical data Mounting data Mounting matthod inserted, screwed Environmental characteristics Climatic Operating temperature man. 25 °C Additional condition temperature range depending on cable quality Important installation notes Note on starian relief Protect the connectors by suitable measures from mechanical loads, e.g. by the usage of cable files. Note on bending radius and protect the connectors by suitable measures from mechanical loads, e.g. by the usage of cable files. Note on bending radius protect the connectors by suitable measures from mechanical loads, e.g. by the usage of cable files. Note on bending radius protect the connectors by suitable measures from mechanical loads, e.g. by the usage of cable files. Note on bending radius protect the connectors by suitable measures from mechanical loads, e.g. by the usage of cable files. Note on bending radius protection class can be endangered by excessive bending forces. Installation (Cable Cable identification flat Salaked Color black Type of Certificate cUPlus Annount stranding 1 stranding 2 stranding 1 stranding 2 stranding 2 stranding 2 stranding 2 s		2,000, 2,2,000
Description	·	
Material housing Plastic Locking material Locking material Locking material Locking material Mechanical data Mounting data Mechanical data Mounting data Mounting method inserted, screwed Environmental characteristics Climatic Deparating temperature min25 °C Operating temperature max. 85 °C Additional condition temperature range depending on cable quality Important installation notes Note on strain relief Protect the connectors by suitable measures from mechanical loads, e.g. by the usage of cable field. Note on bending radius Attention: Observe the permissible bending radii when laying cables, as the IP protection class can be endangered by excessive bending forces. Installation Cable Cable identification 613 Lacket Color black Type of Certificate UPUs Wire arrangement UPUs Catalla identification 1 1 Stranding 3 wires twisted wire arrangement brown, black, blue Cable weigh 34,1 gm Material pachet PVC Shore hardness jacket 85 ± 5 Shore A Froedom from ingredients (jacket) Lead free, cadmium-free, CFC-free, silicone-free Outer diameter (jacket) 4,8 mm Material procepties were insulation PVC Amount wires 3 0 Outer diameter follorance core insulation 1 1,25 mm Outer diameter insulation 1 1,25 mm Outer diameter insulation 1 1,25 mm Outer diameters wire insulation 1 1,25 mm Outer diameters wire insulation 1 1,25 mm Outer diameters wire insulation 1 1,25 mm Outer diameter (selection) 1,25 mm Outer diameter (selection) 1,25 mm Outer diameter (selection) 1,25 mm Outer diameter insulation 1 1,25 mm Outer diameter insulation 1 1,25 mm Outer diameter insulation 1 1,25 mm Outer diameter (selection) 1,25 mm Outer diameter insulation 1 1,25 mm Outer diameter insul	<u> </u>	
Decking material Zinc die casting Mochanical data Mounting data Mounting method Inserted, screwed Environmental characteristics Climatic Operating temperature min. -25 °C Operating temperature max. 85 °C Additional condition tomperature range depending on cable quality Important Installation notes Vote on bending radius Note on bending radius Attention: Observe the permissible bending radii when laying cables, as the IP protection class can be endangered by excessive bending forces. Installation Cable Cable (entification) 613 Cable (appending of the color) 1 Lacket Color black 1 Type of Certificate CURus Amount stranding 1 Stranding 3 wires twisted Wide aurangement brown, black, blue Cable weigh 34,1 g/m Material picket 85 ± 5 Shore A Freedom from ingredients (jacket) 1 gent free, centimenter, (jacket) 4,6 mm Outer diameter (insulation 45 ± 5 Shore D Material properties wire insulation 45 ± 5 Shore D		
Mechanical data Mounting data Mounting method inserted, screwed Environmental characteristics Climatic 25 °C Operating temperature minx.		
Mounting method inserted, screwed Environmental characteristics Climatic Operating temperature max. 85 °C Additional condition temperature range depending on cable quality Important installation notes Note on strain relief Protect the connectors by suitable measures from mechanical loads, e.g. by the usage of cable ties. Note on bending radius Attention: Observe the permissible bending radii when laying cables, as the IP protection class can be endangered by excessive bending forces. Cable identification 613 Cable Type 1 Lakekt Color black Type of Certificate cURbus Amount stranding 1 Stranding 3 wires Invisted Wire arrangement brown, black, blue Cable wight 34,1 g/m Material jacket PVC Shore hardness jacket PVC Shore hardness jacket 4,6 mm Tolerance outer diameter (sheath) ± 5 % Material inciketh) 4,6 mm Tolerance outer diameter (sheath) ± 5 % Material properties wire insulation 1,28 mm Outer diameter (jacketh) 4,5 mm Outer diameter insulation 1,28 mm Outer diameter insulation 1,28 mm Outer diameter (sheath) 4,5 shore D Meterial properties wire insulation 1,5 mm Conductor crosssection (wire) 19 Dameter of single wires 0,34 mm² Material conductor wire 5 stranded copper wire, bare Conductor type (wire) 5 randed copper wire, bare Conductor type (wire) 5 randed copper wire, bare Cornected capacity (standard) 1,5 NV DE 0298 4 Current load capacity (standard) 1,5 NV DE 0298 4 Current load capacity (standard) 2,5 NV B 05 shore D	Locking material	Zinc die-casting
Environmental characteristics Climatic Operating temperature min. 25 °C Operating temperature max. 85 °C depending on cable quality Important installation temperature range Important installation notes Wole on Strain relief Note on bending radius Protect the connectors by suitable measures from mechanical loads, e.g., by the usage of cable lies. Attention: Coserve the permissible bending radii when laying cables, as the IP protection class can be ordangered by excessive bending forces. Installation Cable Cable identification 613 Cable Type 1 1 Lacket Color black Color black Type of Certificate class Color black Color black Stranding 3 wires twisted Wire arrangement brown, black, blue Cable weight 34,1 gm Meterial jacket PVC Shore hardness jacket PVC Shore hardness jacket Bed-free, cadmium-free, CFC-free, silicone-free Outer-dismeter (jacket) 4,6 mm Tolerance outer diameter (sheath) ± 5 % Material wire simulation PVC Amount wires 3 Duter diameter insulation PVC Amount wires 5 % Shore hardness wire insulation good machinalpility Important insulation PVC Amount wires 5 % Shore hardness wire insulation good machinalpility Important insulation PVC Amount wires 1,25 mm Duter diameter (sheath) 5 % Material groperties wire insulation good machinalpility Important insulation PVC Amount strands (wire) 19 Diameter of single wires 0,15 mm Conductor crosses wire insulation 1,25 mm Diameter of single wires 0,15 mm Conductor type (wire) 0,34 mm² Material conductor wire 0,15 mm Conductor type (wire) 0,34 mm² Material conductor wire 0,15 mm Conductor type (wire) 0,34 mm² Material conductor wire 0,15 mm Conductor type (wire) 0,15 mm Conductor type (w	Mechanical data Mounting data	
Operating temperature min. 25 °C Operating temperature max. 85 °C Additional condition temperature max. 85 °C Additional condition temperature max. 85 °C Mote on strain relief Protect the connectors by suitable measures from mechanical loads, e.g., by the usage of cable ties. Attention: Observe the permissible bending radii when laying cables, as the IP protection class can be endangered by excessive bending forces. Installation Cable Sabel identification 613 Cable identification 613 Cable identification 613 Cable identification 1 Installation 2 Installation 1	Mounting method	inserted, screwed
Operating temperature max. 85 °C Additional condition temperature range depending on cable quality Important installation notes Protect the connectors by suitable measures from mechanical loads, e.g. by the usage of cable ties. Note on strain relief Protect the connectors by suitable measures from mechanical loads, e.g. by the usage of cable ties. Note on bending radius Attention: Observe the permissible bending radii when laying cables, as the IP protection class can be endangered by excessive bending forces. Installation Cable Cable identification 613 Cable identification 613 Cable Color black Type of Certificate cURus Amount stranding 1 Stranding 1 Stranding 3 wires twisted Wire arrangement brown, black, blue Cable weight 34,1 g/m Material jacket PVC Shore hardness jacket 85 ± 5 Shore A Freedom from ingredients (jacket) 4.6 mm Outer-diameter (jacket) 4.6 mm Outer-diameter (jacket) 4.5 mm Material wrie insulation PVC	Environmental characteristics Climatic	
Important installation notes Note on strain relief Attention: Observe the permissible bending radii when laying cables, e.g. by the usage of cable ties. Attention: Observe the permissible bending radii when laying cables, as the IP protection class can be endangered by excessive bending forces. Attention: Observe the permissible bending radii when laying cables, as the IP protection class can be endangered by excessive bending forces. Attention: Observe the permissible bending radii when laying cables, as the IP protection class can be endangered by excessive bending forces. Attention: Observe the permissible bending radii when laying cables, as the IP protection class can be endangered by excessive bending forces. Attention: Observe the permissible bending radii when laying cables, as the IP protection class can be endangered by excessive bending forces. Attention: Observe the permissible bending radii when laying cables, as the IP protection class can be endangered by excessive bending forces. Attention: Observe the permissible bending radii when laying cables, as the IP protection class can be endangered by excessive bending forces. Attention: Observe the permissible bending radii when laying cables, as the IP protection class can be endangered by excessive bending forces. Battention: Observe the permissible bending radii when laying cables, as the IP protection class can be endangered by excessive bending forces. Battention: Observe the permissible bending forces. Battentio	Operating temperature min.	-25 °C
Additional conflition temperature range depending on cable quality Protect the connectors by suitable measures from mechanical loads, e.g. by the usage of cable ties. Attention: Observe the permissible bending radii when laying cables, as the IP protection class can be endangered by excessive bending forces. Attention: Observe the permissible bending radii when laying cables, as the IP protection class can be endangered by excessive bending forces. Bable Type 1 1 Jacket Color black Type of Certificate CURus Anount stranding 1 1 Stranding 3 wires twisted wire arrangement brown, black, blue Cable weight 34,1 g/m Material jacket PVC Shore hardness jacket 85 ± 5 Shore A Freedom from ingredients (jacket) 46 mm Tolerance outer diameter (sheath) ± 5 % Material wire insulation PVC Amount strands wire insulation 1,25 mm Outer diameter core insulation 1,25 mm Outer diameter core insulation 1,25 mm Outer diameter swire insulation 1,25 mm Outer diameter (swire) 19 Diameter of single wires Conductor type (wire) 19 Diameter of single wires Conductor type (wire) 5tranded capper wire, bare Correct load capacity rink, wire 6 A Current load capacity rink, wire 6 A Current loa	· · · · · · · · · · · · · · · · · · ·	85 °C
Important installation notes Protect the connectors by suitable measures from mechanical loads, e.g. by the usage of cable ties. Note on bending radius Attention: Observe the permissible bending radii when laying cables, as the IP protection class can be endangered by excessive bending forces. Installation Cable Cable identification 613 Cable Type 1 Jacket Color black Uppe of Certificate cURus Annount stranding 1 Stranding 3 wires twisted wire arrangement brown, black, blue Cable weight 34.1 g/m Material jacket PVC Shore hardness jacket 85 ± 5 Shore A Freedom from ingredients (jacket) 1ead-free, cadmium-free, CFC-free, silicone-free Outer-diameter (jacket) 4,6 mm Tolerance outer diameter (sheath) ± 5 % Material wire insulation 1,25 mm Outer diameter tolerance core insulation ± 5 Shore D Material properties wire insulation 4 5 ± 5 Shore D Diameter of single wires 0,15 mm Conductor roressection (wire) 0,34 mm² Co		
Note on strain relief Protect the connectors by suitable measures from mechanical loads, e.g. by the usage of cable ties. Note on bending radius Attention: Observe the permissible bending radii when laying cables, as the IP protection class can be endangered by excessive bending forces. Attention: Observe the permissible bending radii when laying cables, as the IP protection class can be endangered by excessive bending forces. Cable identification 613 Cable Type 1 Lacket Color black Type of Cartificate cURus Amount stranding 1 Stranding 3 wires twisted Write arrangement brown, black, blue Cable weigth 34.1 g/m Material jacket PVC Shore hardness jacket 85 ± 5 Shore A Freedom from ingredients (jacket) lead-free, cadmium-free, CFC-free, silicone-free Duter-diameter (jacket) 4.6 mm Tolerance outer diameter (sheath) ± 5 % Material wire insulation PVC Material wire insulation 1,25 mm Duter diameter lolerance core insulation 45 ± 5 Shore D Material properties wire insulation good machinability Ingredient freeness wire insulation lead-free, cadmium-free, CFC-free, silicone-free Amount strands (wire) 19 Diameter of single wires 0,15 mm Conductor crosssection (wire) 0,34 mm² Material properties wire insulation lead-free, cadmium-free, CFC-free, silicone-free Amount strands (wire) 19 Oblimater of single wires 0,15 mm Conductor type (wire) Stranded copper wire, bare Conductor type (wire) Stranded copper wire, bare Conductor type (wire) Strand class 5 Nominal voltage AC max. 300 V Current load capacity (standard) to DIN VDE 0298-4 Current load capacity (standard) to DIN VDE 0298-4 Current load capacity (standard) 2 kV @ 60 s		
Attention: Observe the permissible bending radii when laying cables, as the IP protection class can be endangered by excessive bending forces. Installation Cable	•	
Installation Cable Cable identification 613 Cable identification 613 Cable identification 613 Jacket Color black Type of Certificate cURus Amount stranding 1 Stranding 3 wires twisted wire arrangement brown, black, blue Cable weight 34,1 g/m Material jacket PVC Shore hardness jacket 85 ± 5 Shore A Freedom from ingredients (jacket) lead-free, cadmium-free, CFC-free, silicone-free Outer-diameter (jacket) ± 5 % Material wire insulation PVC Amount wires 3 Outer diameter insulation PVC Shore hardness wire insulation ± 5 % Shore hardness wire insulation good machinability Ingredient freeness wire insulation lead-free, cadmium-free, CFC-free, silicone-free Material properties wire insulation lead-free, cadmium-free, CFC-free, silicone-free Material properties wire insulation good machinability Ingredient freeness wire insulation lead-free, cadmium-free, CFC-free, silicone-free Material conductor wire 0,15 mm Conductor type (wire) 5 tranded copper wire, bare Conductor type (wire) Stranded copper wire, bare Conductor type (wire) Stranded copper wire, bare Conductor type (wire) Stranded copper wire, bare Current load capacity (standard) to DIN VDE 0298-4 Current load capacity (standard) to DI	Note on strain relief	
Cable identification 613 Cable Type 1 Jacket Cotor black Type of Certificate cURus Amount stranding 1 Stranding 3 wires twisted wire arrangement brown, black, blue Cable weight 34,1 g/m Material jacket PVC Shore hardness jacket 85 ± 5 Shore A Freedom from ingredients (jacket) lead-free, cadmium-free, CFC-free, silicone-free Outer-diameter (jacket) 4,6 mm Tolerance outer diameter (sheath) ± 5 % Material wire insulation PVC Amount wires 3 Outer diameter insulation 1,25 mm Outer diameter folerance core insulation ± 5 % Shore hardness wire insulation 45 ± 5 Shore D Material properties wire insulation good machinability Ingredient freeness wire insulation pod machinability Ingredient freeness wire insulation lead-free, cadmium-free, CFC-free, silicone-free Amount strands (wire) 19 Diameter of single wires 0,15 mm	Note on bending radius	Attention: Observe the permissible bending radii when laying cables, as the IP protection class can be endangered by excessive bending forces.
Cable Type 1 Jacket Color black Type of Certificate cURus Amount stranding 1 Stranding 3 wires twisted wire arrangement brown, black, blue Cable weigth 34.1 g/m Material jacket PVC Shore hardness jacket 85 ± 5 Shore A Freedom from ingredients (jacket) lead-free, cadmium-free, CFC-free, silicone-free Duter-diameter (jacket) 4,6 mm Tolerance outer diameter (sheath) ± 5 % Material wire insulation PVC Amount wires 3 Duter diameter insulation 1,25 mm Duter diameter lolerance core insulation ± 5 % Shore hardness wire insulation 45 ± 5 Shore D Material properties wire insulation 45 ± 5 Shore D Material properties wire insulation 45 ± 5 Shore D Material properties wire insulation lead-free, cadmium-free, CFC-free, silicone-free Amount strands (wire) 19 Diameter of single wires 0,15 mm Conductor crosssection (wire) Stranded copper wire	Installation Cable	
Dacket Color black CURus	Cable identification	613
Type of Certificate cURus Amount stranding 1 Stranding 3 wires twisted wire arrangement brown, black, blue Cable weigth 34.1 g/m Material jacket PVC Shore hardness jacket 85 ± 5 Shore A Freedom from ingredients (jacket) lead-free, cadmium-free, CFC-free, silicone-free Outer-diameter (jacket) 4,6 mm Tolerance outer diameter (sheath) ± 5 % Material wire insulation PVC Amount wires 3 Outer diameter insulation 1,25 mm Outer diameter tolerance core insulation ± 5 % Shore hardness wire insulation 45 ± 5 Shore D Material properties wire insulation good machinability Ingredient freeness wire insulation lead-free, cadmium-free, CFC-free, silicone-free Amount strands (wire) 19 Diameter of single wires 0,15 mm Conductor rossection (wire) 0,34 mm² Material conductor wire Stranded copper wire, bare Conductor type (wire) Stranded copper wire, bare Nominal vo	Cable Type	1
Amount stranding 1 Stranding 3 wires twisted wire arrangement brown, black, blue Cable weigth 34,1 g/m Material jacket PVC Shore hardness jacket 85 ± 5 shore A Freedom from ingredients (jacket) lead-free, cadmium-free, CFC-free, silicone-free Outer-diameter (jacket) 4,6 mm Tolerance outer diameter (sheath) ± 5 % Material wire insulation PVC Amount wires 3 Outer diameter tolerance core insulation 1,25 mm Outer diameter tolerance core insulation ± 5 % Shore hardness wire insulation 45 ± 5 Shore D Material properties wire insulation good machinability Ingredient freeness wire insulation lead-free, cadmium-free, CFC-free, silicone-free Amount strands (wire) 19 Diameter of single wires 0,15 mm Conductor crosssection (wire) 0,34 mm² Material conductor wire Stranded copper wire, bare Conductor type (wire) Stranded copper wire, bare Conductor pe (wire) Stranded capse) to DIN VDE 0298-4 Current load capacity (standard) to DIN VDE 0298-4 Current load capacity (standard) 2 kV @ 60 s	Jacket Color	black
Stranding 3 wires twisted	Type of Certificate	cURus
brown, black, blue Cable weigth 34,1 g/m Material jacket PVC Shore hardness jacket 85 ± 5 Shore A Freedom from ingredients (jacket) Lead-free, cadmium-free, CFC-free, silicone-free Outer-diameter (jacket) 4,6 mm Tolerance outer diameter (sheath) 5% Material wire insulation PVC Amount wires 3 Outer diameter insulation 1,25 mm Outer diameter tolerance core insulation 55 % Shore hardness wire insulation 45 ± 5 Shore D Material properties wire insulation Journal feeness wire insulation Amount strands (wire) 19 Diameter of single wires 0,15 mm Conductor crosssection (wire) 0,34 mm² Material conductor wire Stranded copper wire, bare Conductor type (wire) Strand class 5 Nominal voltage AC max. 30 V Current load capacity (standard) Curc withstand voltage (wire - wire) 2 kV @ 60 s	Amount stranding	1
Cable weigth $34,1 \mathrm{g/m}$ Material jacket PVC Shore hardness jacket $85 \pm 5 \mathrm{Shore} \mathrm{A}$ Freedom from ingredients (jacket) lead-free, cadmium-free, CFC-free, silicone-free Outer-diameter (jacket) $4,6 \mathrm{mm}$ Tolerance outer diameter (sheath) $\pm 5 \%$ Material wire insulation PVC Amount wires 3 Outer diameter insulation $1,25 \mathrm{mm}$ Outer diameter tolerance core insulation $\pm 5 \%$ Shore hardness wire insulation $45 \pm 5 \mathrm{Shore} \mathrm{D}$ Material properties wire insulation good machinability Ingredient freeness wire insulation lead-free, cadmium-free, CFC-free, silicone-free Amount strands (wire) 19 Diameter of single wires $0,15 \mathrm{mm}$ Conductor crosssection (wire) $0,34 \mathrm{mm}^2$ Material conductor wire Stranded copper wire, bare Conductor type (wire) Strand class $5 \mathrm{Nominal} \mathrm{voltage} \mathrm{AC} \mathrm{max}.$ 300 V Current load capacity (standard) to DIN VDE 0298-4 Current load capacity min. wire $6 \mathrm{A}$ Electrical resistance line constant wire $57 \Omega \mathrm{km} \mathrm{@} \mathrm{O} \mathrm{°C}$ AC withstand voltage (wire - wire) $2 \mathrm{kV} \mathrm{@} \mathrm{@} \mathrm{O} \mathrm{°C}$	Stranding	3 wires twisted
Material jacket PVC Shore hardness jacket 85 ± 5 Shore A Freedom from ingredients (jacket) lead-free, cadmium-free, CFC-free, silicone-free Outer-diameter (jacket) $4,6$ mm Tolerance outer diameter (sheath) ± 5 % Material wire insulation PVC Amount wires 3 Outer diameter insulation $1,25$ mm Outer diameter lolerance core insulation ± 5 % Shore hardness wire insulation 45 ± 5 Shore D Material properties wire insulation good machinability Ingredient freeness wire insulation lead-free, cadmium-free, CFC-free, silicone-free Amount strands (wire) 19 Diameter of single wires $0,15$ mm Conductor crosssection (wire) $0,34$ mm² Material conductor wire Stranded copper wire, bare Conductor type (wire) Strand class 5 Nominal voltage AC max. 300 V Current load capacity (standard) to DIN VDE 0298-4 Current load capacity min. wire 6 A Electrical resistance line constant wire 57 Ω /km @ 20 °C AC withstand voltage (wire - wire) 2 kV @ 60 s	wire arrangement	brown, black, blue
Shore hardness jacket 85 ± 5 Shore A Freedom from ingredients (jacket) lead-free, cadmium-free, CFC-free, silicone-free Outer-diameter (jacket) 4,6 mm Tolerance outer diameter (sheath) ± 5 % Material wire insulation PVC Amount wires 3 Outer diameter insulation 1,25 mm Outer diameter tolerance core insulation ± 5 % Shore hardness wire insulation 45 ± 5 Shore D Material properties wire insulation good machinability Ingredient freeness wire insulation lead-free, cadmium-free, CFC-free, silicone-free Amount strands (wire) 19 Diameter of single wires 0,34 mm² Material conductor wire Stranded copper wire, bare Conductor type (wire) Stranded capper wire, bare Conductor type (wire) Strand class 5 Nominal voltage AC max. 300 V Current load capacity (standard) to DIN VDE 0298-4 Current load capacity min. wire 6 A Electrical resistance line constant wire 57 Ω/km @ 20 °C AC withstand voltage (wire - wire) 2 kV @ 60 s	Cable weigth	34,1 g/m
Freedom from ingredients (jacket) Outer-diameter (jacket) 4,6 mm Tolerance outer diameter (sheath) ± 5 % Material wire insulation PVC Amount wires 3 Outer diameter insulation 1,25 mm Outer diameter tolerance core insulation 45 ± 5 Shore D Shore hardness wire insulation Material properties wire insulation Material properties wire insulation Ingredient freeness wire insulation Diameter of single wires O,15 mm Conductor crosssection (wire) Material conductor wire Stranded copper wire, bare Conductor type (wire) Strand class 5 Nominal voltage AC max. 300 V Current load capacity min. wire 6 A Electrical resistance line constant wire 57 Ω/km @ 20 °C AC withstand voltage (wire - wire) 2 kV @ 60 s	Material jacket	PVC
Outer-diameter (jacket) 4,6 mm Tolerance outer diameter (sheath) ± 5 % Material wire insulation PVC Amount wires 3 Outer diameter insulation 1,25 mm Outer diameter tolerance core insulation ± 5 % Shore hardness wire insulation 45 ± 5 Shore D Material properties wire insulation good machinability Ingredient freeness wire insulation lead-free, cadmium-free, CFC-free, silicone-free Amount strands (wire) 19 Diameter of single wires 0,15 mm Conductor crosssection (wire) 0,34 mm² Material conductor wire Stranded copper wire, bare Conductor type (wire) Strand class 5 Nominal voltage AC max. 300 V Current load capacity (standard) to DIN VDE 0298-4 Current load capacity min. wire 6 A Electrical resistance line constant wire 57 Ω/km @ 20 °C AC withstand voltage (wire - wire) 2 kV @ 60 s	Shore hardness jacket	85 ± 5 Shore A
Outer-diameter (jacket) 4,6 mm Tolerance outer diameter (sheath) ± 5 % Material wire insulation PVC Amount wires 3 Outer diameter insulation 1,25 mm Outer diameter tolerance core insulation ± 5 % Shore hardness wire insulation 45 ± 5 Shore D Material properties wire insulation good machinability Ingredient freeness wire insulation lead-free, cadmium-free, CFC-free, silicone-free Amount strands (wire) 19 Diameter of single wires 0,15 mm Conductor crosssection (wire) 0,34 mm² Material conductor wire Stranded copper wire, bare Conductor type (wire) Strand class 5 Nominal voltage AC max. 300 V Current load capacity (standard) to DIN VDE 0298-4 Current load capacity min. wire 6 A Electrical resistance line constant wire 57 Ω/km @ 20 °C AC withstand voltage (wire - wire) 2 kV @ 60 s	Freedom from ingredients (jacket)	lead-free, cadmium-free, CFC-free, silicone-free
Material wire insulation PVC Amount wires 3 Outer diameter insulation 1,25 mm Outer diameter tolerance core insulation ± 5 % Shore hardness wire insulation 45 ± 5 Shore D Material properties wire insulation good machinability Ingredient freeness wire insulation lead-free, cadmium-free, CFC-free, silicone-free Amount strands (wire) 19 Diameter of single wires 0,15 mm Conductor crosssection (wire) 0,34 mm² Material conductor wire Stranded copper wire, bare Conductor type (wire) Strand class 5 Nominal voltage AC max. 300 V Current load capacity (standard) to DIN VDE 0298-4 Current load capacity min. wire 6 A Electrical resistance line constant wire 57 Ω/km @ 20 °C AC withstand voltage (wire - wire) 2 kV @ 60 s		4,6 mm
Material wire insulation PVC Amount wires 3 Outer diameter insulation 1,25 mm Outer diameter tolerance core insulation ± 5 % Shore hardness wire insulation 45 ± 5 Shore D Material properties wire insulation good machinability Ingredient freeness wire insulation lead-free, cadmium-free, CFC-free, silicone-free Amount strands (wire) 19 Diameter of single wires 0,15 mm Conductor crosssection (wire) 0,34 mm² Material conductor wire Stranded copper wire, bare Conductor type (wire) Strand class 5 Nominal voltage AC max. 300 V Current load capacity (standard) to DIN VDE 0298-4 Current load capacity min. wire 6 A Electrical resistance line constant wire 57 Ω/km @ 20 °C AC withstand voltage (wire - wire) 2 kV @ 60 s	Tolerance outer diameter (sheath)	± 5 %
Outer diameter insulation 1,25 mm Outer diameter tolerance core insulation ± 5 % Shore hardness wire insulation 45 ± 5 Shore D Material properties wire insulation good machinability Ingredient freeness wire insulation lead-free, cadmium-free, CFC-free, silicone-free Amount strands (wire) 19 Diameter of single wires 0,15 mm Conductor crosssection (wire) 0,34 mm² Material conductor wire Stranded copper wire, bare Conductor type (wire) Strand class 5 Nominal voltage AC max. 300 V Current load capacity (standard) to DIN VDE 0298-4 Current load capacity min. wire 6 A Electrical resistance line constant wire 57 Ω/km @ 20 °C AC withstand voltage (wire - wire) 2 kV @ 60 s	· · · ·	PVC
Outer diameter tolerance core insulation ±5 % Shore hardness wire insulation 45 ± 5 Shore D Material properties wire insulation good machinability Ingredient freeness wire insulation lead-free, cadmium-free, CFC-free, silicone-free Amount strands (wire) 19 Diameter of single wires 0,15 mm Conductor crosssection (wire) 0,34 mm² Material conductor wire Stranded copper wire, bare Conductor type (wire) Strand class 5 Nominal voltage AC max. 300 V Current load capacity (standard) to DIN VDE 0298-4 Current load capacity min. wire 6 A Electrical resistance line constant wire 57 Ω/km @ 20 °C AC withstand voltage (wire - wire) 2 kV @ 60 s	Amount wires	3
Shore hardness wire insulation 45 ± 5 Shore D Material properties wire insulation good machinability Ingredient freeness wire insulation lead-free, cadmium-free, CFC-free, silicone-free Amount strands (wire) 19 Diameter of single wires 0,15 mm Conductor crosssection (wire) 0,34 mm² Material conductor wire Stranded copper wire, bare Conductor type (wire) Strand class 5 Nominal voltage AC max. 300 V Current load capacity (standard) to DIN VDE 0298-4 Current load capacity min. wire 6 A Electrical resistance line constant wire 57 Ω/km @ 20 °C AC withstand voltage (wire - wire) 2 kV @ 60 s	Outer diameter insulation	1,25 mm
Material properties wire insulation good machinability Ingredient freeness wire insulation lead-free, cadmium-free, CFC-free, silicone-free Amount strands (wire) 19 Diameter of single wires 0,15 mm Conductor crosssection (wire) 0,34 mm² Material conductor wire Stranded copper wire, bare Conductor type (wire) Strand class 5 Nominal voltage AC max. 300 V Current load capacity (standard) to DIN VDE 0298-4 Current load capacity min. wire 6 A Electrical resistance line constant wire 57 Ω/km @ 20 °C AC withstand voltage (wire - wire) 2 kV @ 60 s	Outer diameter tolerance core insulation	±5%
Material properties wire insulation good machinability Ingredient freeness wire insulation lead-free, cadmium-free, CFC-free, silicone-free Amount strands (wire) 19 Diameter of single wires 0,15 mm Conductor crosssection (wire) 0,34 mm² Material conductor wire Stranded copper wire, bare Conductor type (wire) Strand class 5 Nominal voltage AC max. 300 V Current load capacity (standard) to DIN VDE 0298-4 Current load capacity min. wire 6 A Electrical resistance line constant wire 57 Ω/km @ 20 °C AC withstand voltage (wire - wire) 2 kV @ 60 s	Shore hardness wire insulation	45 ± 5 Shore D
Ingredient freeness wire insulation lead-free, cadmium-free, CFC-free, silicone-free Amount strands (wire) 19 Diameter of single wires 0,15 mm Conductor crosssection (wire) 0,34 mm² Material conductor wire Stranded copper wire, bare Conductor type (wire) Strand class 5 Nominal voltage AC max. 300 V Current load capacity (standard) to DIN VDE 0298-4 Current load capacity min. wire 6 A Electrical resistance line constant wire 57 Ω/km @ 20 °C AC withstand voltage (wire - wire) 2 kV @ 60 s		
Amount strands (wire) 19 Diameter of single wires 0,15 mm Conductor crosssection (wire) 0,34 mm² Material conductor wire Stranded copper wire, bare Conductor type (wire) Strand class 5 Nominal voltage AC max. 300 V Current load capacity (standard) to DIN VDE 0298-4 Current load capacity min. wire 6 A Electrical resistance line constant wire 57 Ω/km @ 20 °C AC withstand voltage (wire - wire) 2 kV @ 60 s		,
Diameter of single wires 0,15 mm Conductor crosssection (wire) 0,34 mm² Material conductor wire Stranded copper wire, bare Conductor type (wire) Strand class 5 Nominal voltage AC max. 300 V Current load capacity (standard) to DIN VDE 0298-4 Current load capacity min. wire 6 A Electrical resistance line constant wire 57 Ω/km @ 20 °C AC withstand voltage (wire - wire) 2 kV @ 60 s		
Conductor crosssection (wire) 0,34 mm² Material conductor wire Stranded copper wire, bare Conductor type (wire) Strand class 5 Nominal voltage AC max. 300 V Current load capacity (standard) to DIN VDE 0298-4 Current load capacity min. wire 6 A Electrical resistance line constant wire 57 Ω/km @ 20 °C AC withstand voltage (wire - wire) 2 kV @ 60 s	<u> </u>	
Material conductor wire Stranded copper wire, bare Conductor type (wire) Strand class 5 Nominal voltage AC max. 300 V Current load capacity (standard) to DIN VDE 0298-4 Current load capacity min. wire 6 A Electrical resistance line constant wire 57 Ω/km @ 20 °C AC withstand voltage (wire - wire) 2 kV @ 60 s		
Conductor type (wire) Strand class 5 Nominal voltage AC max. 300 V Current load capacity (standard) to DIN VDE 0298-4 Current load capacity min. wire 6 A Electrical resistance line constant wire 57 Ω/km @ 20 °C AC withstand voltage (wire - wire) 2 kV @ 60 s		· · · · · · · · · · · · · · · · · · ·
Nominal voltage AC max. 300 V Current load capacity (standard) to DIN VDE 0298-4 Current load capacity min. wire 6 A Electrical resistance line constant wire 57 Ω/km @ 20 °C AC withstand voltage (wire - wire) 2 kV @ 60 s		
Current load capacity (standard) to DIN VDE 0298-4 Current load capacity min. wire 6 A Electrical resistance line constant wire 57 Ω/km @ 20 °C AC withstand voltage (wire - wire) 2 kV @ 60 s	**	
Current load capacity min. wire 6 A Electrical resistance line constant wire 57 Ω/km @ 20 °C AC withstand voltage (wire - wire) 2 kV @ 60 s		
Electrical resistance line constant wire 57 Ω/km @ 20 °C AC withstand voltage (wire - wire) 2 kV @ 60 s		
		-
	<u> </u>	2 NV @ 00 3
	jacket)	



Min. operating temperature (static)	-30 °C
Max. operating temperature (fixed)	80 °C
Operating temperature min. (dynamic)	-5 °C
Operating temperature max. (dynamic)	80 °C
UV resistance	DIN EN ISO 4892-2 A
Flame resistance	IEC 60332-2-2 UL 1581 § 1100 FT2 UL 1581 § 1090
chemical resistance	Good, application-related testing
Gasoline resistance	Good, application-related testing
Oil resistance	Good, application-related testing DIN EN 60811-404
Bending radius (fixed)	5 x Outer diameter
Bending radius (dynamic)	10 x Outer diameter