

M8 male 90° A-cod. / MSUD valve plug BI-11mm

PVC 3x0.34 bk UL/CSA 2m

MSUD

Plastic housings with good resistance against chemicals and oils.

Form BI (11 mm)

Male M8

90°

24 V AC ±20% / DC ±25%

3-pole

Z-Diode + LED

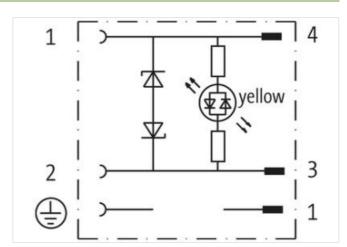
Art-No. 7005 - M8 Lite - (plastic hexagonal screw) on request

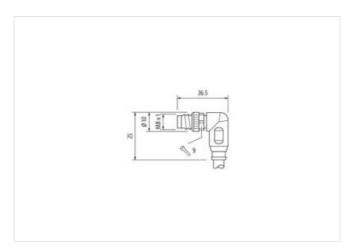
Further cable lengths on request.

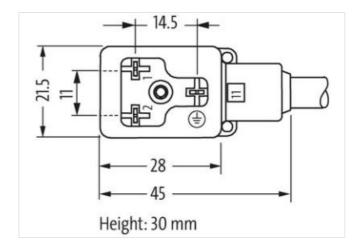
Link to Product

Illustration

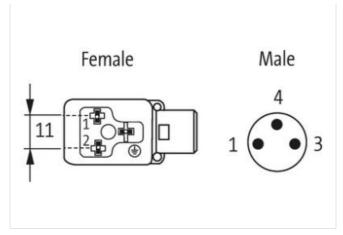












Product may differ from Image



Cable length	2 m
Side 1	
Tightening torque	0,4 Nm
Mounting method	inserted, screwed
Coating contact	silver-plated
Family construction form	MSUD
Thread	M3
suitable for corrugated tube (internal Ø)	6,5 mm
Material contact	Copper alloy
Material	PUR
No. of poles	3
Side 2	
Tightening torque	0,4 Nm
Mounting method	inserted, screwed
Coating contact	gold plated
Family construction form	M8
Thread	M8 x 1
Material contact	Copper alloy
Material	PBT
No. of poles	3
Width across flats	SW9
Commercial data	
ECLASS-6.0	27279218
ECLASS-7.0	27279218
ECLASS-8.0	27279218
ECLASS-9.0	27060311
ECLASS-10.1	27060312
ECLASS-11.1	27060312
ECLASS-12.0	27060312
ETIM-5.0	EC001855
customs tariff number	85444290
GTIN	4048879116299
Packaging unit	1

The information in this Product-PDF has been compiled with the utmost care. Liability for the correctness completeness and topicality of the information is restricted to gross negligence. Version: 2024-05-17



stay connected

	6.11
Operating voltage AC	24 V
Operating voltage AC min.	19,2 V
Operating voltage AC max.	28,8 V
Operating voltage DC	24 V
Operating voltage DC min.	18 V
Operating voltage DC max.	30 V
Cut-off peak voltage max.	55 V
Current operating per contact max.	4 A
Current consumption max.	15 mA
Diagnostics	
Status indication LED	yellow
Device protection Electrical	
Degree of protection (EN IEC 60529)	IP65, IP67
Additional condition protection degree	inserted, screwed
Pollution Degree	3
Rated surge voltage	0,8 kV
Material group (IEC 60664-1)	
Additional suppressor	Diode, Z-Diode
Mechanical data Material data	
Coating locking	Nickeled
Color housing	
	black
Material gasket	PUR
Material housing	Plastic
Locking material	Zinc die-casting
Mechanical data Mounting data	
Mounting method	inserted, screwed
Environmental characteristics Climatic	
Operating temperature min.	-25 °C
Operating temperature max.	85 °C
Additional condition temperature range	depending on cable quality
Important installation notes	
Note on strain relief	Protect the connectors by suitable measures from mechanical loads, e.g. by the usage of cable ties.
Note on bending radius	Attention: Observe the permissible bending radii when laying cables, as the IP protection class can be endangered by excessive bending forces.
Conformity	
•	DINI EN OZOTO O ZZZZZZZZZZZZZZZZZZZZZZZZZZZZZZ
Product standard	DIN EN 610/6-2-114 (M8)
	DIN EN 61076-2-114 (M8)
Installation Cable	
Installation Cable Cable identification	613
Installation Cable Cable identification Cable Type	613
Installation Cable Cable identification Cable Type Jacket Color	613 1 black
Installation Cable Cable identification Cable Type Jacket Color Type of Certificate	613 1 black cURus
Installation Cable Cable identification Cable Type Jacket Color Type of Certificate Amount stranding	613 1 black cURus 1
Installation Cable Cable identification Cable Type Jacket Color Type of Certificate Amount stranding Stranding	613 1 black cURus 1 3 wires twisted
Installation Cable Cable identification Cable Type Jacket Color Type of Certificate Amount stranding Stranding wire arrangement	613 1 black cURus 1 3 wires twisted brown, black, blue
Installation Cable Cable identification Cable Type Jacket Color Type of Certificate Amount stranding Stranding wire arrangement Cable weigth	613 1 black cURus 1 3 wires twisted brown, black, blue 34,1 g/m
Installation Cable Cable identification Cable Type Jacket Color Type of Certificate Amount stranding Stranding wire arrangement Cable weigth Material jacket	613 1 black cURus 1 3 wires twisted brown, black, blue 34,1 g/m PVC
Installation Cable Cable identification Cable Type Jacket Color Type of Certificate Amount stranding Stranding wire arrangement Cable weigth Material jacket Shore hardness jacket	613 1 black cURus 1 3 wires twisted brown, black, blue 34,1 g/m PVC 85 ± 5 Shore A
Installation Cable Cable identification Cable Type Jacket Color Type of Certificate Amount stranding Stranding wire arrangement Cable weigth Material jacket	613 1 black cURus 1 3 wires twisted brown, black, blue 34,1 g/m PVC



stay connected

Material wire insulation	PVC
Amount wires	3
Outer diameter insulation	1,25 mm
Outer diameter tolerance core insulation	±5%
Shore hardness wire insulation	45 ± 5 Shore D
Material properties wire insulation	good machinability
Ingredient freeness wire insulation	lead-free, cadmium-free, CFC-free, silicone-free
Amount strands (wire)	19
Diameter of single wires	0,15 mm
Conductor crosssection (wire)	0,34 mm ²
Material conductor wire	Stranded copper wire, bare
Conductor type (wire)	Strand class 5
Nominal voltage AC max.	300 V
Current load capacity (standard)	to DIN VDE 0298-4
Current load capacity min. wire	6 A
Electrical resistance line constant wire	57 Ω/km @ 20 °C
AC withstand voltage (wire - wire)	2 kV @ 60 s
Power frequency withstand voltage (wire - jacket)	2 kV @ 60 s
Min. operating temperature (static)	-30 °C
Max. operating temperature (fixed)	80 °C
Operating temperature min. (dynamic)	-5 °C
Operating temperature max. (dynamic)	80 °C
UV resistance	DIN EN ISO 4892-2 A
Flame resistance	IEC 60332-2-2 UL 1581 § 1100 FT2 UL 1581 § 1090
chemical resistance	Good, application-related testing
Gasoline resistance	Good, application-related testing
Oil resistance	Good, application-related testing DIN EN 60811-404
Bending radius (fixed)	5 x Outer diameter
Bending radius (dynamic)	10 x Outer diameter