

M12 male 0° / M12 female 0° A-cod. V4A

PUR AWG24+22 shielded vt UL/CSA+drag ch. 0.3m

M12 - M12, 5-pole

Male straight - female straight

A-coded

Stainless steel 1.4404 (V4A)

Art-No. 7005 - M12 Lite - (plastic hexagonal screw) on request

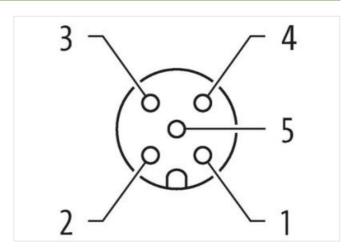
Plastic housings with good resistance against chemicals and oils.

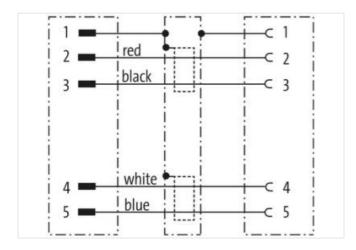
The resistance to aggressive media should be individually tested for your application. Further details on request. Further cable lengths on request.

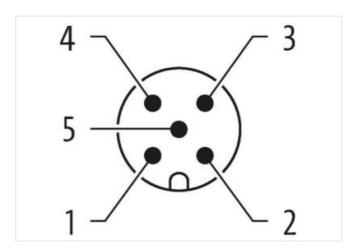
Link to Product

Illustration



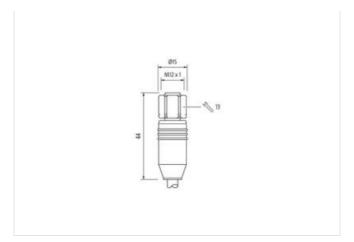


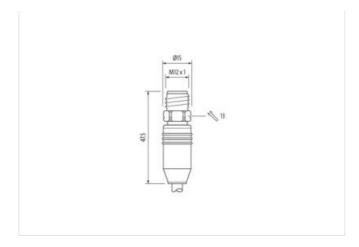






stay connected





Product may differ from Image





Cable length	0,3 m
Side 1	
Tightening torque	0,6 Nm
Mounting method	inserted, screwed
Coating contact	gold plated
Family construction form	M12
Thread	M12 x 1
Coding	A
Material contact	Copper alloy
No. of poles	5
Width across flats	SW13
Degree of protection (EN IEC 60529)	IP65, IP67
Side 2	
Tightening torque	0,6 Nm
Mounting method	inserted, screwed
Coating contact	gold plated
Family construction form	M12
Thread	M12 x 1
Coding	A
Material contact	Copper alloy
No. of poles	5
Commercial data	
ECLASS-6.0	27279218
ECLASS-7.0	27279218
ECLASS-8.0	27279218
ECLASS-9.0	27060311
ECLASS-10.1	27060307
ECLASS-11.1	27060307
ECLASS-12.0	27060307
ETIM-5.0	EC001855
customs tariff number	85444290
GTIN	4048879477734
Packaging unit	1



stay connected

	2014
Operating voltage AC max.	60 V
Operating voltage DC max.	60 V
Operating voltage AC (UL-listed)	30 V
Operating voltage DC (UL-listed)	30 V
Current operating per contact max.	4 A
Diagnostics	
Status indication LED	no
Device protection Electrical	
Additional condition protection degree	inserted, screwed
Pollution Degree	3
Rated surge voltage	1,5 kV
Material group (IEC 60664-1)	
Mechanical data	
Contour for corrugated hose	without
Mechanical data Material data	
Material gasket	FKM
Material housing	PUR
ocking material	Stainless steel 1.4404 (V4A)
Mechanical data Mounting data	
Mounting method	inserted, screwed, Shaking protection
Environmental characteristics Climatic	
·	-25 °C
Operating temperature min.	85 °C
Operating temperature max. Additional condition temperature range	depending on cable quality
	depending on cable quality
Conformity	
Product standard	DIN EN 61076-2-101 (M12)
Installation Cable	
Cable identification	803
Jacket Color	
Jacket Goldi	violet
Type of Certificate	violet cURus
Type of Certificate	cURus
Type of Certificate Amount stranding	cURus 1
Type of Certificate Amount stranding Stranding	cURus 1 2 wires twisted
Type of Certificate Amount stranding Stranding Amount stranding (type 2)	cURus 1 2 wires twisted 1
Type of Certificate Amount stranding Stranding Amount stranding (type 2) Stranding (type 2) Cable shielding (type)	cURus 1 2 wires twisted 1 2 Stranded joints twisted
Type of Certificate Amount stranding Stranding Amount stranding (type 2) Stranding (type 2)	cURus 1 2 wires twisted 1 2 Stranded joints twisted copper braid, tinned
Type of Certificate Amount stranding Stranding Amount stranding (type 2) Stranding (type 2) Cable shielding (type) Cable shielding (coverage)	cURus 1 2 wires twisted 1 2 Stranded joints twisted copper braid, tinned 65 %
Type of Certificate Amount stranding Stranding Amount stranding (type 2) Stranding (type 2) Cable shielding (type) Cable shielding (coverage) Banding Drain wire (cross-section) wire arrangement	cURus 1 2 wires twisted 1 2 Stranded joints twisted copper braid, tinned 65 % Foil
Type of Certificate Amount stranding Stranding Amount stranding (type 2) Stranding (type 2) Cable shielding (type) Cable shielding (coverage) Banding Drain wire (cross-section) wire arrangement	cURus 1 2 wires twisted 1 2 Stranded joints twisted copper braid, tinned 65 % Foil 22 AWG
Type of Certificate Amount stranding Stranding Amount stranding (type 2) Stranding (type 2) Cable shielding (type) Cable shielding (coverage) Banding Orain wire (cross-section)	cURus 1 2 wires twisted 1 2 Stranded joints twisted copper braid, tinned 65 % Foil 22 AWG (white, blue), (black, red)
Type of Certificate Amount stranding Stranding Amount stranding (type 2) Stranding (type 2) Cable shielding (type) Cable shielding (coverage) Banding Drain wire (cross-section) wire arrangement No. of bending cycles (C-track)	cURus 1 2 wires twisted 1 2 Stranded joints twisted copper braid, tinned 65 % Foil 22 AWG (white, blue), (black, red) 1 Mio. 63,12 g/m PUR
Type of Certificate Amount stranding Stranding Amount stranding (type 2) Stranding (type 2) Cable shielding (type) Cable shielding (coverage) Banding Drain wire (cross-section) wire arrangement No. of bending cycles (C-track) Cable weigth	cURus 1 2 wires twisted 1 2 Stranded joints twisted copper braid, tinned 65 % Foil 22 AWG (white, blue), (black, red) 1 Mio. 63,12 g/m
Fype of Certificate Amount stranding Stranding Amount stranding (type 2) Stranding (type 2) Cable shielding (type) Cable shielding (coverage) Banding Drain wire (cross-section) wire arrangement No. of bending cycles (C-track) Cable weigth Material jacket Shore hardness jacket Freedom from ingredients (jacket)	cURus 1 2 wires twisted 1 2 Stranded joints twisted copper braid, tinned 65 % Foil 22 AWG (white, blue), (black, red) 1 Mio. 63,12 g/m PUR
Type of Certificate Amount stranding Stranding Amount stranding (type 2) Stranding (type 2) Cable shielding (type) Cable shielding (coverage) Banding Drain wire (cross-section) wire arrangement No. of bending cycles (C-track) Cable weigth Material jacket Shore hardness jacket	cURus 1 2 wires twisted 1 2 Stranded joints twisted copper braid, tinned 65 % Foil 22 AWG (white, blue), (black, red) 1 Mio. 63,12 g/m PUR 90 ± 5 Shore A
Fype of Certificate Amount stranding Stranding Amount stranding (type 2) Stranding (type 2) Cable shielding (type) Cable shielding (coverage) Banding Drain wire (cross-section) wire arrangement No. of bending cycles (C-track) Cable weigth Material jacket Shore hardness jacket Freedom from ingredients (jacket)	cURus 1 2 wires twisted 1 2 Stranded joints twisted copper braid, tinned 65 % Foil 22 AWG (white, blue), (black, red) 1 Mio. 63,12 g/m PUR 90 ± 5 Shore A lead-free, cadmium-free, CFC-free, halogen-free, silicone-free
Type of Certificate Amount stranding Stranding Amount stranding (type 2) Stranding (type 2) Cable shielding (type) Cable shielding (coverage) Banding Drain wire (cross-section) wire arrangement No. of bending cycles (C-track) Cable weigth Material jacket Shore hardness jacket Freedom from ingredients (jacket) Duter-diameter (jacket)	cURus 1 2 wires twisted 1 2 Stranded joints twisted copper braid, tinned 65 % Foil 22 AWG (white, blue), (black, red) 1 Mio. 63,12 g/m PUR 90 ± 5 Shore A lead-free, cadmium-free, CFC-free, halogen-free, silicone-free 6,9 mm
Fype of Certificate Amount stranding Stranding Amount stranding (type 2) Stranding (type 2) Cable shielding (type) Cable shielding (coverage) Banding Drain wire (cross-section) wire arrangement No. of bending cycles (C-track) Cable weigth Material jacket Shore hardness jacket Freedom from ingredients (jacket) Duter-diameter (jacket) Folerance outer diameter (sheath)	cURus 1 2 wires twisted 1 2 Stranded joints twisted copper braid, tinned 65 % Foil 22 AWG (white, blue), (black, red) 1 Mio. 63,12 g/m PUR 90 ± 5 Shore A lead-free, cadmium-free, CFC-free, halogen-free, silicone-free 6,9 mm ± 5 %



Shore hardness wire insulation	64 ± 5 Shore D
Ingredient freeness wire insulation	lead-free, CFC-free, halogen-free
Amount strands (wire)	19
Diameter of single wires	24 AWG
Conductor crosssection (wire)	24 AWG
Drain wire (cross-section)	22 AWG
Material conductor wire	copper stranded wire, tinned
Electrical function wire	Data
Material wire insulation (Data)	PE
Outer diameter wire insulation (Data)	1,5 mm
Tolerance outer diameter wire insulation (data)	± 53 %
Ingredient freeness wire insulation (Data)	lead-free, CFC-free, halogen-free
Amount wires (Data)	2
Amount strands wire (Data)	19
Diameter of single wires (Data)	22 AWG
Conductor crosssection wire (Data)	22 AWG
Material conductor wire (Data)	copper stranded wire, tinned
Electrical function wire (data)	Power
Traversing distance (C-track)	5 m
Current load capacity (standard)	to DIN VDE 0298-4
Current load capacity min. wire	4,5 A
Current load capacity min. Wire (Data)	6 A
Electrical function wire	Data
Electrical function wire (data)	Power
Characteristic impedance	120 Ω ± 10 % @ 1 MHz
Electrical resistance line constant wire	78 Ω/km
Electrical resistance coating wire (Data)	54 Ω/km
Nominal voltage power AC max.	300 V
Electric capacitance (power)	40000 pF/km
AC withstand voltage power (wire - shield)	2 kV @ 60 s
AC withstand voltage power (wire - wire)	2 kV @ 60 s
Min. operating temperature (static)	-40 °C
Max. operating temperature (fixed)	80 °C
Operating temperature min. (dynamic)	-30 °C
Operating temperature max. (dynamic)	70 °C
Flame resistance	UL 1581 § 1100 FT2 IEC 60332-2-2 UL 1581 § 1090
chemical resistance	Good, application-related testing
Gasoline resistance	Good, application-related testing
Oil resistance	DIN EN 60811-404 Good, application-related testing
Bending radius (installation)	x Outer diameter
Bending radius (fixed)	6 x Outer diameter
Bending radius (dynamic)	10 x Outer diameter
No. of torsion cycles	2 Mio.
Torsion speed	35 cycles/min

± 30 °/m

Torsion stress