


EXACT12, 8XM12, 4 POLE MOULDED CABLE

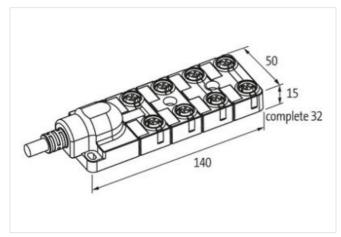
10.0m PUR/PVC 8x0,34+3X0.75

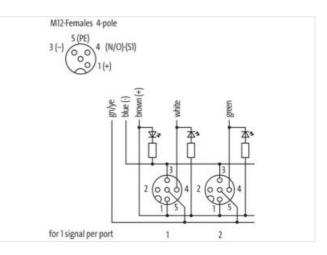
4-pole
PUR/PVC
for NPN signals 24 V DC
10.0 m
Further cable lengths on request.
Plastic housings with good resistance against chemicals and oils.
The resistance to aggressive media should be individually tested for your application. Further details on request.

Link to Product









Product may differ from Image



ECLASS-6.0	27143423	
ECLASS-6.1	27279219	
ECLASS-7.0	27279219	

The information in this Product-PDF has been compiled with the utmost care. Liability for the correctness completeness and topicality of the information is restricted to gross negligence. Version: 2024-04-28

Murrelektronik bv | Noorderlaan 147-b9 | B-2030 Antwerpen | Fon +32 (0)380 868 81 | Fax | shop@murrelektronik.be | shop.murrelektronik.be



ECLASS-8.0	27279219
ECLASS-9.0	27440108
ECLASS-10.1	27440108
ECLASS-11.1	27440108
ECLASS-12.0	27440108
ETIM-5.0	EC002585
customs tariff number	85444290
GTIN	4048879054225
Packaging unit	1
Electrical data Supply	
Operating voltage DC	24 V
Current operating per contact max.	4 A
Device protection Electrical	
Degree of protection (EN IEC 60529)	IP65, IP67
Device protection Media	
Flame resistance	flame retardant
	indire relation in
Mechanical data Material data	
Material housing	Plastic
Environmental characteristics Climatic	
Operating temperature min.	-20 °C
Operating temperature max.	70 °C
Additional condition temperature range	depending on cable quality
Installation Cable	
Cable identification	362
Cable Type	2
Jacket Color	gray
Type of Certificate	cURus
STOOW style jacket	Hybrid, Signal, Power
Amount stranding	1
Amount stranding Stranding	1 2 wires with Filler twisted
¥	
Stranding	2 wires with Filler twisted
Stranding Amount stranding (type 2)	2 wires with Filler twisted 1
Stranding Amount stranding (type 2) Stranding (type 2)	2 wires with Filler twisted 1 9 wires around Stranding combination twisted
Stranding Amount stranding (type 2) Stranding (type 2) Filler	2 wires with Filler twisted 1 9 wires around Stranding combination twisted yes
Stranding Amount stranding (type 2) Stranding (type 2) Filler wire arrangement	2 wires with Filler twisted 1 9 wires around Stranding combination twisted yes white, violet, (green, yellow, gray, pink, red, black, brown, blue, green-yellow)
Stranding Amount stranding (type 2) Stranding (type 2) Filler wire arrangement No. of bending cycles (C-track)	2 wires with Filler twisted 1 9 wires around Stranding combination twisted yes white, violet, (green, yellow, gray, pink, red, black, brown, blue, green-yellow) 2 Mio. @ 25 °C
Stranding Amount stranding (type 2) Stranding (type 2) Filler wire arrangement No. of bending cycles (C-track) Cable weigth Material jacket	2 wires with Filler twisted 1 9 wires around Stranding combination twisted yes white, violet, (green, yellow, gray, pink, red, black, brown, blue, green-yellow) 2 Mio. @ 25 °C 115,5 g/m PUR
Stranding Amount stranding (type 2) Stranding (type 2) Filler wire arrangement No. of bending cycles (C-track) Cable weigth Material jacket Shore hardness jacket	2 wires with Filler twisted 1 9 wires around Stranding combination twisted yes white, violet, (green, yellow, gray, pink, red, black, brown, blue, green-yellow) 2 Mio. @ 25 °C 115,5 g/m PUR 87 ± 5 Shore A
Stranding Amount stranding (type 2) Stranding (type 2) Filler wire arrangement No. of bending cycles (C-track) Cable weigth Material jacket Shore hardness jacket Freedom from ingredients (jacket)	2 wires with Filler twisted 1 9 wires around Stranding combination twisted yes white, violet, (green, yellow, gray, pink, red, black, brown, blue, green-yellow) 2 Mio. @ 25 °C 115,5 g/m PUR 87 ± 5 Shore A lead-free, cadmium-free, CFC-free, silicone-free
Stranding Amount stranding (type 2) Stranding (type 2) Filler wire arrangement No. of bending cycles (C-track) Cable weigth Material jacket Shore hardness jacket Freedom from ingredients (jacket) Outer-diameter (jacket)	2 wires with Filler twisted 1 9 wires around Stranding combination twisted yes white, violet, (green, yellow, gray, pink, red, black, brown, blue, green-yellow) 2 Mio. @ 25 °C 115,5 g/m PUR 87 ± 5 Shore A lead-free, cadmium-free, CFC-free, silicone-free 8,1 mm
Stranding Amount stranding (type 2) Stranding (type 2) Filler wire arrangement No. of bending cycles (C-track) Cable weigth Material jacket Shore hardness jacket Freedom from ingredients (jacket) Outer-diameter (jacket) Tolerance outer diameter (sheath)	2 wires with Filler twisted 1 9 wires around Stranding combination twisted yes white, violet, (green, yellow, gray, pink, red, black, brown, blue, green-yellow) 2 Mio. @ 25 °C 115,5 g/m PUR 87 ± 5 Shore A lead-free, cadmium-free, CFC-free, silicone-free 8,1 mm ± 5 %
Stranding Amount stranding (type 2) Stranding (type 2) Filler wire arrangement No. of bending cycles (C-track) Cable weigth Material jacket Shore hardness jacket Freedom from ingredients (jacket) Outer-diameter (jacket) Tolerance outer diameter (sheath) Material inner jacket	2 wires with Filler twisted 1 9 wires around Stranding combination twisted yes white, violet, (green, yellow, gray, pink, red, black, brown, blue, green-yellow) 2 Mio. @ 25 °C 115,5 g/m PUR 87 ± 5 Shore A lead-free, cadmium-free, CFC-free, silicone-free 8,1 mm ± 5 % PVC
Stranding Amount stranding (type 2) Stranding (type 2) Filler wire arrangement No. of bending cycles (C-track) Cable weigth Material jacket Shore hardness jacket Freedom from ingredients (jacket) Outer-diameter (jacket) Tolerance outer diameter (sheath)	2 wires with Filler twisted 1 9 wires around Stranding combination twisted yes white, violet, (green, yellow, gray, pink, red, black, brown, blue, green-yellow) 2 Mio. @ 25 °C 115,5 g/m PUR 87 ± 5 Shore A lead-free, cadmium-free, CFC-free, silicone-free 8,1 mm ± 5 %
Stranding Amount stranding (type 2) Stranding (type 2) Filler wire arrangement No. of bending cycles (C-track) Cable weigth Material jacket Shore hardness jacket Freedom from ingredients (jacket) Outer-diameter (jacket) Tolerance outer diameter (sheath) Material inner jacket Color (inner jacket)	2 wires with Filler twisted 1 9 wires around Stranding combination twisted yes white, violet, (green, yellow, gray, pink, red, black, brown, blue, green-yellow) 2 Mio. @ 25 °C 115,5 g/m PUR 87 ± 5 Shore A lead-free, cadmium-free, CFC-free, silicone-free 8,1 mm ± 5 % PVC gray
Stranding Amount stranding (type 2) Stranding (type 2) Filler wire arrangement No. of bending cycles (C-track) Cable weigth Material jacket Shore hardness jacket Freedom from ingredients (jacket) Outer-diameter (jacket) Tolerance outer diameter (sheath) Material inner jacket Color (inner jacket) Material wire insulation	2 wires with Filler twisted 1 9 wires around Stranding combination twisted yes white, violet, (green, yellow, gray, pink, red, black, brown, blue, green-yellow) 2 Mio. @ 25 °C 115,5 g/m PUR 87 ± 5 Shore A lead-free, cadmium-free, CFC-free, silicone-free 8,1 mm ± 5 % PVC gray PVC 8
Stranding Amount stranding (type 2) Stranding (type 2) Filler wire arrangement No. of bending cycles (C-track) Cable weigth Material jacket Shore hardness jacket Freedom from ingredients (jacket) Outer-diameter (jacket) Tolerance outer diameter (sheath) Material inner jacket Color (inner jacket) Material wire insulation Amount wires	2 wires with Filler twisted 1 9 wires around Stranding combination twisted yes white, violet, (green, yellow, gray, pink, red, black, brown, blue, green-yellow) 2 Mio. @ 25 °C 115,5 g/m PUR 87 ± 5 Shore A lead-free, cadmium-free, CFC-free, silicone-free 8,1 mm ± 5 % PVC gray PVC
Stranding Amount stranding (type 2) Stranding (type 2) Filler wire arrangement No. of bending cycles (C-track) Cable weigth Material jacket Shore hardness jacket Freedom from ingredients (jacket) Outer-diameter (jacket) Tolerance outer diameter (sheath) Material inner jacket Color (inner jacket) Material wire insulation Amount wires Outer diameter insulation	2 wires with Filler twisted 1 9 wires around Stranding combination twisted yes white, violet, (green, yellow, gray, pink, red, black, brown, blue, green-yellow) 2 Mio. @ 25 °C 115,5 g/m PUR 87 ± 5 Shore A lead-free, cadmium-free, CFC-free, silicone-free 8,1 mm ± 5 % PVC gray PVC 8 1.3 mm ± 5 %
Stranding Amount stranding (type 2) Stranding (type 2) Filler wire arrangement No. of bending cycles (C-track) Cable weigth Material jacket Shore hardness jacket Freedom from ingredients (jacket) Outer-diameter (jacket) Tolerance outer diameter (sheath) Material inner jacket Color (inner jacket) Material wire insulation Amount wires Outer diameter tolerance core insulation	2 wires with Filler twisted 1 9 wires around Stranding combination twisted yes white, violet, (green, yellow, gray, pink, red, black, brown, blue, green-yellow) 2 Mio. @ 25 °C 115,5 g/m PUR 87 ± 5 Shore A lead-free, cadmium-free, CFC-free, silicone-free 8,1 mm ± 5 % PVC gray PVC 8 1,3 mm
Stranding Amount stranding (type 2) Stranding (type 2) Filler wire arrangement No. of bending cycles (C-track) Cable weigth Material jacket Shore hardness jacket Freedom from ingredients (jacket) Outer-diameter (jacket) Tolerance outer diameter (sheath) Material inner jacket Color (inner jacket) Material wire insulation Amount wires Outer diameter tolerance core insulation Shore hardness wire insulation	2 wires with Filler twisted 1 9 wires around Stranding combination twisted yes white, violet, (green, yellow, gray, pink, red, black, brown, blue, green-yellow) 2 Mio. @ 25 °C 115,5 g/m PUR 87 ± 5 Shore A lead-free, cadmium-free, CFC-free, silicone-free 8,1 mm ± 5 % PVC gray PVC 8 1,3 mm ± 5 % 43 ± 5 Shore D
Stranding Amount stranding (type 2) Stranding (type 2) Filler wire arrangement No. of bending cycles (C-track) Cable weigth Material jacket Shore hardness jacket Freedom from ingredients (jacket) Outer-diameter (jacket) Tolerance outer diameter (sheath) Material inner jacket Color (inner jacket) Material wire insulation Amount wires Outer diameter tolerance core insulation Shore hardness wire insulation Material properties wire insulation	2 wires with Filler twisted 1 9 wires around Stranding combination twisted yes white, violet, (green, yellow, gray, pink, red, black, brown, blue, green-yellow) 2 Mio. @ 25 °C 115,5 g/m PUR 87 ± 5 Shore A lead-free, cadmium-free, CFC-free, silicone-free 8,1 mm ± 5 % PVC gray PVC 8 1,3 mm ± 5 % 43 ± 5 Shore D good machinability

The information in this Product-PDF has been compiled with the utmost care. Liability for the correctness completeness and topicality of the information is restricted to gross negligence. Version: 2024-04-28

Murrelektronik bv | Noorderlaan 147-b9 | B-2030 Antwerpen | Fon +32 (0)380 868 81 | Fax | shop@murrelektronik.be | shop.murrelektronik.be



Diameter of single wires	0,15 mm
Conductor crosssection (wire)	0,34 mm ²
Material conductor wire	Stranded copper wire, bare
Conductor type (wire)	Strand class 5
Material wire insulation (Power)	PVC
Outer diameter wire insulation (Power)	1,8 mm
Tolerance outer diameter wire insulation (Power)	±5 %
Shore hardness wire insulation (Power)	43±5 Shore D
Material properties wire insulation (Power)	good machinability
Ingredient freeness wire insulation (Power)	lead-free, cadmium-free, CFC-free, silicone-free
Amount wires (Power)	3
Amount strands wire (Power)	24
Diameter of single wires (Power)	0,2 mm
Wire conductor cross section (Power)	0,75 mm ²
Material conductor wire (Power)	Stranded copper wire, bare
Conductor type wire (Power)	Strand class 5
Traversing distance (C-track)	5 m @ 25 °C
Current load capacity (standard)	to DIN VDE 0298-4
Current load capacity min. wire	4A
Electrical resistance line constant wire	57 Ω/km @ 20 °C
Electrical resistance coating wire (Power)	26 Ω/km @20 °C
Loop resistance	7.8 A
Max. rated voltage power (conductor - ground)	300 V
Max. rated voltage power (conductor - conductor)	300 V
Power frequency withstand voltage power (wire - jacket)	2 kV @ 60 s
AC withstand voltage power (wire - wire)	2 kV @ 60 s
Min. operating temperature (static)	-30 °C
Max. operating temperature (fixed)	0° 08
Operating temperature min. (dynamic)	-5 °C
Operating temperature max. (dynamic)	70 °C
Flame resistance	UL 1581 § 1090 IEC 60332-2-2 UL 1581 § 1100 FT2
chemical resistance	Good, application-related testing
Gasoline resistance	Good, application-related testing
Oil resistance	Good, application-related testing DIN EN 60811-404
Bending radius (fixed)	5 x Outer diameter
Bending radius (dynamic)	10 x Outer diameter
Connection type 2	
Family construction form	free cable end
No. of poles	11
Family construction form	M12
Gender	female
Color contact carrier	black
Coding	A
No. of poles	4
PIN 1	+
PIN 2	n.c.
PIN 3	-
PIN 4	NO S 1
PIN 5	PE

The information in this Product-PDF has been compiled with the utmost care. Liability for the correctness completeness and topicality of the information is restricted to gross negligence. Version: 2024-04-28

Murrelektronik bv | Noorderlaan 147-b9 | B-2030 Antwerpen | Fon +32 (0)380 868 81 | Fax | shop@murrelektronik.be | shop.murrelektronik.be